

Agency	San Diego PD
Location	Citywide

Trust

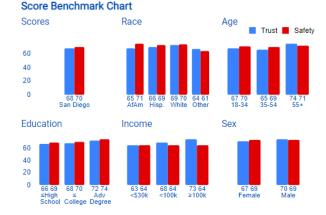
Report Range

July 2023

# Summary

Citywide Trust (68) was stable without change compared to June. Among the 9 Divisions the most significant change in Trust scores was a 4-point increase in Northwestern (78). Citywide Safety (70) was also stable without change compared to June with a 5-point increase in Northwestern (81).

Citywide, the top concern was Homelessness (23%) followed by Streets & Traffic (21%) and Theft, Burglaries & Break-Ins (18%).



### San Diego Year On Year

July

Previous

60



Safety



# **Trust Heatmap**

Jan

Mar

73

76 60

May



# **Safety Heatmap**



70

74

#### Citywide Concern Benchmark

63



#### About this document

63

What are my Trust and Safety scores? We gather data from several hundred city residents each month and produce scores, on a scale of 0 to 100, that measure how people across the city feel.

67

How are concerns measured? Residents are asked the following question: "What is the number one issue or problem on your block or in your neighborhood that you would like the police to deal with?" We process hundreds of replies each month and categorize them

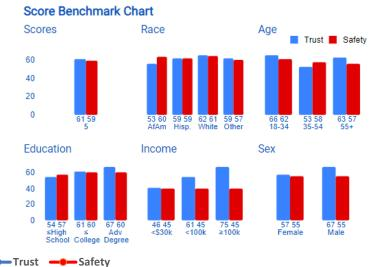
to give you a sense of what people are talking about.

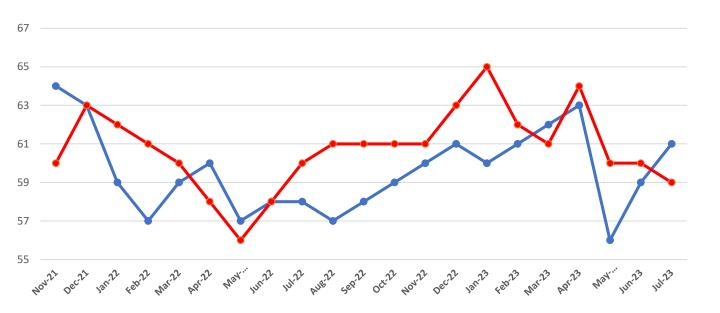


Agency	San Diego PD	Report	July
Location	Central	Range	2023

Trust for the Central Division was up by 2 points compared to the previous month (61). Safety for the Division was down by 1 point compared to the previous month (59).

Homelessness remained the main concern for the Division (40%), followed by Drugs (12%).









#### About this document

What are my Trust and Safety scores?

We gather data from several hundred city residents each month and produce scores, on a scale of 0 to 100, that measure how people across the city feel.

How are concerns measured?

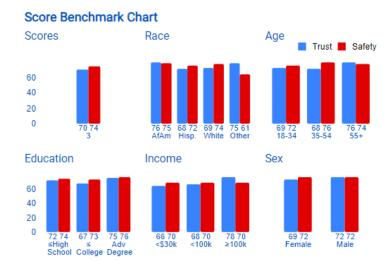




Agency	San Diego PD	Report	July
Location	Eastern	Range	2023

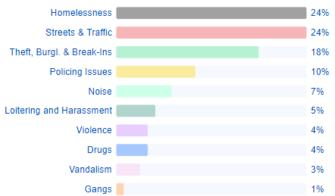
Trust for the Eastern Division was up by 1 point compared to the previous month (70). Safety for the Division was up by 1 point compared to the previous month (74).

Homelessness and Streets & Traffic and were the main concerns for the Division (24% for both), followed by Theft, Burglary and Break-Ins (18%).









#### About this document

What are my Trust and Safety scores?

We gather data from several hundred city residents each month and produce scores, on a scale of 0 to 100, that measure how people across the city feel.

How are concerns measured?

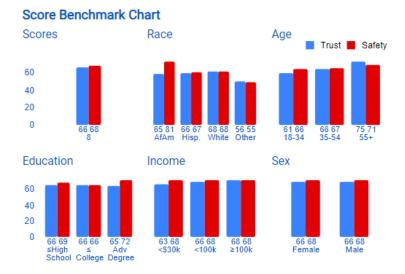


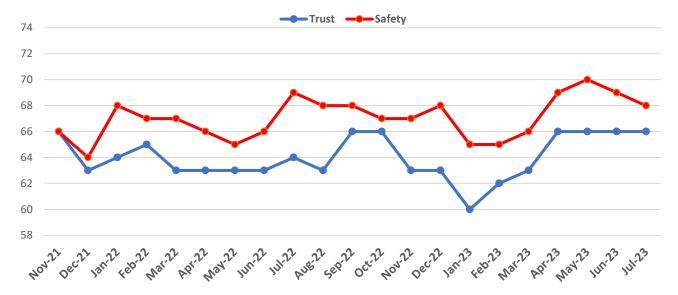


Agency	San Diego PD	Report	July
Location	Mid-City	Range	2023

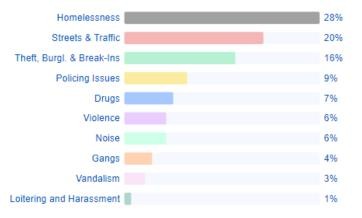
Trust for the Mid-City Division was stable without change compared to the previous month (66). Safety for the Division was down by 1 point compared to the previous month (68).

Homelessness was the main concern for the Division (28%) followed by Streets & Traffic (20%) and Theft, Burglary and Break-Ins (16%).









#### About this document

What are my Trust and Safety scores?

We gather data from several hundred city residents each month and produce scores, on a scale of 0 to 100, that measure how people across the city feel.

How are concerns measured?

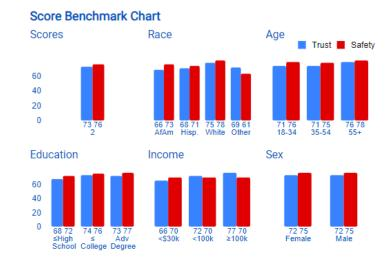




Agency	San Diego PD	Report	July
Location	Northeastern	Range	2023

Trust for the Northeastern Division was stable without change compared to the previous month (73). Safety for the Division was up by 2 points compared to the previous month (76).

Theft, Burglary and Break-Ins was the main concern for the Division (25%), followed by Streets & Traffic (24%) and Homelessness (15%).









#### About this document

What are my Trust and Safety scores?

We gather data from several hundred city residents each month and produce scores, on a scale of 0 to 100, that measure how people across the city feel.

How are concerns measured?

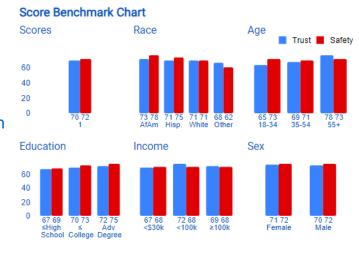




Agency	San Diego PD	Report	July
Location	Northern	Range	2023

Trust for Northern Division was down by 2 points compared to the previous month (70). Safety for Northern Division was down by 3 points compared to the previous month (72).

Homelessness was the main concern for the Division (28%), followed by Streets & Traffic (22%) and Theft, Burglary and Break-Ins (20%).









### About this document

What are my Trust and Safety scores?

We gather data from several hundred city residents each month and produce scores, on a scale of 0 to 100, that measure how people across the city feel.

How are concerns measured?

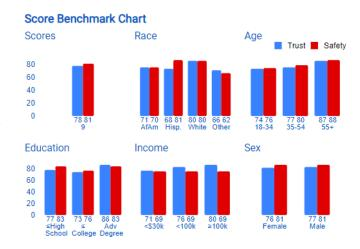


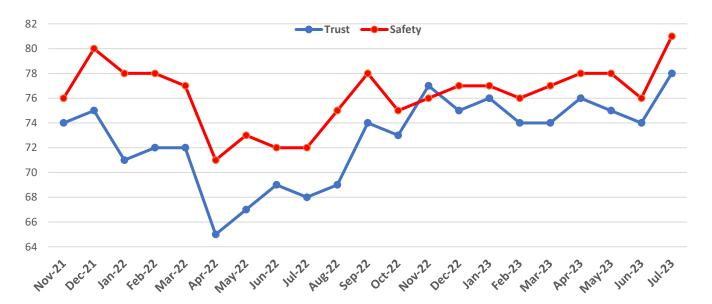


Agency	San Diego PD	Report	July
Location	Northwestern	Range	2023

Trust for the Northwestern Division was up by 4 points compared to the previous month (78). Safety for the Division was up by 5 points compared to the previous month (81).

Theft, Burglary and Break-Ins was the main concern for the Division (29%), followed by Streets & Traffic (25%) and Policing Issues (12%).





### **NORTHWESTERN Concern Benchmark**



### About this document

What are my Trust and Safety scores?

We gather data from several hundred city residents each month and produce scores, on a scale of 0 to 100, that measure how people across the city feel.

How are concerns measured?

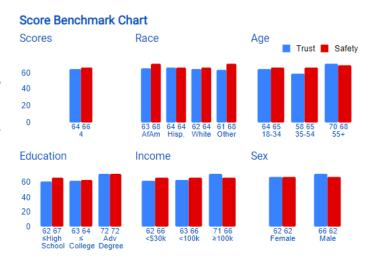




Agency	San Diego PD	Report	July
Location	Southeastern	Range	2023

Trust for the Southeastern Division was up by 2 points compared to the previous month (64). Safety for the Division was up by 2 points compared to the previous month (66).

Homelessness was the main concern for the Division (22%), followed by Streets & Traffic (19%) and Theft, Burglaries and Break-Ins and Violence (13% for both).





#### SOUTHEASTERN Concern Benchmark



#### About this document

What are my Trust and Safety scores?

We gather data from several hundred city residents each month and produce scores, on a scale of 0 to 100, that measure how people across the city feel.

How are concerns measured?





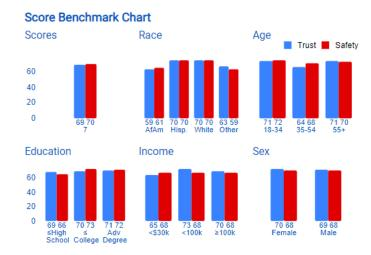
Agency	San Diego PD	Rep
Location	Southern	Ran

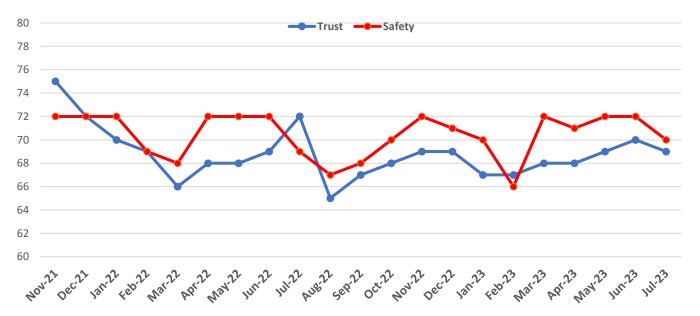
Report Range July **2023** 

# **Summary**

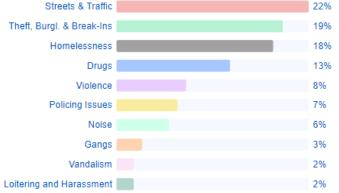
Trust for the Southern Division was down by 1 point compared to the previous month (69). Safety for the Division was down by 2 points compared to last month (70).

Streets & Traffic was the main concern for the Division (22%) followed by Theft, Burglary and Break-Ins (19%) and Homelessness (18%).









#### About this document

What are my Trust and Safety scores?

We gather data from several hundred city residents each month and produce scores, on a scale of 0 to 100, that measure how people across the city feel.

How are concerns measured?





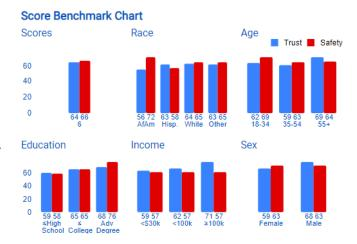
Agency San Diego PD Rocation Western R

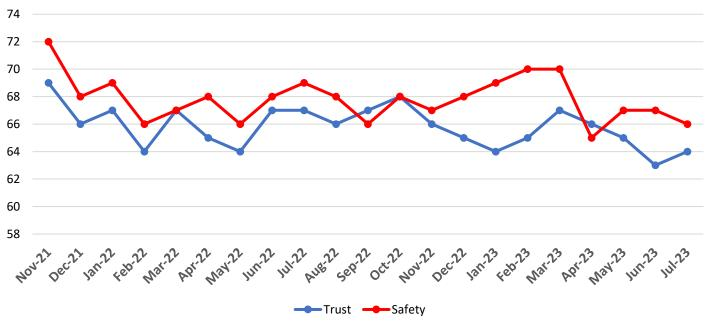
Report Range **July 2023** 

# **Summary**

Trust for the Western Division was up by 1 point compared to the previous month (64). Safety for the Division was down by 1 point compared to the previous month (66).

Homelessness remained the main concern for the Division (41%) followed by Streets & Traffic (15%) and Theft, Burglary and Break-Ins (11%).







WESTERN Concern Benchmark

Gangs

Vandalism

#### About this document

What are my Trust and Safety scores?

We gather data from several hundred city residents each month and produce scores, on a scale of 0 to 100, that measure how people across the city feel.

How are concerns measured?

Residents are asked the following question: "What is the number one issue or problem on your block or in your neighborhood that you would like the police to deal with?" We process hundreds of replies each month and categorize them to give you a sense of what people are talking about.



Loitering and Harassment