

DSD ONLINE PERMITS

Apply for an Individual Historical Resource Nomination





Overview

The Development Services Department's (DSD) online permitting system is a full cloud-based application that allows customers to apply for permits online and upload plans and documents for review 24/7.

Before you begin, please review the information about the permit submittal requirements at <u>sandiego.gov/dsd</u>.

When new permit applications are received, DSD will review the required documents for completeness, if documents are incomplete staff will request a resubmittal. Applicants must address the requirements prior to resubmitting documents. Fees will be assessed, and an invoice will be issued to the applicant.

- For help with user accounts or uploading documents, please call us at 619-446-5000.
- For permit status or questions about your nomination application, login to your <u>online permitting</u> <u>account</u>.
- For all other inquiries about your nomination application, please contact us via email at <u>HistoricalResources@sandiego.gov</u>

TABLE OF CONTENTS

- How to submit an application
- I received a "Recheck Required" email. How do I upload the requested documents?
- I received a "Payment Required" email. How do I pay?
- I received a "Hearing Scheduled" email. How do I find out my hearing date?
- I received a "Nomination Process Complete" email. How do I view my assessment letter?

Appendix A – Workflow/record Status Mapping and Definitions Appendix B – Requirements to Upload Documents



HOW TO SUBMIT AN APPLICATION **Screen Reference** Step Action Log into your online • Home Development Permits Code Enforcement Short Term Renta permitting account. Please Login • Enter your username and Login Many online services offered by the Agency require login for security reasons. If you are an existing user, please enter your user name and password in the box on the right. User Name or E-mail password.* New Users 1 If you are a new user you may register for a free Citizen Access account. It only takes a few simple steps and you'll have the added benefits of seeing a complete history of applications, access to invoices and receipts, checking on the status of pending activities, and more. * If you are a new user, see the tutorial on how to register for Remember me on this computer I've forgotten my password New Users: Register for an Acco an account. Select "Development Permits" **Development Permits** Code Enforcement Short Term Rental Home 2 ^Q Search for a Permit Application + Apply for a Permit Select "Apply for a Permit" • Home **Development Permits** Code Enforcement Short Term Rental 3 Q Search for a Permit Application Apply for a Permit + Read and acknowledge the ٠ General Disclaimer disclaimer This website is intended for convenience and informational purposes only. While we strive to ensure the accuracy, timeliness, and function of this website, the Click "Continue Application" • City of San Diego makes no representations or warranties regarding its content, condition, sustained performance, resistance and immunity to computer viruses or 4 malware, or proprietary infringement. 🗸 I ave read and accepted the above terms. **Continue Application »**



Select a Record Type

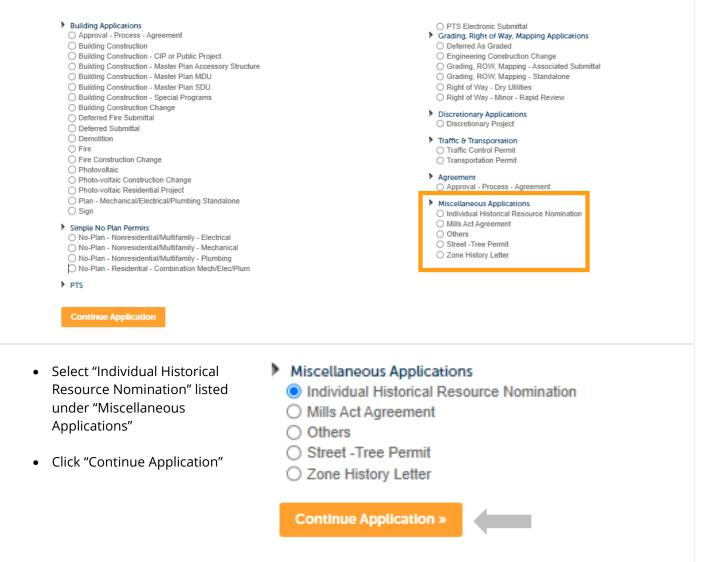
5a

5b

• Select the permit type you would like to apply for and click Continue Application

Note: For PTS Permits, please refer to instruction in the OpenDSD User Guide to PTS Projects.

Select a Record Type





6

Rev. 10/07/2022

For numeric Stree	Direction: *: Select 0	ingle digits, add Street Name: 1st	a zero (0). For exa	ample, for 1st Av use (Street Type: Av •
arch Clear Parcel Numb		lst		Av
Parcel Numb				
	ber:			
##-###-##1				
	##			
gal Descrip	tion:			
			,	6
Search	Clear			
ontinue Ar	pplicatior	»	-	
			Search Clear	Search Clear



Resource Nomination Specific Information

• Provide the required information for your nomination

* All fields marked with an asterisk are required

If the resource type selected is "Other," provide clarification in the space provided

- If interior elements are included in the nomination, provide clarification in the space provided
- Select all designation criteria applicable to your nomination.
 Please note, at least one selection is required
- Click "Continue Application"

Permit Information		
ISTORIC INFORMATION		
*Resource Type:	Residential	
* Will you be submitting a Mills Act Application:	🔿 Yes 💿 No	
*Date of Construction:	1953	
		<i>"</i>
Architect/Builder:	John Doe	
* Are interior elements/features included in the nomination and	0 W 0 W	h
Proposed for designation:	🔵 Yes 💽 No	
The resource is being nominated for design	ation as a his	torical resource unde

HRB Criterion A:	0 🗹
HRB Criterion B:	00
HRB Criterion C:	00
HRB Criterion D:	00
HRB Criterion E:	00
HRB Criterion F:	Q 🗹

Save and resume later

Continue Application »

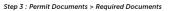
Documents

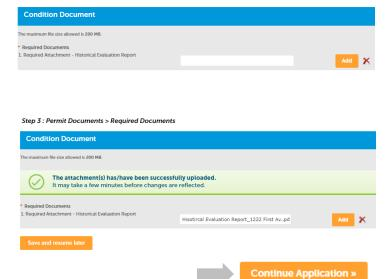
Upload Required Project Documents

Required documents will be listed

- Click "Choose File" and find the document to be submitted.
- Once the document has successfully been uploaded, click "Continue Application"

- * You will not be able to continue if files have not been uploaded.
- * If you encounter Failed Scout Validation, use the <u>Scout link</u> and check your files.
- Scout Validation Help







Review Application

- Review the Application for completeness
- Read the certification and check the box to confirm
- Click "Continue Application"

9

	_				
	ler			C	ontinue Application
Please review all information b	below. Click the "Edit" buttons to	make changes to sections or	"Continue Application" to mo	e on.	
Record Type					
			Individual Historical Res	urce Nomination	
Address					
1222 01st Av					
Parcel					
Parcel Number: 533-433-28 Legal Description: BLK I ST C					
Permit Informat	ion				
HISTORIC INFORMATION					
Resource Type:		Commercial			
Will you be submitting a Mil	Is Act Application:	No			
Date of Construction:		1953			
Architect/Builder:					
	res included in the nomination	and No			
The resource is	being nominated fo	r designation as a	historical resour	e under:	
DESIGNATION CRITERIA					
HRB Criterion A:		Yes			
HRB Criterion B:		No			
HRB Criterion C:		No			
HRB Criterion D:		No			
HRB Criterion E:		No			
HRB Criterion F:		Yes			
Condition Docu	iment				
The maximum file size allowed accdb;ade;adp;bat;bmp;chm; are disallowed file types to upl	cmd;com;cpl:doc;docx;exe;gif;h	sic;hta;htm;html;ins;isp;jar;j	fif;jpe;jpeg;jpg;js;jse;lib;lnk;m	b;mde;mht;mhtml;msc;msp;mst;php;pif;png;psg;raw;scr;sct;shb;sys;tif;tiff;vb;vbe;v	bs;vxd;webp;wsc;wsf;wsh;
Subject to the collected inform	nation, you may be required to su	bmit additional documents	prior to approval. This applicat	on type requires you to submit the following types of documents: Historical Evaluati	on Report
4					•
	Туре	Size	Latest Update	Action	
Name					

I certify that I have read and understand the instructions that accompany this application and that the statements made as part of this application are true, complete, and correct and that no material information has been omitted. By checking the box below, I understand and agree that I am electronically signing and filing this application.

By checking this box, I agree to the above certification.

Save and resume later

Date: 09/26/2022

tinue Application



I RECEIVED A "RECHECK REQUIRED" EMAIL. HOW DO I UPLOAD THE REQUESTED DOCUMENTS?

Step	Action	Screen Reference
1	 Open the "Recheck Required" email Open the Issues Report attached to the email and confirm which documents are requested 	[EXTERNAL] Recheck Required- Individual Historical Resources Nomination Non procepty@sandiego.gov To Casique.longe Non 9/26/2022 346 PM Extention Endpinging Inbox (Never) Image: DSD_085_PreScreen_ProjectIssues_20220926_154530.pdf Image: DSD_085_PreScreen_ProjectIssues_20220926_154530.pdf Image: Prescreen_ProjectIssues_20220926_154530.pdf Image: Prescreen_ProjectIssues_20220926_15
2	• Log in to your <u>Online</u> <u>Permitting Account</u>	Development Permits Code Enforcement Short Term Rental P Case Login Many online services offered by the Agency require login for security reasons. If you are an existing user, please entrices offered by the Agency require login for security reasons. If you are an existing user, please entrices offered by the Agency require login for security reasons. If you are an existing user, please entrices of the web user you may register for a free Critizen Access account. It only takes a few simple steps and you'll have added benefits of seeing a complete history of applications, access to invoices and receipts, checking on the status of pending activities, and more.
3	Click the "My Records" tab • Find and select the record for your Individual Historical Resource Nomination	Home Development Permits Code Enforcement Short Term Rental Dashboard My Records My Account Development Permits Showing 1-10 of 100+ Download results Add to collection Date Record Number Record Type Application Name Individual Historical Resource Monination:122201st 09/23/2022 PMT-8006513 Street -Tree Permit Street -Tree Permit





	• Click the "Attachments" tab	Record PMT-8006516: Individual Historical Resource Nomination Record Status: Recheck Required
		Record Info V Payments V Attachments
		Work Location
4		1222 01st Av
		Record Details
		Applicant: Description: Owner: Individual Individual Historical Resource Nomination:1222/01st CITY OF SAN DIEGO JORGE CASIQUE Public Agency JORGEQGGOV 00000
		▶ More Details
	Previously attached documents will	
	be displayed.	To upload attachments: 1. Click Add to start the process
	Click "Add Attachment"	 Click Add for each file to upload The maximum file size allowed is 200 MB.
	Click Add Attachment	html;htm;mht;mhtml;exe;doc;docx;xls;xlsx;mdb;accdb;zip;jpg;jpeg;jpe;jfif;png;gif;webp;tif;tif;psg;bmp;heic;raw are disallowed file types to upload.
-		Attachments (1) Approved or Reviewer Issues (1)
5		File Name File Size Status
		Actions * Historical Evaluation Report PMT-8006568.pdf 547.43 kB Uploaded
		Add Attachment



From the pop-up window:

- Select "Choose File" and drag/drop or search your files to attach them
- Click the *Type* drop-down and select file type
- Provide a brief description of the document
- Click the "Submit" button

New	Attachment	×
	New Attachment Choose File Reference Le First Avpdf	
	Type DSD-Historic Reference Material Description	•
	Reference Letter_1222 First Av.	
	Close	Submit

Once all requested documents have been uploaded, the "Add Attachment" button will be disabled.

Tips:

7

- If Scout validation returns an error with your document, use the <u>Scout link</u> to check your documents
- <u>Scout Validation Help</u>

Click Add to start t			
Click Add for each e maximum file size allo			
	xe;doc;docx;xls;xlsx;mdb;accdb;zip;jpg;jpeg;jpe;jfif;png;gif;webp;tiff;ti	f;psg;bmp;heic;raw are disallowe	d file types to upl
Attachments (2)	Approved or Reviewer Issues (1)		
(-)			
Actions 🔻	Historical Evaluation Report PMT-8006568.pdf	547.43 kB	Uploaded
			Uploaded



	CEIVED A "PAYMENT REQUIRED" E Action	Screen Reference
Step	Action	Screen Reference
1	 Open the "Payment Required" e Click on the link to log in to your account and make a payment 	Norreply@sandiego.gov To Casique, Jorge Retetion Policy Inbox (Never) Expires Never
		Please do not reply to this email, this mailbox is not monitored. Review of is pending payment of the attached invoice. Follow the steps below to pay the outstanding fees: • Login to your <u>Online Permitting Account</u> • Search and select the application number • Click on the Payments tab • Pay the outstanding fees Once payment is received, historical resources staff will begin reviewing your application.
2	 Log into your <u>Online</u> <u>Permitting Account</u> Enter your username and password. 	Home DSD Permits DSD Code Enforcement Short Term Rental Welcome to the new Citizen Portal Login Use are pleased to offer our citizens, businesses, and visitors access to government services online. 24 hours a day, 7 days a week. User Name or E-mail: In partnership with Accelul, Inc., we are fulfilling our promise to deliver powerful e-government services and provide valuable information about the community while making your interactions with more efficienc, convenient, and interactives were provide you must register and create a unit one efficienc, convenient, and interactives were provide you with a new, higher level of service that makes living and working in our community a more enjoyable experience.
		General Information DSD Permits [®] Lookup Property Information [®] Create an Application [®] Search Applications [®] Remember me on this computer Two forgetion my password New Users: Register for an Account <u>DSD Code Enforcement </u> <u>®</u> Search Applications



• Hom		Pay Fees Due"	nforcement Short Term Rer	Ital		
	shboard	My Records		Tux		
Show		Download results Add to	collection			
	Date	Record Number	Record Type	Application Name	Status	Action
	09/30/2022	PMT-8006561	Individual Historical Resource Nomination	Individual Historical Resource Nomination:1222/01st	Application Pending Payment	Pay Fees Due
	09/29/2022	PMT-8006553	Zone History Letter	Zone History Letter:2204/Fern	Closed	-
	09/29/2022	PRJ-8006316	Building Construction	General-Standard-Building Construction:2204/Fern	In Queue	
	09/29/2022	PRJ-8006315	Building Construction	Rapid Review-Standard-Building Construction:4907/Acuna	Issued	
i	and follow	tinue Applicatic v the prompts to r payment	inoline Derete plut		Short Term Rental	
			Listed below are the fe	es based upon the information you've ente	red. The following screen will display you	ır total fees.
			Fees			Qty. Amour
			TOTAL FEES: \$1,185.00 Note: This does not inc		be assessed later.	1 \$1,185.0

I RECEIVED A "HEARING SCHEDULED" EMAIL. HOW DO I FIND OUT MY HEARING DATE?

Step	Action	Screen Reference
1	 Open the "Hearing Scheduled" e Open the attachment to see the details about your scheduled he * For any questions regarding your heaplease contact us via email at: HistoricalResources@sandiego.gov 	Paring noreply@sandiego.gov To Casique, Jorge Retention Policy Inbox (Never) DSD_085_Review_PermitIssues_20221006_085903.pdf ↓ 144 KB

I RECEIVED A "NOMINATION PROCESS COMPLETE" EMAIL. HOW DO I VIEW MY ASSESSMENT LETTER?

Step	Action	Screen Reference	
1	• Log in to your <u>Online</u> <u>Permitting Account</u>	Norm Development Permits Code Enforcement Short Term Rental Please Login Many online services offered by the Agency require login for security reasons. If you are an existing user, please enter your user name and password in the box on the right. New Users If you are a new user you may register for a free Citizen Access account. It only takes a few simple steps and you'll have the added benefits of seeing a complete history of applications, access to invoices and receipts, checking on the status of pending activities, and more.	Login User Name or E-mail: Password: Login Benember me on this computer Ive forgotten my password New Users: Register for an Account

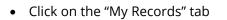


2

3

4

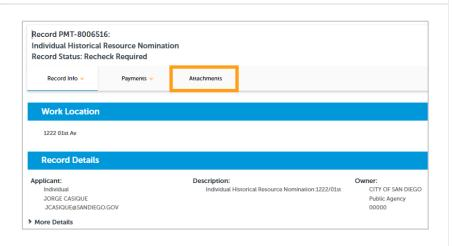
Rev. 10/07/2022



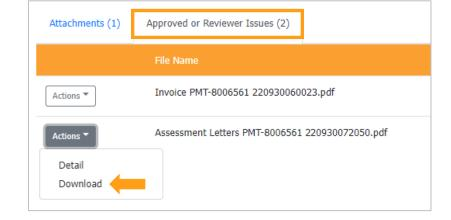
• Find and select the record for your Individual Historical Resource Nomination

Home Development Permits Code Enforcement Short Term Rental									
Dashboard		My Records My Acco		:					
 Development Permits 									
Showi	Showing 1-10 of 100+ Download results Add to collection								
	Date	Record Number	Rec	ord Type	Application Name				
	09/26/2022	PMT-8006516		vidual Historical Resource nination	e Individual Historical Resource Nomination:1222/01st				
	09/23/2022	PMT-8006514		vidual Historical Resource nination	e Individual Historical Resource Nomination:2204/Fern				
	09/23/2022	PMT-8006513	Stre	et -Tree Permit	Street -Tree Permit:2204/Fern				
	09/23/2022	PMT-8006515	Stre	et -Tree Permit	Street -Tree Permit:2204/Fern				
	09/22/2022	PMT-8006508	Zon	e History Letter	Zone History Letter:2204/Fern				
	09/22/2022	PMT-8006507	Zon	e History Letter	Zone History Letter:2204/Fern				
	09/22/2022	PMT-8006504	Zon	e History Letter	Zone History Letter:2204/Fern				
	09/22/2022	PMT-8006506	Zon	e History Letter	Zone History Letter:2204/Fern				
	09/22/2022	PMT-8006505	Zon	e History Letter	Zone History Letter:2204/Fern				
	09/21/2022	PMT-8006493		vidual Historical Resource nination	e Individual Historical Resource Nomination:2204/Fern				

• Click the "Attachments" tab



- Click on the "Approved or Reviewer Issues" tab
- Find the Assessment Letter and select Download from the "Actions" drop-down menu





APPENDIX A – WORKFLOW/RECORD STATUS MAPPING AND DEFINITIONS

isk Name	Workflow Task Status	Record Status (Project)	Process
Pre-Screen	In Queue	In Queue	Initial submittal from applicant
Pre-Screen	In Process	Pre-Screen	The Pre-Screen process has been started by staff and a due date is set
Pre-Screen	Updates Required	Updates Required	Staff determines during Pre-Screen that the applicant's submission is incomplete
Pre-Screen	Resubmitted	Resubmitted	The applicant has submitted any additional documents requested during Pre-Screen
Pre-Screen	Route to EPR	Pre-Screen	Staff has routed the applicable documents to EPR for plan review (e.g. plans)
Pre-Screen	Documents Routed to EPR	Pre-Screen	System confirmation that documents have been routed to EPR for plan review
Pre-Screen	Pending Invoice Payment	Application Pending Payment	Staff has deemed the submission complete, assessed fees for plan check, and the project is ready for review
Project Review	In Review	In Review	The status of the project review until all disciplines sign-off and the project is ready issuance
Project Review	Recheck Required	In Review	Reviewer has requested a resubmittal of documents and/or information
Project Review	Final version submitted	In Review	The final version will be reviewed by all disciplines
Project Review	Review Complete	In Review	The project review has completed and requires one last assessment by issuance sta
Project Review	Ready for Issuance	Review Phase Complete	The review phase can be closed out and the project is ready for issuance
Issuance	In Progress	Review Phase Complete	Permit issuance is in progress
Issuance	Updates Required	Issuance Checklist Requested	Issuance Checklist items are needed prior to permit issuance
Issuance	Resubmitted	Issuance Checklist Submitted	Issuance Checklist items have been resubmitted by the applicant
lssuance	Approved Upon Final Payment	Approved Upon Final Payment	Staff has confirmed that all required documents are present, approved plans are available in Accela, and all required fees have been assessed at both the project lev and the permit level
lssuance	Approved Upon Final Payment	Issued (When all Permits are set to Issued)	Inspection invoice(s) will be sent to customer. When all fees are paid, permit is issue
lssuance	Closed	Closed (When all Permits are set to Closed)	The record is closed. Any changes to the building construction plans require a construction change application.



APPENDIX B – REQUIREMENTS TO UPLOAD PLANS AND DOCUMENTS

Sheet Numbering

Please make sure your sheet numbers are located in the bottom right corner of your plans. Use <u>the designated</u> <u>templates</u> or follow <u>sheet numbering styles</u> to ensure the timely processing of reviews.

File Size

The max size of each file you can upload cannot exceed 200MB. File sizes larger than 200MB will be rejected.

FIX: Return to the source document and create PDF files that are below the file size limitation.

Page Size

PDF files with page sizes 8.5- by 11-inches are accepted for DSD-approved fillable documents and required reports. However, plans must be at minimum 11- by 17-inches and a maximum of 36- by 48-inches.

FIX: Return to the source document and change the paper size to meet the requirements.

Page Orientation

Having a mix of paper sizes and orientations is not a problem, as orientation issues will not prevent the file from being accepted. However, this will generate more difficult reviewing conditions for review teams. A warning will pop-up if different orientations are found to help you research whether any pages are upside down or improperly oriented.

FIX: Verify that pages are not upside down or improperly oriented.

Password Protection

Files must not be password protected. If the PDF cannot be opened, the file will be rejected.

FIX: Remove the password protection to allow users to open the PDF.

Annotations and Comments

An annotation is any 'object' that appears in the Adobe Reader 'Comment' panel. It could be a 'comment' or 'stamp' or font issue like SHX Text from AutoCad.

FIX: To remove annotations in a PDF, use the print to PDF option. This process eliminates annotations by "flattening" the PDF.