City of San Diego

CONTRACTOR'S NAME: <u>SRM Contracting & Paving dba Superior Ready Mix Concrete, L.P.</u> ADDRESS: <u>7192 Mission Gorge Road, San Diego CA 92120</u>

 TELEPHONE NO.:
 619-265-0955
 FAX NO.:

CITY CONTACT: Antoinette Sanfilippo, Contract Specialist, Email: ASanfilippo@sandiego.gov

Phone No.: (619) 533-3439

C. Hudson / J. Borja / I. Garcia

BIDDING DOCUMENTS



FOR



ASPHALT RESURFACING GROUP 1702

SAP NO. (WBS/IO/CC):	B-17095
CLIENT DEPARTMENT:	2116
COUNCIL DISTRICT:	CITYWIDE
PROJECT TYPE:	ID

THIS CONTRACT WILL BE SUBJECT TO THE FOLLOWING:

- > THE CITY'S SUBCONTRACTING PARTICIPATION REQUIREMENTS FOR SLBE PROGRAM
- > PREVAILING WAGE RATES: STATE 🔀 FEDERAL 🗌
- > APPRENTICESHIP

BID DUE DATE:

2:00 PM

NOVEMBER 6, 2019

CITY OF SAN DIEGO'S ELECTRONIC BIDDING SITE, PLANETBIDS

http://www.sandiego.gov/cip/bidopps/index.shtml

ENGINEER OF WORK

The engineering Specifications and Special Provisions contained herein have been prepared by or under the direction of the following Registered Engineer:

For City Engineer

9/23/19 Seal:





TABLE OF CONTENTS

SECTION

PAGE

1.	REQUIRED DOCUMENTS SCHEDULE				
2.	NOTICE INVITING BIDS				
3.	INSTRUCTIONS TO BIDDERS				
4.	PFF	RFORMA	ANCE AND PAYMENT BONDS		
5.					
٦.		ATTACHMENTS:			
		A. SCOPE OF WORK			
	В.	B. RESERVED24			
	C. RESERVED25			25	
	D. PREVAILING WAGE			26	
	E.	E. SUPPLEMENTARY SPECIAL PROVISIONS			
		1.	Appendix A - Notice of Exemption	73	
		2.	Appendix B - Fire Hydrant Meter Program		
		3.	Appendix C - Materials Typically Accepted by Certificate of Compliance		
		4.	Appendix D - Sample City Invoice with Cash Flow Forecast	92	
		5.	Appendix E - Location Map	95	
		6.	Appendix F - Adjacent Project Maps	97	
		7.	Appendix G - Contractor's Daily Quality Control Inspection Report	102	
	8. Appendix H - Hazardous Label/Forms		105		
	9. Appendix I - Sample of Public Notice			111	
		10.	Appendix J - Advanced Metering Infrastructure (AMI) Device Protection	113	
11. Appendix K - Estimated Asphalt Construction Quantities			120		
		12.	Appendix L - Estimated Concrete Construction Quantities		
		13.	Appendix M - Estimated Tree Construction Quantities		
		14.	Appendix N - Striping Modifications	134	
		15.	Appendix O - Street Maintenance Sweep Schedule	153	
		16.	Appendix P - Approx. Paving Limits Map Book	159	
		17.	Appendix Q - Pavement Core Sample Results for Select Streets	192	
	F.	RESER	VED	200	
	G. CONTRACT AGREEMENT				
6.	CERTIFICATIONS AND FORMS				

REQUIRED DOCUMENTS SCHEDULE DURING BIDDING AND AWARDING

The Bidder's attention is directed to the City's Municipal Code §22.0807(e), (3)-(5) for important information regarding grounds for debarment for failure to submit required documentation.

The specified Equal Opportunity Contracting Program (EOCP) forms are available for download from the City's web site at:

<u>ITEM</u>	DOCUMENT TO BE SUBMITTED	WHEN DUE	<u>FROM</u>
1.	Bid Bond (PDF)	At Time of Bid	ALL BIDDERS
2. Contractors Certification of Pending A Actions		At Time of Bid	ALL BIDDERS
3. Mandatory Disclosure of Business At Interests		At Time of Bid	ALL BIDDERS
4.	Debarment and Suspension Certification	At Time of Bid	ALL BIDDERS
		Within 24 Hours of Bid opening	5 APPARENT LOW BIDDERS
6.	SLBE Good Faith Effort Documentation	Within 3 working days of bid opening	ALL BIDDERS
7.	Form AA60 – List of Work Made Available	Within 3 working days of bid opening with Good Faith Effort (GFE) documentation	ALL BIDDERS
8. Proof of Valid DBE-MBE-WBE-DVBE Certification Status e.g., Certs.		Within 3 working days of bid opening with Good Faith Effort (GFE) documentation	ALL BIDDERS
9.	Contract Forms - Agreement	Within 10 working days of receipt by bidder of contract forms	APPARENT LOW BIDDER
10.	Contract Forms - Payment and Performance Bond	Within 10 working days of receipt by bidder of contract forms	APPARENT LOW BIDDER

http://www.sandiego.gov/eoc/forms/index.shtml

<u>ITEM</u>	DOCUMENT TO BE SUBMITTED	WHEN DUE	FROM
11.	Certificates of Insurance and Endorsements	Within 10 working days of receipt by bidder of contract forms	APPARENT LOW BIDDER
12.	Listing of "Other Than First Tier" Subcontractors	Within 10 working days of receipt by bidder of contract forms	APPARENT LOW BIDDER

NOTICE INVITING BIDS

- 1. **SUMMARY OF WORK:** This is the City of San Diego's (City) solicitation process to acquire Construction services for **Asphalt Resurfacing Group 1702.** For additional information refer to Attachment A.
- 2. FULL AND OPEN COMPETITION: This solicitation is subject to full and open competition and may be bid by Contractors on the City's approved Prequalified Contractors List. For information regarding the Contractors Prequalified list visit the City's web site: <u>http://www.sandiego.gov</u>.
- **3. ESTIMATED CONSTRUCTION COST:** The City's estimated construction cost for this project is **\$10,140,000**.
- 4. BID DUE DATE AND TIME ARE: NOVEMBER 6, 2019 at 2:00 PM
- 5. **PREVAILING WAGE RATES APPLY TO THIS CONTRACT:** Refer to Attachment D.
- **6. LICENSE REQUIREMENT**: To be eligible for award of this contract, Prime contractor must possess the following licensing classification: **A**
- **7. SUBCONTRACTING PARTICIPATION PERCENTAGES**: Subcontracting participation percentages apply to this contract.
 - **7.1.** The City has incorporated **mandatory** SLBE-ELBE subcontractor participation percentages to enhance competition and maximize subcontracting opportunities. For the purpose of achieving the mandatory subcontractor participation percentages, a recommended breakdown of the SLBE and ELBE subcontractor participation percentages based upon certified SLBE and ELBE firms has also been provided to achieve the mandatory subcontractor participation percentages:
 - 1. SLBE participation **7.4%**
 - 2. ELBE participation **7.7%**
 - 3. Total mandatory participation **15.1%**
 - **7.2.** The Bid may be declared non-responsive if the Bidder fails to meet the following requirements:
 - **7.2.1.** Include SLBE-ELBE certified subcontractors at the overall mandatory participation percentage identified in this document; **OR**
 - **7.2.2.** Submit Good Faith Effort documentation, saved in searchable Portable Document Format (PDF) and stored on Compact Disc (CD) or Digital Video Disc (DVD), demonstrating the Bidder made a good faith effort to outreach to and include SLBE-ELBE Subcontractors required in this document within 3 Working Days of the Bid opening if the overall mandatory participation percentage is not met.

8. AWARD PROCESS:

- **8.1.** The Award of this contract is contingent upon the Contractor's compliance with all conditions of Award as stated within these documents and within the Notice of Intent to Award.
- **8.2.** Upon acceptance of bids and determination of the apparent low bidder, the City will prepare the contract documents for execution within approximately 21 days of the date of the bid opening. The City will then award the contract upon receipt of properly signed Contract, bonds, and insurance documents.
- **8.3.** This contract will be deemed executed and effective only upon the signing of the Contract by the Mayor or his designee and approval as to form by the City Attorney's Office.
- **8.4.** The low Bid will be determined by the Base Bid.
- **8.5.** Once the low bid has been determined, the City may, at its sole discretion, award the contract for the Base Bid alone.

9. SUBMISSION OF QUESTIONS:

9.1. The Director (or Designee) of Public Works Department is the officer responsible for opening, examining, and evaluating the competitive Bids submitted to the City for the acquisition, construction and completion of any public improvement except when otherwise set forth in these documents. Any questions related to this solicitation shall be submitted to:

Public Works Contracts 525 B Street, Suite 750 (7th Floor) San Diego, California, 92101 Attention: Antoinette Sanfilippo

OR:

asanfilippo@sandiego.gov

- **9.2.** Questions received less than 14 days prior to the date for opening of Bids may not be considered.
- **9.3.** Questions or clarifications deemed by the City to be material shall be answered via issuance of an addendum and posted to the City's online bidding service.
- **9.4.** Only questions answered by formal written addenda shall be binding. Oral and other interpretations or clarifications shall be without legal effect. It is the Bidder's responsibility to be informed of any addenda that have been issued and to include all such information in its Bid.

INSTRUCTIONS TO BIDDERS

1. PREQUALIFICATION OF CONTRACTORS:

- **1.1.** Contractors submitting a Bid must be pre-qualified for the total amount proposed, including all alternate items, prior to the date of submittal. Bids from contractors who have not been pre-qualified as applicable and Bids that exceed the maximum dollar amount at which contractors are pre-qualified may be deemed **non-responsive** and ineligible for award.
- **1.2.** The completed application must be submitted online no later than 2 weeks prior to the bid opening.
- **1.3.** Joint Venture Bidders Cumulative Maximum Bidding Capacity: For projects with an engineer's estimate of \$30,000,000 or greater, Joint Ventures submitting bids may be deemed responsive and eligible for award if the cumulative maximum bidding capacity of the individual Joint Venture entities is equal to or greater than the total amount proposed.
 - **1.3.1.** Each of the entities of the Joint Venture must have been previously prequalified at a minimum of \$15,000,000.
 - **1.3.2.** Bids submitted with a total amount proposed of less than \$30,000,000 are not eligible for Cumulative Maximum Bidding Capacity prequalification. To be eligible for award in this scenario, the Joint Venture itself or at least one of the Joint Venture entities must have been prequalified for the total amount proposed.
 - **1.3.3.** Bids submitted by Joint Ventures with a total amount proposed of \$30,000,000 or greater on a project with an engineer's estimate of less than \$30,000,000 are not eligible for Cumulative Maximum Bidding Capacity prequalification.
 - **1.3.4.** The Joint Venture designated as the Apparent Low Bidder shall provide evidence of its corporate existence and furnish good and approved bonds in the name of the Joint Venture within 14 Calendar Days of receipt by the Bidder of a form of contract for execution.
- **1.4.** Complete information and links to the on-line prequalification application are available at:

http://www.sandiego.gov/cip/bidopps/prequalification

- **1.5.** Due to the City's responsibility to protect the confidentiality of the contractors' information, City staff will not be able to provide information regarding contractors' prequalification status over the telephone. Contractors may access real-time information about their prequalification status via their vendor profile on <u>PlanetBids</u>[™].
- 2. ELECTRONIC FORMAT RECEIPT AND OPENING OF BIDS: Bids will be received in electronic format (eBids) EXCLUSIVELY at the City of San Diego's electronic bidding (eBidding) site, at: http://www.sandiego.gov/cip/bidopps/index.shtml and are due by the date, and time shown on the cover of this solicitation.
 - **2.1. BIDDERS MUST BE PRE-REGISTERED** with the City's bidding system and possess a system-assigned Digital ID in order to submit and electronic bid.
 - **2.2.** The City's bidding system will automatically track information submitted to the site including IP addresses, browsers being used and the URLs from which information was submitted. In addition, the City's bidding system will keep a history of every login instance including the time of login, and other information about the user's computer configuration such as the operating system, browser type, version, and more. Because of these security features, Contractors who disable their browsers' cookies will not be able to log in and use the City's bidding system.
 - 2.3. The City's electronic bidding system is responsible for bid tabulations. Upon the bidder's or proposer's entry of their bid, the system will ensure that all required fields are entered. The system will not accept a bid for which any required information is missing. This includes all necessary pricing, subcontractor listing(s) and any other essential documentation and supporting materials and forms requested or contained in these solicitation documents.
 - 2.4. BIDS REMAIN SEALED UNTIL BID DEADLINE. eBids are transmitted into the City's bidding system via hypertext transfer protocol secure (https) mechanism using SSL 128-256 bit security certificates issued from Verisign/Thawte which encrypts data being transferred from client to server. Bids submitted prior to the "Bid Due Date and Time" are not available for review by anyone other than the submitter who has until the "Bid Due Date and Time" to change, rescind or retrieve its proposal should it desire to do so.
 - **2.5. BIDS MUST BE SUBMITTED BY BID DUE DATE AND TIME**. Once the bid deadline is reached, no further submissions are accepted into the system. Once the Bid Due Date and Time has lapsed, bidders, proposers, the general public, and City staff are able to immediately see the results on line. City staff may then begin reviewing the submissions for responsiveness, EOCP compliance and other issues. The City may require any Bidder to furnish statement of experience, financial responsibility, technical ability, equipment, and references.

- **2.6. RECAPITULATION OF THE WORK**. Bids shall not contain any recapitulation of the Work. Conditional Bids may be rejected as being non-responsive. Alternative proposals will not be considered unless called for.
- **2.7. BIDS MAY BE WITHDRAWN** by the Bidder only up to the bid due date and time.
 - **2.7.1.** <u>Important Note</u>: Submission of the electronic bid into the system may not be instantaneous. Due to the speed and capabilities of the user's internet service provider (ISP), bandwidth, computer hardware and other variables, it may take time for the bidder's submission to upload and be received by the City's eBidding system. It is the bidder's sole responsibility to ensure their bids are received on time by the City's eBidding system. The City of San Diego is not responsible for bids that do not arrive by the required date and time.
- **2.8.** ACCESSIBILITY AND AMERICANS WITH DISABILITIES ACT (ADA) COMPLIANCE: To request a copy of this solicitation in an alternative format, contact the Public Works Contract Specialist listed on the cover of this solicitation at least five (5) working days prior to the Bid/Proposal due date to ensure availability.

3. ELECTRONIC BID SUBMISSIONS CARRY FULL FORCE AND EFFECT

- **3.1.** The bidder, by submitting its electronic bid, acknowledges that doing so carries the same force and full legal effect as a paper submission with a longhand (wet) signature.
- **3.2.** By submitting an electronic bid, the bidder certifies that the bidder has thoroughly examined and understands the entire Contract Documents (which consist of the plans and specifications, drawings, forms, affidavits and the solicitation documents), and that by submitting the eBid as its bid proposal, the bidder acknowledges, agrees to and is bound by the entire Contract Documents, including any addenda issued thereto, and incorporated by reference in the Contract Documents.
- **3.3.** The Bidder, by submitting its electronic bid, agrees to and certifies under penalty of perjury under the laws of the State of California, that the certification, forms and affidavits submitted as part of this bid are true and correct.
- **3.4.** The Bidder agrees to the construction of the project as described in Attachment "A-Scope of Work" for the City of San Diego, in accordance with the requirements set forth herein for the electronically submitted prices. The Bidder guarantees the Contract Price for a period of 120 days from the date of Bid opening. The duration of the Contract Price guarantee shall be extended by the number of days required for the City to obtain all items necessary to fulfill all conditions precedent.
- **4. BIDS ARE PUBLIC RECORDS:** Upon receipt by the City, Bids shall become public records subject to public disclosure. It is the responsibility of the respondent to clearly identify any confidential, proprietary, trade secret or otherwise legally privileged information contained

within the Bid. General references to sections of the California Public Records Act (PRA) will not suffice. If the Contractor does not provide applicable case law that clearly establishes that the requested information is exempt from the disclosure requirements of the PRA, the City shall be free to release the information when required in accordance with the PRA, pursuant to any other applicable law, or by order of any court or government agency, and the Contractor will hold the City harmless for release of this information.

5. CONTRACTOR REGISTRATION AND ELECTRONIC REPORTING SYSTEM:

5.1. Prior to the Award of the Contract or Task Order, you and your Subcontractors and Suppliers must register with the City's web-based vendor registration and bid management system. For additional information go to:

http://www.sandiego.gov/purchasing/bids-contracts/vendorreg

- **5.2.** The City may not award the contract until registration of all subcontractors and suppliers is complete. In the event this requirement is not met within the time frame specified in the Notice of Intent to Award letter, the City reserves the right to rescind the Notice of Award / Intent to Award and to make the award to the next responsive and responsible bidder / proposer.
- **6. JOINT VENTURE CONTRACTORS:** Provide a copy of the Joint Venture agreement and the Joint Venture license to the City within 14 Calendar Days after receiving the Contract forms.

7. INSURANCE REQUIREMENTS:

- **7.1.** All certificates of insurance and endorsements required by the contract are to be provided upon issuance of the City's Notice of Intent to Award letter.
- **7.2.** Refer to sections 5-4, "INSURANCE" of the Supplementary Special Provisions (SSP) for the insurance requirements which must be met.
- **8. REFERENCE STANDARDS:** Except as otherwise noted or specified, the Work shall be completed in accordance with the following standards:

Title	Edition	Document Number
Standard Specifications for Public Works Construction ("The GREENBOOK") <u>http://www.greenbookspecs.org/</u>	2018	PWPI010119-01
City of San Diego Standard Specifications for Public Works Construction ("The WHITEBOOK")* https://www.sandiego.gov/publicworks/edocref/greenbook	2018	PWPI010119 -02
City of San Diego Standard Drawings* https://www.sandiego.gov/publicworks/edocref/standarddraw	2018	PWPI010119 -03

Title	Edition	Document Number
Citywide Computer Aided Design and Drafting (CADD) Standards <u>https://www.sandiego.gov/publicworks/edocref/drawings</u>	2018	PWPI010119 -04
California Department of Transportation (CALTRANS) Standard Specifications – <u>http://www.dot.ca.gov/des/oe/construction-contract-</u> <u>standards.html</u>	2018	PWPI030119-05
CALTRANS Standard Plans http://www.dot.ca.gov/des/oe/construction-contract- standards.html	2018	PWPI030119-06
California Manual on Uniform Traffic Control Devices Revision 3 (CA MUTCD Rev 3) <u>http://www.dot.ca.gov/trafficops/camutcd/</u>	2014	PWPI030119-07
NOTE: *Available online under Engineering Documents and References at: http://www.sandiego.gov/publicworks/edocref/index.shtml *Electronic updates to the Standard Drawings may also be found in the link above		

- 9. CITY'S RESPONSES AND ADDENDA: The City, at its discretion, may respond to any or all questions submitted in writing via the City's eBidding web site in the <u>form of an addendum</u>. No other responses to questions, oral or written shall be of any force or effect with respect to this solicitation. The changes to the Contract Documents through addenda are made effective as though originally issued with the Bid. The Bidders shall acknowledge the receipt of Addenda at the time of bid submission.
- **10. CITY'S RIGHTS RESERVED:** The City reserves the right to cancel the Notice Inviting Bids at any time, and further reserves the right to reject submitted Bids, without giving any reason for such action, at its sole discretion and without liability. Costs incurred by the Bidder(s) as a result of preparing Bids under the Notice Inviting Bids shall be the sole responsibility of each bidder. The Notice Inviting Bids creates or imposes no obligation upon the City to enter a contract.
- **11. CONTRACT PRICING:** This solicitation is for a Lump Sum contract with Unit Price provisions as set forth herein. The Bidder agrees to perform construction services for the City of San Diego in accordance with these contract documents for the prices listed below. The Bidder further agrees to guarantee the Contract Price for a period of 120 days from the date of Bid opening. The duration of the Contract Price guarantee may be extended, by mutual consent of the parties, by the number of days required for the City to obtain all items necessary to fulfill all contractual conditions.

12. SUBCONTRACTOR INFORMATION:

12.1. LISTING OF SUBCONTRACTORS. In accordance with the requirements provided in the "Subletting and Subcontracting Fair Practices Act" of the California Public Contract

Code, the Bidder shall provide the **NAME** and **ADDRESS** of each Subcontractor who will perform work, labor, render services or who specially fabricates and installs a portion [type] of the work or improvement, in an amount in excess of 0.5% of the Contractor's total Bid. The Bidder shall also state within the description, whether the subcontractor is a **CONSTRUCTOR**. **CONSULTANT** or **SUPPLIER**. The Bidder shall state the **DIR REGISTRATION NUMBER** for all subcontractors and shall further state within the description, the **PORTION** of the work which will be performed by each subcontractor under this Contract. The Contractor shall list only one Subcontractor for each portion of the Work. The **DOLLAR VALUE** of the total Bid to be performed shall be stated for all subcontractors listed. Failure to comply with this requirement may result in the Bid being rejected as **non-responsive** and ineligible for award. The Bidder's attention is directed to the Special Provisions - Section 3-2, "SELF-PERFORMANCE", which stipulates the percent of the Work to be performed with the Bidders' own forces. The Bidder shall list all SLBE, ELBE, DBE, DVBE, MBE, WBE, OBE, SDB, WoSB, HUBZone, and SDVOSB Subcontractors for which Bidders are seeking recognition towards achieving any mandatory, voluntary (or both) subcontracting participation goals.

Additionally, pursuant to California Senate Bill 96 and in accordance with the requirements of Labor Code sections 1771.1 and 1725.5, by submitting a bid or proposal to the City, Contractor is certifying that he or she has verified that all subcontractors used on this public work project are registered with the California Department of Industrial Relations (DIR). **The Bidder shall provide the name, address, license number, DIR registration number of any Subcontractor – regardless of tier** - who will perform work, labor, render services or specially fabricate and install a portion [type] of the work or improvement pursuant to the contract.

- 12.2. LISTING OF SUPPLIERS. Any Bidder seeking the recognition of Suppliers of equipment, materials, or supplies obtained from third party Suppliers towards achieving any mandatory or voluntary (or both) subcontracting participation goals shall provide, at a minimum, the NAME, LOCATION (CITY), DIR REGISTRATION NUMBER and the DOLLAR VALUE of each supplier. The Bidder will be credited up to 60% of the amount to be paid to the Suppliers for materials and supplies unless vendor manufactures or substantially alters materials and supplies, in which case, 100% will be credited. The Bidder is to indicate within the description whether the listed firm is a supplier or manufacturer. If no indication is provided, the listed firm will be credited at 60% of the listed dollar value for purposes of calculating the Subcontractor Participation Percentage.
- **12.3. LISTING OF SUBCONTRACTORS OR SUPPLIERS FOR ALTERNATES.** For subcontractors or suppliers to be used on additive or deductive alternate items, in addition to the above requirements, bidder shall further note "ALTERNATE" and alternate item number within the description.
- **13. SUBMITTAL OF "OR EQUAL" ITEMS:** See Section 4-6, "Trade Names" in The WHITEBOOK and as amended in the SSP.

14. AWARD:

- **14.1.** The Award of this contract is contingent upon the Contractor's compliance with all conditions precedent to Award.
- **14.2.** Upon acceptance of a Bid, the City will prepare contract documents for execution within approximately 21 days of the date of the Bid opening and award the Contract approximately within 7 days of receipt of properly executed Contract, bonds, and insurance documents.
- **14.3.** This contract will be deemed executed and effective only upon the signing of the Contract by the Mayor or his designee and approval as to form the City Attorney's Office.
- **15. SUBCONTRACT LIMITATIONS**: The Bidder's attention is directed to Standard Specifications for Public Works Construction, Section 3-2, "SELF-PERFORMANCE" in The GREENBOOK and as amended in the SSP which requires the Contractor to self-perform not less than the specified amount. Failure to comply with this requirement shall render the bid **non-responsive** and ineligible for award.
- **16. AVAILABILITY OF PLANS AND SPECIFICATIONS:** Contract Documents may be obtained by visiting the City's website: <u>http://www.sandiego.gov/cip/</u>. Plans and Specifications for this contract are also available for review in the office of the City Clerk or Public Works Contracts.
- **17. ONLY ONE BID PER CONTRACTOR SHALL BE ACCEPTED:** No person, firm, or corporation shall be allowed to make, file, or be interested in more than one (1) Bid for the same work unless alternate Bids are called for. A person, firm or corporation who has submitted a sub-proposal to a Bidder, or who has quoted prices on materials to a Bidder, is not hereby disqualified from submitting a sub-proposal or quoting prices to other Bidders or from submitting a Bid in its own behalf. Any Bidder who submits more than one bid will result in the rejection of all bids submitted.
- **18. SAN DIEGO BUSINESS TAX CERTIFICATE:** The Contractor and Subcontractors, not already having a City of San Diego Business Tax Certificate for the work contemplated shall secure the appropriate certificate from the City Treasurer, Civic Center Plaza, First floor and submit to the Contract Specialist upon request or as specified in the Contract Documents. Tax Identification numbers for both the Bidder and the listed Subcontractors must be submitted on the City provided forms within these documents.

19. BIDDER'S GUARANTEE OF GOOD FAITH (BID SECURITY) FOR DESIGN-BID-BUILD CONTRACTS:

19.1. For bids \$250,000 and above, bidders shall submit Bid Security at bid time. Bid Security shall be in one of the following forms: a cashier's check, or a properly certified check upon some responsible bank; or an approved corporate surety bond payable to the City of San Diego for an amount of not less than 10% of the total bid amount.

- **19.2.** This check or bond, and the monies represented thereby, will be held by the City as a guarantee that the Bidder, if awarded the contract, will in good faith enter into the contract and furnish the required final performance and payment bonds.
- **19.3.** The Bidder agrees that in the event of the Bidder's failure to execute this contract and provide the required final bonds, the money represented by the cashier's or certified check will remain the property of the City; and the Surety agrees that it will pay to the City the damages, not exceeding the sum of 10% of the amount of the Bid, that the City may suffer as a result of such failure.
- **19.4.** At the time of bid submission, bidders must upload and submit an electronic PDF copy of the aforementioned bid security. Whether in the form of a cashier's check, a properly certified check or an approved corporate surety bond payable to the City of San Diego, the bid security must be uploaded to the City's eBidding system. Within twenty-four (24) hours after the bid due date and time, the first five (5) apparent low bidders must provide the City with the original bid security.
- **19.5.** Failure to submit the electronic version of the bid security at the time of bid submission AND failure to provide the original within twenty-four (24) hours shall cause the bid to be rejected and deemed **non-responsive**.

20. AWARD OF CONTRACT OR REJECTION OF BIDS:

- **20.1.** This contract may be awarded to the lowest responsible and reliable Bidder.
- **20.2.** Bidders shall complete ALL eBid forms as required by this solicitation. Incomplete eBids will not be accepted.
- **20.3.** The City reserves the right to reject any or all Bids, to waive any informality or technicality in Bids received, and to waive any requirements of these specifications as to bidding procedure.
- **20.4.** Bidders will not be released on account of their errors of judgment. Bidders may be released only upon receipt by the City within 3 Working Days of the bid opening, written notice from the Bidder which shows proof of honest, credible, clerical error of a material nature, free from fraud or fraudulent intent; and of evidence that reasonable care was observed in the preparation of the Bid.
- **20.5.** A bidder who is not selected for contract award may protest the award of a contract to another bidder by submitting a written protest in accordance with the San Diego Municipal Code.
- **20.6.** The City of San Diego will not discriminate in the award of contracts with regard to race, religion creed, color, national origin, ancestry, physical handicap, marital status, sex or age.

- **20.7.** Each Bid package properly signed as required by these specifications shall constitute a firm offer which may be accepted by the City within the time specified herein.
- **20.8.** The City reserves the right to evaluate all Bids and determine the lowest Bidder on the basis of the base bid and any proposed alternates or options as detailed herein.

21. BID RESULTS:

- **21.1.** The availability of the bids on the City's eBidding system shall constitute the public announcement of the apparent low bidder. In the event that the apparent low bidder is subsequently deemed non-responsive or non-responsible, a notation of such will be made on the eBidding system. The new ranking and apparent low bidder will be adjusted accordingly.
- **21.2.** To obtain the bid results, view the results on the City's web site, or request the results by U.S. mail and provide a self-addressed, stamped envelope. If requesting by mail, be sure to reference the bid name and number. The bid tabulations will be mailed to you upon their completion. The results will not be given over the telephone.

22. THE CONTRACT:

- **22.1.** The Bidder to whom award is made shall execute a written contract with the City of San Diego and furnish good and approved bonds and insurance certificates specified by the City within 14 days after receipt by Bidder of a form of contract for execution unless an extension of time is granted to the Bidder in writing.
- **22.2.** If the Bidder takes longer than 14 days to fulfill these requirements, then the additional time taken shall be added to the Bid guarantee. The Contract shall be made in the form adopted by the City, which includes the provision that no claim or suit whatsoever shall be made or brought by Contractor against any officer, agent, or employee of the City for or on account of anything done or omitted to be done in connection with this contract, nor shall any such officer, agent, or employee be liable hereunder.
- **22.3.** If the Bidder to whom the award is made fails to enter into the contract as herein provided, the award may be annulled and the Bidder's Guarantee of Good Faith will be subject to forfeiture. An award may be made to the next lowest responsible and reliable Bidder who shall fulfill every stipulation embraced herein as if it were the party to whom the first award was made.
- **22.4.** Pursuant to the San Diego City Charter section 94, the City may only award a public works contract to the lowest responsible and reliable Bidder. The City will require the Apparent Low Bidder to (i) submit information to determine the Bidder's responsibility and reliability, (ii) execute the Contract in form provided by the City, and (iii) furnish good and approved bonds and insurance certificates specified by the City within 14

Days, unless otherwise approved by the City, in writing after the Bidder receives notification from the City, designating the Bidder as the Apparent Low Bidder and formally requesting the above mentioned items.

- **22.5.** The award of the Contract is contingent upon the satisfactory completion of the abovementioned items and becomes effective upon the signing of the Contract by the Mayor or designee and approval as to form by the City Attorney's Office. If the Apparent Low Bidder does not execute the Contract or submit required documents and information, the City may award the Contract to the next lowest responsible and reliable Bidder who shall fulfill every condition precedent to award. A corporation designated as the Apparent Low Bidder shall furnish evidence of its corporate existence and evidence that the officer signing the Contract and bond for the corporation is duly authorized to do so.
- **23. EXAMINATION OF PLANS, SPECIFICATIONS, AND SITE OF WORK:** The Bidder shall examine carefully the Project Site, the Plans and Specifications, other materials as described in the Special Provisions, Section 3-9, "TECHNICAL STUDIES AND SUBSURFACE DATA", and the proposal forms (e.g., Bidding Documents). The submission of a Bid shall be conclusive evidence that the Bidder has investigated and is satisfied as to the conditions to be encountered, as to the character, quality, and scope of Work, the quantities of materials to be furnished, and as to the requirements of the Bidding Documents Proposal, Plans, and Specifications.
- **24. CITY STANDARD PROVISIONS:** This contract is subject to the following standard provisions. See The WHITEBOOK for details.
 - **24.1.** The City of San Diego Resolution No. R-277952 adopted on May 20, 1991 for a Drug-Free Workplace.
 - **24.2.** The City of San Diego Resolution No. R-282153 adopted on June 14, 1993 related to the Americans with Disabilities Act.
 - **24.3.** The City of San Diego Municipal Code §22.3004 for Contractor Standards.
 - **24.4.** The City of San Diego's Labor Compliance Program and the State of California Labor Code §§1771.5(b) and 1776.
 - **24.5.** Sections 1777.5, 1777.6, and 1777.7 of the State of California Labor Code concerning the employment of apprentices by contractors and subcontractors performing public works contracts.
 - **24.6.** The City's Equal Benefits Ordinance (EBO), Chapter 2, Article 2, Division 43 of The San Diego Municipal Code (SDMC).
 - **24.7.** The City's Information Security Policy (ISP) as defined in the City's Administrative Regulation 90.63.

25. PRE-AWARD ACTIVITIES:

- **25.1.** The contractor selected by the City to execute a contract for this Work shall submit the required documentation as specified in the herein and in the Notice of Award. Failure to provide the information as specified may result in the Bid being rejected as **non-responsive**.
- **25.2.** The decision that bid is non-responsive for failure to provide the information required within the time specified shall be at the sole discretion of the City.

PERFORMANCE BOND, LABOR AND MATERIALMEN'S BOND

FAITHFUL PERFORMANCE BOND AND LABOR AND MATERIALMEN'S BOND:

<u>Superior Ready Mix Concrete, L.P.</u>, a corporation, as principal, and <u>Nationwide Mutual Insurance Company</u>, a corporation authorized to do business in the State of California, as Surety, hereby obligate themselves, their successors and assigns, jointly and severally, to The City of San Diego a municipal corporation in the sum of for the faithful performance of the annexed contract, and in the sum of Ten Million Eight Hundred Forty-Four Thousand Seven Hundred Fifteen Dollars and Zero Cents (\$10,844,715.00) annexed contract, and in the sum of Ten Million Eight Hundred Forty-Four Thousand Seven Hundred Fifteen Dollars and Zero Cents (\$10,844,715.00) for the benefit of laborers and materialmen designated below.

Conditions:

If the Principal shall faithfully perform the annexed contract with the City of San Diego, California, then the obligation herein with respect to a faithful performance shall be void; otherwise it shall remain in full force.

If the Principal shall promptly pay all persons, firms and corporations furnishing materials for or performing labor in the execution of this contract, and shall pay all amounts due under the California Unemployment Insurance Act then the obligation herein with respect to laborers and materialmen shall be void; otherwise it shall remain in full force.

The obligation herein with respect to laborers and materialmen shall inure to the benefit of all persons, firms and corporations entitled to file claims under the provisions of Article 2. Claimants, (iii) public works of improvement commencing with Civil Code Section 9100 of the Civil Code of the State of California.

Changes in the terms of the annexed contract or specifications accompanying same or referred to therein shall not affect the Surety's obligation on this bond, and the Surety hereby waives notice of same.

PERFORMANCE BOND, LABOR AND MATERIALMEN'S BOND (continued)

The Surety shall pay reasonable attorney's fees should suit be brought to enforce the provisions of this bond.

Dated	December 5, 2019	
The part of the local section of the	<u>Ny fite ana amin'ny kaodim-paositra dia kaominina dia kaomin</u>	
Approved as to	o Form	Superior Ready Mix Concrete, L.P.
يويين يجميع تطامل		Principal
		By Contraction
		Arnold VeldKamp, Secretary Printed Name of Person Signing for Principal
Mara W. Ellíott	, City Attorney	
By Ky4	-74-	Nationwide Mutual Insurance Company
	Y City Attorney	Surety
\bigcirc)	By X the y the
		Stephen G.Vsahker, Attorney-in-fact
Approved:		7777 Alvarado Rd, Suite 201
Approved.		Local Address of Surety
By		La Mesa, CA 91942
	James Nagelvoort	Local Address (City, State) of Surety
1 and 100	Director	
Publ	lic Works Department	
		800-822-3666
		Local Telephone No. of Surety

Bond No.____Bd 764569

Asphalt Resurfacing Group 1702 Performance and Payment Bonds (Rev. Mar. 2019) 20 | Page

A notary public or other officer completing this certificate verifies only the identity of the individual who signed the document to which this certificate is attached, and not the truthfulness, accuracy, or validity of that document.

ACKNOWLEDGMENT

State of California County of San Diego

On <u>December 5, 2019</u> before me, <u>Josh Brandon Severson</u>, Notary Public, personally appeared <u>Stephen G. Sanker</u> who proved to me on the basis of satisfactory evidence to be the person(s) whose name(s) is/are subscribed to the within instrument and acknowledged to me that he/she/they executed the same in his/her/their authorized capacity(ies), and that by his/her/their signature(s) on the instrument the person(s) or the entity upon behalf of which the person(s) acted, executed the instrument.

I certify under PENALTY OF PERJURY under the laws of the State of California that the foregoing paragraph is true and correct.

JOSH BRANDON SEVERSON Notary Public - California San Diego County Commission # 2255910 My Comm. Expires Aug 26, 2022

WITNESS my hand and official seal.

Power of Attorney

KNOW ALL MEN BY THESE PRESENTS THAT:

Nationwide Mutual Insurance Company, an Ohio corporation

hereinafter referred to severally as the "Company" and collectively as "the Companies" does hereby make, constitute and appoint:

Josh Severson

Stephen G. Sanker La Mesa, CA

each in their individual capacity, its true and lawful attorney-in-fact, with full power and authority to sign, seal, and execute on its behalf any and all bonds and undertakings, and other obligatory instruments of similar nature, in penalties not exceeding the sum of

Twenty Million and 00/100

\$20,000.000

and to bind the Company thereby, as fully and to the same extent as if such instruments were signed by the duly authorized officers of the Company; and all acts of said Attorney pursuant to the authority given are hereby ratified and confirmed.

This power of attorney is made and executed pursuant to and by authority of the following resolution duly adopted by the board of directors of the Company:

"RESOLVED, that the president, or any vice president be, and each hereby is, authorized and empowered to appoint attorneys-in-fact of the Company, and to authorize them to execute and deliver on behalf of the Company any and all bonds, forms, applications, memorandums, undertakings, recognizances, transfers, contracts of indemnity, policies, contracts guaranteeing the fidelity of persons holding positions of public or private trust, and other writings obligatory in nature that the business of the Company may require; and to modify or revoke, with or without cause, any such appointment or authority; provided, however, that the authority granted hereby shall in no way limit the authority of other duly authorized agents to sign and countersign any of said documents on behalf of the Company,'

"RESOLVED FURTHER, that such attorneys-in-fact shall have full power and authority to execute and deliver any and all such documents and to bind the Company subject to the terms and limitations of the power of attorney issued to them, and to affix the seal of the Company thereto; provided, however, that said seal shall not be necessary for the validity of any such documents."

This power of attorney is signed and sealed under and by the following bylaws duly adopted by the board of directors of the Company.

Execution of Instruments. Any vice president, any assistant secretary or any assistant treasurer shall have the power and authority to sign or attest all approved documents, instruments, contracts, or other papers in connection with the operation of the business of the company in addition to the chairman of the board, the chief executive officer, president, treasurer or secretary; provided, however, the signature of any of them may be printed, engraved, or stamped on any approved document, contract, instrument, or other papers of the Company.

IN WITNESS WHEREOF, the Company has caused this instrument to be sealed and duly attested by the signature of its officer the 27th day of February, 2019.

Antonio C. Albanese, Vice President of Nationwide Mutual Insurance Company



STATE OF NEW YORK, COUNTY OF NEW YORK: ss

On this 27th day of February, 2019, before me came the above-named officer for the Company aforesaid, to me personally known to be the officer described in and who executed the preceding instrument, and he acknowledged the execution of the same, and being by me duly sworn, deposes and says, that he is the officer of the Company aforesaid, that the seal affixed hereto is the corporate seal of said Company, and the said corporate seal and his signature were duly affixed and subscribed to said instrument by the authority and direction of said Company.

Suzanne C. Delio Notary Public, State of New York No. 02DE6126649 Qualified in Westchester County nission Expires September 16, 2021

Suzanne .. hlelio Notary Public My Commission Expires otember 16, 2021

CERTIFICATE

I, Laura B. Guy, Assistant Secretary of the Company, do hereby certify that the foregoing is a full, true and correct copy of the original power of attorney issued by the Company; that the resolution included therein is a true and correct transcript from the minutes of the meetings of the boards of directors and the same has not been revoked or amended in any manner; that said Antonio C. Albanese was on the date of the execution of the foregoing power of attorney the duly elected officer of the Company, and the corporate seal and his signature as officer were duly affixed and subscribed to the said instrument by the authority of said board of directors; and the foregoing power of attorney is still in full force and effect.

IN WITNESS WHEREOF, I have hereunto subscribed my name as Assistant Secretary, and affixed the corporate seal of said Company this ____5th___ day of December 2019

Kaura B. Gry Assistant Secretary

ACKNOWLEDGMENT

A notary public or other officer completing this certificate verifies only the identity of the individual who signed the document to which this certificate is attached, and not the truthfulness, accuracy, or validity of that document.

State of California County of San Diego

On <u>December 6, 2019</u> before me, <u>Michele M. Stubbs, Notary Public</u>, personally appeared <u>Arnold Veldkamp</u>, who proved to me on the basis of satisfactory evidence to be the person whose name is subscribed to the within instrument and acknowledged to me that he executed the same in his authorized capacity, and that by his signature on the instrument the person, or the entity upon behalf of which the person acted, executed the instrument.

I certify under PENALTY OF PERJURY under the laws of the State of California that the foregoing paragraph is true and correct.



WITNESS my hand and official seal.

Michele M St

ATTACHMENTS

ATTACHMENT A

SCOPE OF WORK

SCOPE OF WORK

- 1. SCOPE OF WORK: Work will involve furnishing all labor, materials, equipment, services, quality assurance and construction including but not limited to grinding, cold milling, hauling and disposal of the existing asphalt and concrete and installation of new pavement, excavation for pavement base repair, raising appurtenances and survey monuments to grade, night work, reconstructing survey monument boxes, sweeping, installation of curb ramps to meet ADA requirements, curb and gutter removal and replacement, residential and commercial driveway replacement, curb outlet Type A replacement, relocation of pedestrian push buttons, installation of new pedestrian push buttons, installation of new pedestrian push buttons, record barriers, tree removal, weed abatement, weed spraying, replacing traffic striping/markings/markers/devices, replacing vehicle detector loops and stubs, traffic control drawings and permits, storm drain inlet protection, and installation of inlet markers for various streets throughout the City.
- 2. LOCATION OF WORK: The location of the Work is as follows:

See Appendix E, P

3. CONTRACT TIME: The Contract Time for completion of the Work, including the Plant Establishment Period, shall be **210 Working Days.**

ATTACHMENT B

RESERVED

ATTACHMENT C

RESERVED

ATTACHMENT D

PREVAILING WAGE

PREVAILING WAGE

- 1. **PREVAILING WAGE RATES:** Pursuant to San Diego Municipal Code section 22.3019, construction, alteration, demolition, repair and maintenance work performed under this Contract is subject to State prevailing wage laws. For construction work performed under this Contract cumulatively exceeding \$25,000 and for alteration, demolition, repair and maintenance work performed under this Contract cumulatively exceeding \$15,000, the Contractor and its subcontractors shall comply with State prevailing wage laws including, but not limited to, the requirements listed below.
 - **1.1. Compliance with Prevailing Wage Requirements.** Pursuant to sections 1720 through 1861 of the California Labor Code, the Contractor and its subcontractors shall ensure that all workers who perform work under this Contract are paid not less than the prevailing rate of per diem wages as determined by the Director of the California Department of Industrial Relations (DIR). This includes work performed during the design and preconstruction phases of construction including, but not limited to, inspection and land surveying work.
 - **1.1.1.** Copies of such prevailing rate of per diem wages are on file at the City and are available for inspection to any interested party on request. Copies of the prevailing rate of per diem wages also may be found at http://www.dir.ca.gov/OPRL/DPreWageDetermination.htm. Contractor and its subcontractors shall post a copy of the prevailing rate of per diem wages determination at each job site and shall make them available to any interested party upon request.
 - **1.1.2.** The wage rates determined by the DIR refer to expiration dates. If the published wage rate does not refer to a predetermined wage rate to be paid after the expiration date, then the published rate of wage shall be in effect for the life of this Contract. If the published wage rate refers to a predetermined wage rate to become effective upon expiration of the published wage rate and the predetermined wage rate is on file with the DIR, such predetermined wage rate shall become effective on the date following the expiration date and shall apply to this Contract in the same manner as if it had been published in said publication. If the predetermined wage rate refers to one or more additional expiration dates with additional predetermined wage rates, which expiration date of the previous wage rate. If the last of such predetermined wage rates expires during the life of this Contract, such wage rate shall apply to the balance of the Contract.
 - **1.2. Penalties for Violations.** Contractor and its subcontractors shall comply with California Labor Code section 1775 in the event a worker is paid less than the prevailing wage rate for the work or craft in which the worker is employed. This shall be in addition to any other applicable penalties allowed under Labor Code sections 1720 1861.

- **1.3. Payroll Records.** Contractor and its subcontractors shall comply with California Labor Code section 1776, which generally requires keeping accurate payroll records, verifying and certifying payroll records, and making them available for inspection. Contractor shall require its subcontractors to also comply with section 1776. Contractor and its subcontractors shall submit weekly certified payroll records online via the City's web-based Labor Compliance Program. Contractor is responsible for ensuring its subcontractors submit certified payroll records to the City.
 - **1.3.1.** Contractor and their subcontractors shall also furnish records specified in Labor Code section 1776 directly to the Labor Commissioner in the manner required by Labor Code section 1771.4.
- **1.4. Apprentices.** Contractor and its subcontractors shall comply with California Labor Code sections 1777.5, 1777.6 and 1777.7 concerning the employment and wages of apprentices. Contractor is held responsible for the compliance of their subcontractors with sections 1777.5, 1777.6 and 1777.7.
- **1.5. Working Hours.** Contractor and their subcontractors shall comply with California Labor Code sections 1810 through 1815, including but not limited to: (i) restrict working hours on public works contracts to eight hours a day and forty hours a week, unless all hours worked in excess of 8 hours per day are compensated at not less than 1½ times the basic rate of pay; and (ii) specify penalties to be imposed on contractors and subcontractors of \$25 per worker per day for each day the worker works more than 8 hours per day and 40 hours per week in violation of California Labor Code sections1810 through 1815.
- **1.6. Required Provisions for Subcontracts.** Contractor shall include at a minimum a copy of the following provisions in any contract they enter into with a subcontractor: California Labor Code sections 1771, 1771.1, 1775, 1776, 1777.5, 1810, 1813, 1815, 1860 and 1861.
- **1.7. Labor Code Section 1861 Certification.** Contractor in accordance with California Labor Code section 3700 is required to secure the payment of compensation of its employees and by signing this Contract, Contractor certifies that "I am aware of the provisions of Section 3700 of the California Labor Code which require every employer to be insured against liability for workers' compensation or to undertake self-insurance in accordance with the provisions of that code, and I will comply with such provisions before commencing the performance of the work of this Contract."
- **1.8.** Labor Compliance Program. The City has its own Labor Compliance Program authorized in August 2011 by the DIR. The City will withhold contract payments when payroll records are delinquent or deemed inadequate by the City or other governmental entity, or it has been established after an investigation by the City or other governmental entity that underpayment(s) have occurred. For questions or assistance, please contact the City of San Diego's Prevailing Wage Unit at 858-627-3200.

- **1.9. Contractor and Subcontractor Registration Requirements.** This project is subject to compliance monitoring and enforcement by the DIR. A contractor or subcontractor shall not be qualified to bid on, be listed in a bid or proposal, subject to the requirements of section 4104 of the Public Contract Code, or engage in the performance of any contract for public work, unless currently registered and qualified to perform public work pursuant to Labor Code section 1725.5 It is not a violation of this section for an unregistered contractor to submit a bid that is authorized by Section 7029.1 of the Business and Professions code or by Section 10164 or 20103.5 of the Public Contract Code, provided the contractor is registered to perform public work pursuant to Section 1725.5 at the time the contract is awarded.
 - **1.9.1.** A Contractor's inadvertent error in listing a subcontractor who is not registered pursuant to Labor Code section 1725.5 in response to a solicitation shall not be grounds for filing a bid protest or grounds for considering the bid non-responsive provided that any of the following apply: (1) the subcontractor is registered prior to bid opening; (2) within twenty-four hours after the bid opening, the subcontractor is registered and has paid the penalty registration fee specified in Labor Code section 1725.5; or (3) the subcontractor is replaced by another registered subcontractor pursuant to Public Contract Code section 4107.
 - **1.9.2.** By submitting a bid or proposal to the City, Contractor is certifying that he or she has verified that all subcontractors used on this public work project are registered with the DIR in compliance with Labor Code sections 1771.1 and 1725.5, and Contractor shall provide proof of registration for themselves and all listed subcontractors to the City at the time of bid or proposal due date or upon request.
- **1.10. Stop Order.** For Contractor or its subcontractors engaging in the performance of any public work contract without having been registered in violation of Labor Code sections 1725.5 or 1771.1, the Labor Commissioner shall issue and serve a stop order prohibiting the use of the unregistered contractors or unregistered subcontractor(s) on ALL public works until the unregistered contractor or unregistered subcontractor(s) is registered. Failure to observe a stop order is a misdemeanor.
- **1.11. List of all Subcontractors.** The Contractor shall provide the list of subcontractors (regardless of tier), along with their DIR registration numbers, utilized on this Contract prior to any work being performed; and the Contractor shall provide a complete list of all subcontractors with each invoice. Additionally, Contractor shall provide the City with a complete list of all subcontractors (regardless of tier) utilized on this contract within ten working days of the completion of the contract, along with their DIR registration numbers. The City shall withhold final payment to Construction Management Professional until at least thirty (30) days after this information is provided to the City.
- **1.12. Exemptions for Small Projects.** There are limited exemptions for installation, alteration, demolition, or repair work done on projects of \$25,000 or less. The Contractor shall still comply with Labor Code sections 1720 et. seq. The only recognized exemptions are listed below:

- **1.12.1.** Registration. The Contractor will not be required to register with the DIR for small projects. (Labor Code section 1771.1).
- **1.12.2.** Certified Payroll Records. The records required in Labor Code section 1776 shall be required to be kept and submitted to the City of San Diego, but will not be required to be submitted online with the DIR directly. The Contractor will need to keep those records for at least three years following the completion of the Contract. (Labor Code section 1771.4).
- **1.12.3.** List of all Subcontractors. The Contractor shall not be required to hire only registered subcontractors and is exempt from submitting the list of all subcontractors that is required in section 1.11 above. (Labor code section 1773.3).

ATTACHMENT E

SUPPLEMENTARY SPECIAL PROVISIONS

SUPPLEMENTARY SPECIAL PROVISIONS

The following Supplementary Special Provisions (SSP) modifies the following documents:

- 1. The **2018 Edition** of the Standard Specifications for Public Works Construction (The "GREENBOOK").
- 2. The **2018 Edition** of the City of San Diego Standard Specifications for Public Works Construction (The "WHITEBOOK"), including the following:
 - a) General Provisions (A) for all Construction Contracts.

SECTION 1 – GENERAL, TERMS, DEFINITIONS, ABBREVIATIONS, UNITS OF MEASURE, AND SYMBOLS

- **1-2 TERMS AND DEFINITIONS.** To the "WHITEBOOK", item 54, "Normal Working Hours", ADD the following:
 - 43. **Field Order** A Field Order is a written agreement by the Engineer to compensate you for Work items in accordance with 2-8, "EXTRA WORK" or 2-9, "CHANGED CONDITIONS". A Field Order does not change the Contract Price, Contract Time, or the scope intent of the Contract.
 - 56. **Notice of Completion (NOC)** A document recorded with the County of San Diego to signify that the Contract Work has been completed and accepted by the City.
 - 69. **Punchlist** A list of items of Work or corrections generated after a Walk-through that is conducted when you consider that the Work and Services are complete, and as verified by the Owner. The Punchlist may be completed in phases if defined in the Contract.
 - 102. **Walk-through** The procedure the City uses to evaluate the status of the Project or the phase of the Project and to generate a Punchlist prior to Acceptance.

To the "WHITEBOOK", item 54, "Normal Working Hours", ADD the following:

The Normal Working Hours are 7:30 AM to 3:30 PM.

To the "WHITEBOOK", ADD the following:

- 108. **Substantial Completion** When all Contract Work is deemed complete by the Contractor in writing, and as verified by the Owner. Substantial Completion may be completed in phases if defined in the Contract.
- 109. **Acceptance of Work** When all of the Contract work is deemed officially complete, including all Punchlist items, by the Owner.

110. **Occupancy** – When the Owner deems a building is ready for use, the Owner will issue a certificate of Occupancy in writing.

SECTION 2 – SCOPE OF THE WORK

2-7 CHANGES INITIATED BY THE AGENCY.

- **2-7.1 General.** To the "WHITEBOOK", DELETE in its entirety and SUBSTITUTE with the following:
 - 1. The Engineer may substitute specific sites for asphalt overlay or slurry seal due to the utility of construction conflicts or urgent community needs. The Engineer will adjust the location list provided in the Contract Documents as needed.
 - 2. The location list provided by the City in the Contract Documents will be adjusted by the City as needed to match the Bid quantities at no additional cost to the City.
 - 3. The Bid quantities are for estimating purposes only and will vary due to continued deterioration of the streets, such as streets quantified as having no tons of AC repair, may in fact need AC repair (see 301-1.6)

SECTION 3 – CONTROL OF THE WORK

- **3-2 SELF-PERFORMANCE.** To the "GREENBOOK", DELETE in its entirety and SUBSTITUTE with the following:
 - 1. You shall perform, with your own organization, Contract Work amounting to at least 50% of the base Bid.
- **3-8.7 Contractor's Quality Control Plan (QCP).** To the "WHITEBOOK", ADD the following:
 - 7. The establishment and implementation of a Quality Control Plan (QCP), as defined in the standard specifications, shall be required for this Contract. See example in **Appendix G**, Contractor's Daily Quality Control Inspection Report.
- **3-8.7.1 QCP Submittal.** To the "WHITEBOOK", item 2, DELETE in its entirety and SUBSTITUTE with the following:
 - 2. The QCP shall be organized to address, at a minimum, the following items:
 - a) Quality Control Administrator
 - b) Surface preparation and paving schedule
 - c) Inspection and documentation requirements (Daily Quality Control Inspection Report)
 - d) Material quality control testing plan
 - e) Documentation of quality control activities

- f) Procedures for corrective action when quality control and/or acceptance criteria are not met
- g) If paving Work will be in areas prone to shade, provide curing time of product
- **3-8.7.4 Documentation.** To the "WHITEBOOK", item 3, section "a", subsection "viii", DELETE in its entirety and SUBSTITUTE with the following:
 - viii. Documentation that the following have been verified to be in compliance:
 - Proper storage of materials and equipment.
 - Proper operation of all equipment.
 - Adherence to plans and technical specifications.
 - Review of quality control tests.
 - Safety inspection.
 - Mixing properties of products against the approved submittal limits.

3-9 TECHNICAL STUDIES AND SUBSURFACE DATA. To the "WHITEBOOK", ADD the following:

- 5. In preparation of the Contract Documents, the designer has relied upon the following reports of explorations and tests at the Work Site:
 - a) Asphalt Resurfacing Group 1702 Pavement Core Sample Results for Select Street. See **Appendix Q**, Pavement Core Sample Results for Select Streets.

3-12.1 General. To the "WHITEBOOK", ADD the following:

- 2. You shall provide a PM-10 certified self-loading motorized street sweeper equipped with a functional water spray system for this project.
- 3. You shall sweep all paved areas within the Work site and all paved haul routes as specified below:
 - a) Every Friday on a weekly basis.
 - b) 1 Working Day prior to each rain event.
 - c) As directed by the Engineer.

If these requirements would require you to sweep on a Holiday or Weekend, then you shall sweep the next available Working Day prior to that Holiday or Weekend.

- **3-13.1 Completion.** To the "GREENBOOK", DELETE in its entirety and SUBSTITUTE with the following:
 - 1. You shall submit a written assertion that the Work has been completed and is ready for Owner Acceptance. If, in the Engineer's judgment, the

Work has been completed in accordance with the Contract Documents, the Engineer will set forth in writing the date the Work was completed. This will be the date that you are relieved from responsibility to protect and maintain the Work and to which liquidated damages will be computed.

- 2. Substantial Completion, in accordance with 3-13.1.1, "Requirements Before Requesting Substantial Completion", shall be completed in phases. The phases for substantial completion shall be defined in the schedule as approved by the Engineer.
- **3-13.1.1 Requirements Before Requesting a Walk-through.** To the "WHITEBOOK", DELETE in its entirety and SUBSTITUTE with the following:

3-13.1.1 Requirements Before Requesting Substantial Completion.

- 1. The following items are required prior to requesting a Substantial Completion:
 - a) Remove temporary facilities from the Site.
 - b) Thoroughly cleaning the Site and removing all mark outs and construction staking.
 - c) Provide completed and signed Red-lines in accordance with 3-7.3 "Redlines and Record Documents".
 - d) Provide all material and equipment maintenance and operation instructions and/or manuals.
 - e) Provide all tools which are permanent parts of the equipment installed in the Project.
 - f) Provide and properly identify all keys for construction and all keys for permanent Work.
 - g) Provide all final Special Inspection reports required by the applicable building Code.
 - h) Provide all items specified to be supplied as extra stock. Wrap, seal, or place in a container all items as necessary to allow for storage by the City for future use. Verify the specified quantities.
 - i) Ensure that all specified EOCP and certified wage rate documentations covering the Contract Time have been submitted.
 - j) Provide the spare parts for the proposed irrigation system as specified in the Special Provisions.
 - k) If the Work includes sewer and storm drain installations, the inspection shall include televising in accordance with 306-18, "VIDEO INSPECTION".
 - If the Work includes a Plant Establishment Period, Work in accordance with 801-6, "MAINTENANCE AND PLANT ESTABLISHMENT" shall be completed prior to requesting Substantial Completion, unless approved otherwise by the Owner.

- m) Notify the Engineer to arrange a final inspection of permanent BMPs installed.
- 2. Complete Intermediate Project Walk-through and Punchlist procedure for all phases of the project in areas as defined in the project schedule and approve by the Engineer.

ADD:

3-13.1.2 Walk-through and Punchlist Procedure. To the "WHITEBOOK", DELETE in its entirety.

ADD:

3-13.1.2 Intermediate Project Walk-through and Punchlist Procedure:

- 1. When you consider that the Work and Services are complete for a Project Area, notify the Engineer in writing that the Project Area is complete and request that you and the Engineer perform a Walk-through for the generation of an Area Punchlist. You shall notify the Engineer at least 7 Working Days in advance of the Walk-through.
- 2. The Engineer will first determine if the Project Area is ready for an Intermediate Project Walk-through by verifying whether you have completed all items as required by 3-13.1.1, "Requirements Before Requesting a Walk-through" for the Project Area.
- 3. The Engineer shall facilitate the Intermediate Project Walk-through.
- 4. You shall make Plans, specifications, and technical data, such as submittals and equipment manuals, test results, documentation of completed work available to the Engineer. You will not be present during the Asset Managing Department Walkthrough unless directed by the Engineer.
- 5. The Engineer will provide you with a Punchlist within an estimated 30 Working Days after the date of the Intermediate Project Walk-through and submit it to you. The City shall not provide a preliminary Project Area Punchlist.
- 6. The Engineer may require more than 30 Working Days to complete a punch list for the Intermediate Project Walk-through. No additional time or compensation will be provided for the generation of the punchlist for the intermediate project walk-through.
- 7. If the Engineer finds that the Project Area is not substantially complete as defined herein, the Engineer will terminate the Intermediate Project Walk-through and notify you in writing.
- 8. If, at any time during the Engineer's evaluation of the corrective Work required by the Project Area Punchlist, the Engineer discovers that additional corrective Work is required, the Engineer may include that corrective Work in the Project Area Punchlist. You shall remain solely responsible for the Project Site until the Project is completely operational, all Punchlist items, including Project Area

Punchlist items have been corrected, and all operation and maintenance manuals have been accepted by the City.

- 9. The Engineer shall meet with you until all Punchlist items, including Project Area Punchlist items are corrected. You shall work diligently to complete all punchlist items within 30 working days after the Engineer provides the Punchlist. If you take longer than 30 Working Days to complete the corrective Work for a Project Area, the Project Area shall be subject to re-evaluation. No additional time or compensation will be provided for the completion of the punchlist/remediation request from the Asset Managing Department.
- 10. When a comment from the walkthrough is Disputed, you shall submit in writing justification for the dispute within 15 days of receiving the punchlist.

ADD:

3-13.1.3 Walk-through and Punchlist Procedure.

- 1. You shall notify the Engineer 15 Working Days in advance of date of anticipated Substantial Completion to allow time for Engineer to schedule a Walk-through. After you complete the requirements in 3-13.1.1, "Requirements Before Requesting Substantial Completion" and when you consider that the Work is Substantially Complete, you will notify the Engineer in writing that the Project is Substantially Complete. The Engineer will review your request and determine if the Project is ready for a Walk-through, by verifying whether you have completed all items as required by 3-13.1.1, "Requirements Before Requesting Substantial Completion". Within 7 Working Days, the City will either reject your request of a Walk-through in writing or schedule a Walk-through inspection. The Engineer shall facilitate the Walk-through.
- 2. The following documents shall be provided at the time of your Walk-through request: As-Built markup, Plans, specifications, technical data such as submittals and equipment manuals, draft final payment, warranties, material certifications, bonds, guarantees, maintenance service agreements, and maintenance and operating manuals.
- 3. Written warranties, except manufacturer's standard printed warranties, shall be on a letterhead addressed to you. Warranties shall be submitted in the format described in this section, modified as approved by the City, to suit the conditions pertaining to the warranty. Lack of submitting these items will delay start of Walk-through.
- 4. The Engineer will provide you with the Punchlist within 15 Working Days after the date of the Walk-through. The City shall not provide a preliminary Punchlist.
- 5. If the Engineer finds that the Project is not Substantially Complete as defined herein, the Engineer will terminate the Walk-through and notify you in writing.
- 6. If, at any time during the Engineer's evaluation of the corrective Work required by the Punchlist, the Engineer discovers that additional corrective Work is required, the Engineer may include that corrective Work in the Punchlist.

- 7. You shall remain solely responsible for the Project Site until the Project is completely operational, all Punchlist items have been corrected, and all operation and maintenance manuals have been accepted by the City.
- 8. The Engineer shall meet with you until all Punchlist items are corrected. You shall complete the Punchlist within 30 Working Days, and Working Days will continue to be counted until Acceptance of the Project.
- 9. When a comment from the Punchlist is disputed, you shall submit in writing justification for the dispute within 15 days of receiving the punchlist.
- **3-13.2** Acceptance. To the "WHITEBOOK", DELETE in its entirety and SUBSTITUTE with the following:
 - 1. You shall provide the completed, signed, and stamped DS-563 to the Engineer prior to Acceptance.
 - 2. You shall deliver the final As-builts and final billing prior to Acceptance.
 - 3. You shall assemble and deliver to the Engineer a Final Summary Report and Affidavit of Disposal prior to Acceptance.
 - 4. Acceptance shall occur after all of the requirements contained in the Contract Documents have been fulfilled. If, in the Engineer's judgment, you have fully performed the Contract, the Engineer will recommend to the City Engineer that your performance of the Contract be accepted. You shall receive notification of Acceptance in writing from the Owner and counting of working days shall cease and Warranty begins.
 - 5. The project will not be accepted in phases.
 - 6. Retention can be released 35 Calendar Days after NOC. Submit your request for retention to the Resident Engineer and they will mail to you a "Release of Claims" form which shall be completed and returned before the retention will be released.
- **3-13.3 Warranty.** To the "WHITEBOOK", DELETE in its entirety and SUBSTITUTE with the following:
 - 1. You shall warranty and repair all defective materials and workmanship for a period of 1 year. This call back warranty period shall start on the date the Work was Accepted by the City.
 - 2. You shall warranty the Work free from all latent defects for 10 years and patent defects for a period of 4 years.
 - 3. The warranty period for specific items covered under manufacturers' or suppliers' warranties shall commence on the date they are placed into service at the direction of the Engineer in writing.
 - 4. All express warranties from Subcontractors, manufacturers', or Suppliers', of any tier, for the materials furnished and Work performed shall be assigned, in writing, to the City, and shall be delivered to the Engineer prior to the Acceptance of your performance of the Contract.

- 5. Replace or repair defective materials and workmanship in a manner satisfactory to the Engineer after notice to do so from the Engineer and within the time specified in the notice. If you fail to make such replacements or repairs within the time specified in the notice, the City may perform the replacement or repairs at your expense. If you fail to reimburse the City for the actual costs, your Surety shall be liable for the cost
- 6. Items that shall be warrantied free from defective workmanship and materials for a period longer than 1 year are as follows:

Specified Item	Minimum Warranty Period
Detectable Warning Tile Construction	3 Years of Manufacturer's Warranty
All Work Under SECTION 500 – PIPELINE REHABILITATION	3 Years
Fiber Optic Interconnect Cables	2 Years
Luminaires*	10 Years of Manufacturer's Warranty
LED Signal Modules	3 Years of Manufacturer's Warranty
Field Devices Associated with 700-6.3, "Adaptive Control Note"	See 700-6.3.9, "Warranty"

- * Provide documentation verifying that the induction luminaire models being offered for the Project are covered by the 10 year warranty.
- 7. You shall provide the City and property owner a copy of the manufacturer's warranty for private sewer pumps, including the alarm panel and all other accessories.
 - a) You shall involve the manufacturer in the installation and startup as needed to secure any extended warranty required.
 - b) Nothing in here is intended to limit any manufacturer's warranty which provides the City with greater warranty rights than set forth in this section or the Contract Documents.
 - c) The warranty shall include all components. The form of the warranty shall be approved by the Engineer in accordance with 3-13.3.2, "Warranty Format Requirements".
- 8. If, during the warranty period, any item of the Work is found to be Defective Work, you shall correct it promptly after receipt of written notice from the City to do so. The warranty period shall be extended with respect to portions of the Work corrected as part of the warranty requirements.

3-15.3 Coordination. To the "WHITEBOOK", ADD the following:

- Other adjacent City projects are scheduled for construction for the same time period in the vicinity of W Bernardo Dr at intersection with Technology Dr. See Appendix F Adjacent Project Maps for the approximate location. Coordinate the work with the adjacent projects as listed below:
 - a) B-17156 W Bernardo @ Technology Traffic Signal. RE: Fernando Lasaga: phone: 619-533-7406.

All works at this location including Curb Ramp, Pedestrian Push Buttons, Traffic Detector Loops Loops, Bus Pad and Bus Pad Landing construction to be coordinated as directed by the Engineer.

- Other adjacent City projects are scheduled for construction for the same time period in the vicinity of Santo Rd at intersection with Tierrasanta Blvd. See Appendix F Adjacent Project Maps for the approximate location. Coordinate the work with the adjacent projects as listed below:
 - a) B18181 AC Water and Sewer Group 1056 (W). PM: Elham Lofti, phone: 619-533-5212.
- Other adjacent City projects are scheduled for construction for the same time period in the vicinity of Glenroy St from Brunswick Av to Forbes Av. See Appendix F Adjacent Project Maps for the approximate location. Coordinate the work with the adjacent projects as listed below:
 - a) B17187 Pipeline Rehab AT-1 (Linda Vista Area) PM: Neda Sharara, phone: 858-627-3215, CMs: Eddy Wibowo phone: 858-627-3263.
- Other adjacent City projects are scheduled for construction for the same time period in the vicinity of Barnett Av at the intersection with Midway Dr. See Appendix F Adjacent Project Maps for the approximate location. Coordinate the work with the adjacent projects as listed below:
 - a) S12015 Pacific Beach Pipeline South (W) PM: Clemens Wassenberg tel: 858-495-7872; Roberto Vejar-Parra, phone: 619-533-5402; CM: Adam Vandervort (consultant), phone: 858-627-3200.
 - b) Permit 2258893 Private (on behalf of DSD): Mobilitie small cells wireless poles installation project at Barnett Ave; Ryan Lee: Sr. NRE Specialist <u>ryan.lee@mobilitie.com</u>; 2955 Red Hill Ave, Suite 200 Costa Mesa, CA 92626; phone: 657 261 3814, mobile: 714-757 1005.

SECTION 4 - CONTROL OF MATERIALS

4-3.6 Preapproved Materials. To the "WHITEBOOK", ADD the following:

3. You shall submit in writing a list of all products to be incorporated in the Work that are on the AML.

4-6 TRADE NAMES. To the "WHITEBOOK", ADD the following:

 You shall submit your list of proposed substitutions for an "equal" item no later than 5 Working Days after the determination of the Apparent Low Bidder and on the City's Product Submittal Form available at:

http://www.sandiego.gov/publicworks/edocref/index.shtml

SECTION 5 – LEGAL RELATIONS AND RESPONSIBILITIES

5-4 INSURANCE. To the "GREENBOOK", DELETE in its entirety and SUBSTITUTE with the following:

5-4 INSURANCE.

1. The insurance provisions herein shall not be construed to limit your indemnity obligations contained in the Contract.

5-4.1 Policies and Procedures.

- 1. You shall procure the insurance described below, at its sole cost and expense, to provide coverage against claims for loss including injuries to persons or damage to property, which may arise out of or in connection with the performance of the Work by you, your agents, representatives, officers, employees or Subcontractors.
- 2. Insurance coverage for property damage resulting from your operations is on a replacement cost valuation. The market value will not be accepted.
- 3. You shall maintain this insurance for the duration of this Contract and at all times thereafter when you are correcting, removing, or replacing Work in accordance with this Contract. Your liabilities under the Contract, e.g., your indemnity obligations, is not deemed limited to the insurance coverage required by this Contract.
- 4. The payment for insurance shall be included in the Contract Price as bid by you. Except as specifically agreed to by the City in writing, you are not entitled to any additional payment. Do not begin any Work under this Contract until you have provided and the City has approved all required insurance.
- 5. Policies of insurance shall provide that the City is entitled to 30 Days (10 Days for cancellation due to non-payment of premium) prior written notice of cancellation or non-renewal of the policy. Maintenance of specified insurance coverage is a material element of the Contract. Your failure to maintain or renew coverage or to provide evidence of renewal during the term of the Contract may be treated by the City as a material breach of the Contract.

5-4.2 Types of Insurance.

5-4.2.1 Commercial General Liability Insurance.

1. Commercial General Liability Insurance shall be written on the current version of the ISO Occurrence form CG 00 01 07 98 or an equivalent form providing coverage at least as broad.

- 2. The policy shall cover liability arising from premises and operations, XCU (explosions, underground, and collapse), independent contractors, products/completed operations, personal injury and advertising injury, bodily injury, property damage, and liability assumed under an insured's contract (including the tort liability of another assumed in a business contract).
- 3. There shall be no endorsement or modification limiting the scope of coverage for either "insured vs. insured" claims or contractual liability. You shall maintain the same or equivalent insurance for at least 10 years following completion of the Work.
- 4. All costs of defense shall be outside the policy limits. Policy coverage shall be in liability limits of not less than the following:

General Annual Aggregate Limit	Limits of Liability
Other than Products/Completed Operations	\$2,000,000
Products/Completed Operations Aggregate Limit	\$2,000,000
Personal Injury Limit	\$1,000,000
Each Occurrence	\$1,000,000

5-4.2.2 Commercial Automobile Liability Insurance.

- 1. You shall provide a policy or policies of Commercial Automobile Liability Insurance written on the current version of the ISO form CA 00 01 12 90 or later version or equivalent form providing coverage at least as broad in the amount of \$1,000,000 combined single limit per accident, covering bodily injury and property damage for owned, non-owned, and hired automobiles ("Any Auto").
- 2. All costs of defense shall be outside the limits of the policy.
- 5-4.3 Rating Requirements. Except for the State Compensation Insurance Fund, all insurance required by this Contract as described herein shall be carried only by responsible insurance companies with a rating of, or equivalent to, at least "A-, VI" by A.M. Best Company, that are authorized by the California Insurance Commissioner to do business in the State, and that have been approved by the City.
- **5-4.3.1 Non-Admitted Carriers.** The City will accept insurance provided by non-admitted, "surplus lines" carriers only if the carrier is authorized to do business in the State and is included on the List of Approved Surplus Lines Insurers (LASLI list).

All policies of insurance carried by non-admitted carriers shall be subject to all of the requirements for policies of insurance provided by admitted carriers described herein.

5-4.4 Evidence of Insurance. Furnish to the City documents e.g., certificates of insurance and endorsements evidencing the insurance required herein, and furnish renewal documentation prior to expiration of this insurance. Each required document shall be signed by the insurer or a person authorized by the insurer to bind coverage on its behalf. We reserve the right to require complete, certified copies of all insurance policies required herein.

5-4.5 Policy Endorsements.

5-4.5.1 Commercial General Liability Insurance.

5-4.5.1.1 Additional Insured.

- 1. You shall provide at your expense policy endorsement written on the current version of the ISO Occurrence form CG 20 10 11 85 or an equivalent form providing coverage at least as broad.
- 2. To the fullest extent allowed by law e.g., California Insurance Code §11580.04, the policy shall be endorsed to include the City and its respective elected officials, officers, employees, agents, and representatives as additional insured.
- 3. The additional insured coverage for projects for which the Engineer's Estimate is \$1,000,000 or more shall include liability arising out of:
 - a) Ongoing operations performed by you or on your behalf,
 - b) your products,
 - c) your Work, e.g., your completed operations performed by you or on your behalf, or
 - d) premises owned, leased, controlled, or used by you.
- 4. The additional insured coverage for projects for which the Engineer's Estimate is less than \$1,000,000 shall include liability arising out of:
 - a) Ongoing operations performed by you or on your behalf,
 - b) your products, or
 - c) premises owned, leased, controlled, or used by you.
- **5-4.5.1.2 Primary and Non-Contributory Coverage.** The policy shall be endorsed to provide that the coverage with respect to operations, including the completed operations, if appropriate, of the Named Insured is primary to any insurance or self-insurance of the City and its elected officials, officers, employees, agents and representatives. Further, it shall provide that any insurance maintained by the City and its elected officials, officers, employees, agents shall be in excess of your insurance and shall not contribute to it.
- **5-4.5.1.3 Project General Aggregate Limit.** The policy or policies shall be endorsed to provide a Designated Construction Project General Aggregate Limit that will apply only to the Work. Only claims payments which arise from the Work shall reduce the Designated Construction Project General Aggregate Limit. The Designated Construction Project General Aggregate Limit to the aggregate limit provided for the products-completed operations hazard.

5-4.5.2 Commercial Automobile Liability Insurance.

5-4.5.2.1 Additional Insured. Unless the policy or policies of Commercial Auto Liability Insurance are written on an ISO form CA 00 01 12 90 or a later version of this form or equivalent form providing coverage at least as broad, the policy shall be endorsed to

include the City and its respective elected officials, officers, employees, agents, and representatives as additional insured, with respect to liability arising out of automobiles owned, leased, hired or borrowed by you or on your behalf. This endorsement is limited to the obligations permitted by California Insurance Code \$11580.04.

- **5-4.6 Deductibles and Self-Insured Retentions.** You shall pay for all deductibles and self-insured retentions. You shall disclose deductibles and self-insured retentions to the City at the time the evidence of insurance is provided.
- **5-4.7 Reservation of Rights.** The City reserves the right, from time to time, to review your insurance coverage, limits, deductibles and self-insured retentions to determine if they are acceptable to the City. The City will reimburse you, without overhead, profit, or any other markup, for the cost of additional premium for any coverage requested by the Engineer but not required by this Contract.
- **5-4.8** Notice of Changes to Insurance. You shall notify the City 30 Days prior to any material change to the policies of insurance provided under this Contract.
- **5-4.9 Excess Insurance.** Policies providing excess coverage shall follow the form of the primary policy or policies e.g., all endorsements.

5-4.10 Architects and Engineers Professional Insurance (Errors and Omissions Insurance).

- 1. For Contracts with required engineering services (e.g., <u>Design-Build</u>, preparation of engineered Traffic Control Plans (TCP), and etc) by you, you shall keep or require all of your employees or Subcontractors, who provide professional engineering services under this contract, Professional Liability coverage with a limit of **\$1,000,000** per claim and **\$2,000,000** annual aggregate in full force and effect.
- 2. You shall ensure the following:
 - a) The policy retroactive date is on or before the date of commencement of the Project.
 - b) The policy will be maintained in force for a period of 3 years after completion of the Project or termination of this Contract, whichever occurs last. You agree that for the time period specified above, there will be no changes or endorsements to the policy that affect the specified coverage.
- 3. If professional engineering services are to be provided solely by the Subcontractor, you shall:
 - a) Certify this to the City in writing and
 - b) Agree in writing to require the Subcontractor to procure Professional Liability coverage in accordance with the requirements set forth above.

5-4.11 Workers' Compensation Insurance and Employers Liability Insurance.

- 1. In accordance with the provisions of §3700 of the California Labor Code, you shall provide at your expense Workers' Compensation Insurance and Employers Liability Insurance to protect you against all claims under applicable state workers compensation laws. The City, its elected officials, and employees will not be responsible for any claims in law or equity occasioned by your failure to comply with the requirements of this section.
- 2. Limits for this insurance shall be not less than the following:

Workers' Compensation	Statutory Employers Liability
Bodily Injury by Accident	\$1,000,000 each accident
Bodily Injury by Disease	\$1,000,000 each employee
Bodily Injury by Disease	\$1,000,000 policy limit

- 3. By signing and returning the Contract you certify that you are aware of the provisions of §3700 of the Labor Code which requires every employer to be insured against liability for worker's compensation or to undertake self-insurance in accordance with the provisions of that code and you shall comply with such provisions before commencing the Work as required by §1861 of the California Labor Code.
- **5-4.11.1 Waiver of Subrogation.** The policy or policies shall be endorsed to provide that the insurer will waive all rights of subrogation against the City and its respective elected officials, officers, employees, agents, and representatives for losses paid under the terms of the policy or policies and which arise from Work performed by the Named Insured for the City.
- **5-10.2.1 Public Notice by Contractor.** To the "WHITEBOOK", item 3, DELETE in its entirety and SUBSTITUTE with the following:
 - 3. Furnish and distribute public notices in the form of door hangers using the City's format to all occupants and/or property owners along streets:
 - a) Where Work is to be performed, you shall distribute public notices in the form of door hangers, which outlines the anticipated dates of Asphalt Resurfacing, at least Working 5 Working Days before starting construction or survey activities or impacting the community as approved by the Resident Engineer.
 - b) 72 hours in advance of the scheduled resurfacing as approved by the Engineer.
- **5-13 ELECTRONIC COMMUNICATION.** To the "WHITEBOOK", DELETE in its entirety and SUBSTITUTE with the following:
 - 1. Virtual Project Manager shall be used on this Contract.
 - 2. You shall post all communications addressed to the Engineer concerning construction including RFIs, submittals, daily logs including the Weekly Statement of Working Days (WSWD), Storm Water, and transmittals to the

Virtual Project Manager (VPM) website established for the Projects. This shall not supersede any Federal requirements.

- 3. Maintain a list of scheduled activities including planned and actual execution dates for all major construction activities and milestones defined in the approved Schedule.
- 4. Review and act on all communications addressed to you in the VPM project website.
- 5. A user's guide to the VPM system is available on the City's website and shall be provided to you at the Pre-construction Meeting. Refer to the VPM training videos and forms at the location below:

https://www.sandiego.gov/publicworks/edocref

- 6. Submit the Sensitive Information Authorization Acknowledgement Form and VPM User Agreement located in the VPM user's guide at the Pre-construction Meeting.
- **5-15.1 General.** To the "WHITEBOOK", item 10, DELETE in its entirety and SUBSTITUTE with the following:
 - 10. You shall ensure that construction staff have the required Hazardous Waste Operations and Emergency Response (HAZWOPER) certification for construction activities that have encountered flammable liquids or other hazardous substances. Construction staff shall include: City Engineers, City Laboratory Technicians, and City staff that perform onsite inspections.
 - a) If your Work encounters flammable liquids or other hazardous substances, you shall be responsible for scheduling training for all construction staff to attend and for submitting verification to the Engineer that construction staff have the required HAZWOPER certification prior to continuing that Work in that area. You shall maintain the HAZWOPER certifications annually until the construction activities triggering the requirement is complete, as approved by the Resident Engineer.

SECTION 6 - PROSECUTION AND PROGRESS OF THE WORK

- **6-1.1 Construction Schedule.** To the "WHITEBOOK", item 1, subsection "s", DELETE in its entirety and SUBSTITUTE with the following:
 - s) Submit an updated cash flow forecast with every pay request (for each Project ID or WBS number provided in the Contract) showing periodic and cumulative construction billing amounts for the duration of the Contract Time. If there has been any Extra Work since the last update, include only the approved amounts. An accurate itemized accounting of all approved work completed for all bid items and additional work including but not limited to quantities of approved work completed, identify changes from estimated values, location where work completed, and dates work completed shall accompany every pay request.

- Refer to the Sample City Invoice materials in Appendix D –
 Sample City Invoice with Cash Flow Forecast and use the format shown.
- ii. See also the "Cash Flow Forecast Example" at the location below:

https://www.sandiego.gov/publicworks/edocref

To the "WHITEBOOK", ADD the following:

- 3. The construction Schedule Shall show a breakdown of Work into Phases. The phases shall be include works within geographically common areas designated as Project Areas. The schedule shall show the division of work into Project Area. The schedule shall also include for each Phase the Intermediate Walk-through and generation of the intermediate project area punchlist and correction of punchlist items as approved by the Engineer. You shall work diligently to complete all punchlist items within 30 working days after the Engineer provides the Punchlist. No additional working days shall be added to the contract for the completion of the intermediate project area inspection.
- 4. The **90 Calendar Day** Plant Establishment Period is included in the stipulated Contract Time and shall begin with the acceptance of installation of the vegetation plan in accordance with Section 801-6, "MAINTENANCE AND PLANT ESTABLISHMENT".
- **6-1.5.2 Excusable Non-Compensable Delays.** To the "WHITEBOOK", DELETE in its entirety and SUBSTITUTE with the following:

6-1.5.2 Excusable Non-Compensable and Concurrent Delays.

- 1. The City shall only issue an extension of time for Excusable Delays that meet the requirements of 6-4.2, "Extensions of Time" for the following circumstances:
 - a) Delays resulting from Force Majeure.
 - b) Delays caused by weather.
 - c) Delays caused by changes to County, State, or Federal law.
- 2. When a non-excusable delay is concurrent with an Excusable Delay, you shall not be entitled to an extension of Contract Time for the period the non-excusable delay is concurrent with the Excusable Delay.
- 3. When an Excusable Non-Compensable Delay is concurrent with an Excusable Compensable Delay, you shall be entitled to an extension of Contract Time, but shall not be entitled to compensation for the period the Excusable Non-Compensable Delay is concurrent with the Excusable Compensable Delay.
- **6-4.2 Extensions of Time.** To the "WHITEBOOK", DELETE in its entirety and SUBSTITUTE with the following:
 - 1. The Contract Time shall not be modified except by Change Order.
 - 2. You shall notify the City in writing within **1 Working Day** after the occurrence and discovery of an event that impacts the Project Schedule.

- a) If you believe this event requires a Change Order, you shall submit a **written Change Order request with a report to** the City that explains the request for Change Order within **5 Working Days**. The Change Order request must include supporting data, a general description of the discovery, the basis for extension, and the estimated length of extension. The City may grant an extension of time, in writing, for the Change Order request if you require more time to gather and analyze data.
- 3. The Engineer shall not grant an extension of Contract Time in accordance with 6-1.5, "Excusable Delays" unless you demonstrate, through an analysis of the critical path, the following:
 - a) The event causing the delay impacted the activities along the Project's critical path.
 - b) The increases in the time to perform all or part of the Project beyond the Contract Time arose from unforeseeable causes beyond your control and without your fault or negligence and that all project float has been used.
- 4. Any modifications to the Contract Time will be incorporated into the weekly document that the Engineer issues that stipulates the Contract Time. If you do not agree with this document, submit to the Engineer for review a written protest supporting your objections to the document within **30 Calendar Days** after receipt of the statement. Your failure to file a timely protest shall constitute your acceptance of the Engineer's weekly document.
 - a) Your protest will be considered a claim for time extension and shall be subject to 2-10.1, "Claims".

ADD:

6-6.1.1 Environmental Document.

- 1. The City of San Diego has prepared a **Notice of Exemption** for Asphalt Resurfacing Group 1702, as referenced in the Contract Appendix. You shall comply with all requirements of the **Notice of Exemption** as set forth in **Appendix A.**
- 2. Compliance with the City's environmental document shall be included in the Contract Price, unless separate bid items have been provided.
- **6-6.4** Written Notice and Report. To the "WHITEBOOK", DELETE in its entirety and SUBSTITUTE with the following:
 - 1. Your failure to notify the Resident Engineer within **1 Working Day** OR provide a Change Order request within **5 Working Days** after the event, in accordance with 6-4.2, "Extensions of Time", will be considered grounds for refusal by the City to consider such request if your failure to notify prejudices the City in responding to the event.

SECTION 7 – MEASUREMENT AND PAYMENT

7-3.2 Partial and Final Payment. To the "GREENBOOK", paragraph (3), DELETE in its entirety and SUBSTITUTE with the following:

Upon commencement of the Work, an escrow account shall be established in a financial institution chosen by you and approved by the City. Documentation for an escrow payment shall have an escrow agreement signed by you, the City, and the escrow agent. From each progress payment, no less than 5% will be deducted and deposited by the City into the escrow account. Upon completion of the Contract, the City will notify the Escrow agent in writing to release the funds to you. Only the designated representative of the City shall sign the request for the release of Escrow funds.

7-3.5.1 GENERAL. To the "GREENBOOK", ADD the following:

Unit Bid prices shall not be subject to adjustment regardless of quantity used for the following Bid items:

- a) "Asphalt Pavement Repair"
- b) "Crushed Miscellaneous Base"
- c) "Historical and Contractor Stamps and Impressions"
- d) "Tree Root Pruning, Barrier and Crown Reduction"
- e) "Curb Ramp"
- f) "Pull Box"
- g) "Tree Removal and Disposal (Less Than 24-Inch Trunk Diameter)"
- h) "Tree Removal and Disposal (24-Inch Trunk Diameter and Greater)"
- i) "Traffic Detector Loop Replacement"
- j) "Pedestrian Barricade (Type A)"
- k) "Tree (15 Gallon)"
- I) "Speed Hump Remove & Replace"
- m) "Excavation for Base Repair"
- n) "Asphalt Concrete Base"
- o) "Pedestrian Push button Relocation"
- p) "New Pedestrian Push Button"
- q) "New Pedestrian Push Button Post"
- r) "Excavation for Base Repair (Unscheduled)"
- s) "Crushed Miscellaneous Base (Unscheduled)"
- t) "Raise Appurtenance to Grade (Water, Sewer)"

- u) "Adjust Survey Monument to Grade"
- v) "Reconstruct Survey Monument Box"

7-3.8 Eliminated Items. To the "GREENBOOK," DELETE in its entirety and SUBSTITUTE with the following:

- 1. Should any Bid Items, except Bid Items listed in item 2 of this section, be eliminated in its entirety, payment will be made to the Contractor for its actual costs incurred in connection with the eliminated item prior to notification in writing from the Engineer so stating its elimination.
- 2. If eliminated in their entirety, no payment will be made for actual costs incurred in connection with the following eliminated items:
 - a) "Asphalt Pavement Repair"
 - b) "Crushed Miscellaneous Base"
 - c) "Historical and Contractor Stamps and Impressions"
 - d) "Tree Root Pruning, Barrier and Crown Reduction"
 - e) "Curb Ramp"
 - f) "Pull Box"
 - g) "Tree Removal and Disposal (Less Than 24-Inch Trunk Diameter)"
 - h) "Tree Removal and Disposal (24-Inch Trunk Diameter and Greater)"
 - i) "Traffic Detector Loop Replacement"
 - j) "Pedestrian Barricade (Type A)"
 - k) "Tree (15 Gallon)"
 - I) "Speed Hump Remove & Replace"
 - m) "Excavation for Base Repair"
 - n) "Asphalt Concrete Base"
 - o) "Pedestrian Push button Relocation"
 - p) "New Pedestrian Push Button"
 - q) "New Pedestrian Push Button Post"
 - r) "Excavation for Base Repair (Unscheduled)"
 - s) "Crushed Miscellaneous Base (Unscheduled)"
 - t) "Raise Appurtenance to Grade (Water, Sewer)"
 - u) "Adjust Survey Monument to Grade"
 - v) "Reconstruct Survey Monument Box"

3. If material conforming to the Plans and Specifications is ordered for use in the eliminated items prior to the date of notification of elimination by the Engineer, and if the order for that material cannot be canceled, payment will be made to you for the actual cost of the material. In this case, the material shall become the property of the City and payment will be made to you for actual costs for any further handling. If the material is returnable, the material shall be returned and payment will be made to you for actual cost of charges made by the supplier for handling and returning the material.

Actual costs, as used herein, shall be computed on the basis of Extra Work.

- **7-3.9 Field Orders.** To the "WHITEBOOK", DELETE in its entirety and SUBSTITUTE with the following:
 - 1. If the cumulative total of Field Order items of Work does not exceed the "Field Orders" Bid Item, the City shall pay those Field Orders as shown below:

TABLE 7-3.9

Contract Price	Maximum Field Order Work Amount
Less than \$100,001	\$2,500
\$100,001 to \$1,000,000	\$5,000
\$1,000,001 to \$5,000,000	\$10,000
\$5,000,001 to \$15,000,000	\$20,000
\$15,000,001 to \$30,000,000	\$40,000
Greater than \$30,000,000	\$50,000

FIELD ORDER LIMITS

- 2. Field Order items of Work for contracts greater than \$15,000,000 will require additional approvals from the City prior to its approval by the Resident Engineer.
- 3. The City will issue a Field Order only after the City's acceptance of the cost of the field order amount.
- 4. Field Orders shall not be used to add scope or to include extensions of time related to changes in work.
- 5. If in the event there is a change related to the critical path on the project which necessitates an extension of time and the change amount is within the Field Order limits shown on Table 7-3.9, then a Field Order can be issued to compensate you for the approved costs. Any extensions of time associated with the change shall be included in a subsequent Change Order and no additional compensation shall be granted as part of the change order for the extension of time.

- 6. The unused portions of Field Orders Bid item shall revert to the City upon Acceptance.
- **7-3.11 Compensation Adjustments for Price Index Fluctuations.** To the "WHITEBOOK" ADD the following:
 - 5. This Contract is subject to the provisions of The "WHITEBOOK" for Compensation Adjustments for Price Index Fluctuations for paving asphalt.

SECTION 203 – BITUMINOUS MATERIALS

- **203-6.3.1 General.** To the "WHITEBOOK," Item 1, DELETE in its entirety and SUBSTITUTE with the following:
 - 1. You shall submit for approval, mix designs for III-C2-PG 64-10 (½ inch) (12.5 mm) and III-B3-PG 64-10 (¾ inch) (19 mm) asphalt concrete. Asphalt concrete mix designs shall be submitted to the City Materials Testing Laboratory for approval.
- **203-6.3.1 General.** To the "WHITEBOOK", ADD the following:
 - 3. Asphalt concrete for Job Mix Formula (JMF) and Mix Designs shall be Type III and shall not exceed 15% RAP.

SECTION 300 - EARTHWORK

- **300-2.8 Measurement.** To the "GREENBOOK", item c, DELETE in its entirety and SUBSTITUTE with the following:
 - c) Excavating unsuitable material as specified in the Contract Documents and as directed by the Engineer.
- **300-2.8 Measurement.** To the "GREENBOOK", ADD the following:

The areas and quantities of earth work shown on the road segments and in the appendices are given only for the Contractor's aid in planning the Work and preparing Bids.

Excavation for Base Repair shall include Earthwork operations measured as unclassified excavation that have been identified in the Contract documents, marked on the pavement, identified by the Contractor and approved the Engineer, and as specified by the Engineer.

Excavation for Base Repair (Unscheduled) shall include Earthwork operations measured as unclassified excavation that have not been identified in the Contract documents, marked on the pavement, identified by the Contractor and approved the Engineer, and as specified by the Engineer.

300-2.9 Payment. To the "GREENBOOK", DELETE in its entirety and SUBSTITUTE with the following:

Payment for all unclassified excavation will be made at the Contract Unit Price "Excavation for Base Repair" or "Excavation for Base Repair (Unscheduled)" per bank cubic yard of material removed. Payment for unclassified excavation shall include compensation for excavating, sloping, rounding tops and ends of excavations, loading, disposing of surplus material, stockpiling, and hauling it to its final location.

No additional payment shall be made for milling, grinding, saw cutting, hauling, disposal of concrete, pavement fabric, rubberized material, steel reinforcement, or any other material.

When Cold Milling is used as a method for excavation for subgrade or base repair for pavement, Cold Milling shall be included in the Contract Unit Price for "Excavation for Base Repair" or "Excavation for Base Repair (Unscheduled)".

The payment for excavating and stockpiling shall be included under the lump sum Bid items or for the Contract Unit Prices. Removing such selected material from the stockpile and placing it in its final position will be included in the shall be included under the lump sum Bid items or for the Contract Unit Prices. The Contractor may stockpile material; however, no separate payment will be made for excavating material from an optional stockpile and placing it in its final position.

No separate payment will be made for excavating topsoil temporarily stockpiled along the top of slopes and placing it in its final position on the slope for erosion control planting work, whether or not required by the Contract Documents or by the Engineer.

SECTION 301 – SUBGRADE PREPARATION, TREATED MATERIALS, AND PLACEMENT OF BASE MATERIALS

- **301-1.6 Preparatory Repair Work.** To the "WHITEBOOK", DELETE in its entirety and SUBSTITUTE with the following:
 - 1. Prior to the placement of asphalt concrete or the application of slurry, you shall complete all necessary preparation and repair Work to the road segment as specified in the Special Provisions and Contract Documents or as directed by the Engineer.
 - 2. No preparatory asphalt Work shall be done when the atmospheric temperature is below 50° F (10° C) or during unsuitable weather.
 - 3. Preparatory Work shall include tree trimming, weed spray, weed abatement, crack sealing, asphalt repair, cold milling, hump removal, lump removal, subgrade preparation and subgrade or base repair, removal of raised pavement markers, removal of pavement markings, location of public and private utilities and appurtenances, all Concrete works, and all other

necessary works as specified in the Special Provisions and Contract Documents or as directed by the Engineer.

- 4. After the completion of the preparatory work, you shall install compacted asphalt concrete pavement according to the thickness specified in the Special Provisions and Contract Documents or a minimum of 2 inches (50.8 mm) for residential streets and a minimum of 3 inches (76.2 mm) for all other streets or as directed by the Engineer.
- 5. You shall identify the location of all utilities vaults, valves, and other appurtenances not included in the project scope requiring relocation or adjustment to grade by other agencies/companies by marking the face of the curb closest to the utility appurtenance as follows:
 - 1. offset distance of the appurtenance from the curb face
 - 2. the limits of the appurtenance or corners of the vault/box
- 6. The quantities shown in the appendices are based on a street assessment survey and may vary. The Engineer will designate the limits to be removed and prepared and these designated areas shall be considered to take precedence over the areas shown in an Appendix to the Contract Documents
- 7. You shall repair areas of distressed asphalt concrete pavement by milling or

removing damaged areas of pavement to a minimum depth of 2 inches (50.8 mm) for residential streets and a minimum depth of 3 inches (76.2 mm) for all others except where specified otherwise in the Special Provisions and Contract Documents or as directed by the Engineer to expose firm and unyielding pavement as specified.

- 8. The Cold Milling and Overlay shall be SDG-106 Cold Milling & Asphalt Concrete Overlay – Type B (Full Width Cold Mill) or as specified by the Engineer.
- 9. If the base material or native subgrade is exposed you shall notify the Engineer. In order to achieve the minimum specified depth, the material shall be compacted to 95% relative compaction. Compaction tests shall be made to ensure compliance with the specifications.
- 10. The Engineer shall determine when and where the test shall occur. The City will pay for the soils testing required by the Engineer which meets the required compaction. You shall reimburse the City for the cost of retesting failing compaction tests. If additional base material is required, you shall use Crushed Miscellaneous Base in accordance with 200-2.4, "Crushed Miscellaneous Base" or as directed by the Engineer.
- 11. Prior to placement of compacted asphalt concrete pavement, you shall prepare the subgrade as needed and install a minimum of 2 or 3 inches as specified in the contract documents and special provisions, of compacted asphalt concrete pavement over native material as directed by the Engineer.
- 12. Areas of damaged asphalt requiring base repair work including excavation, placement of asphalt concrete, asphalt concrete base, and Crushed

Miscellaneous Base, have been marked out in the field as "DO", Dig Out, also called Base Repairs.

- 13. The areas and quantities shown on the road segments and in the appendices are given only for the Contractor's aid in planning the Work and preparing Bids. You shall identify any new areas that require repair prior to paving in order to construct a smooth and stable pavement surface. Upon approval by the engineer, the repair locations shall be incorporated into scope of work and shall not be considered extra work. You shall mark the pavement area as "DO" or as directed by the Engineer.
- 14. Prior to replacing asphalt, the area shall be cleaned by removing all loose and damaged material, moisture, dirt, and other foreign matter and shall be tack coated in accordance with 302-5.4, "Tack Coat".
- 15. When milling and/or grinding asphalt pavement for base repair and the contractor encounters level and unyielding PCC trench caps or appurtenance collars before reaching the minimum depth of 2 inches, then the You shall place enough asphalt concrete pavement to bring the surface to be level with the adjacent roadway. Asphalt Concrete Base shall be Type III-B3-PG 64-10 and Asphalt Concrete Pavement shall be Type III-C2-PG 64-10 as directed by the Engineer.
- 16. You shall install new asphalt within the repair area or for patches in accordance with 302-5, "ASPHALT CONCRETE PAVEMENT". Asphalt concrete shall be Type III-C2-PG 64-10 in compliance with 203-6.3.1 "General".
- 17. Recycled base material shall conform to crushed miscellaneous base material in accordance with 200-2.4, "Crushed Miscellaneous Base".
- 18. Following the asphalt placement, you shall roll the entire area of new asphalt in both directions at least twice. The finished patch shall be level and smooth in compliance with 302-5.6.2, "Density and Smoothness". After placement and compaction of the asphalt patch, you shall seal all finished edges with a 4 inch (101.6 mm) wide continuous band of SS-1H.
- 19. Materials removed, regardless of removal method, shall be disposed of at a legal site.
- 20. The minimum dimensions for each individual repair shall be 4 feet by 4 feet (1.2 m by 1.2 m) and shall be subject to the following conditions:
 - a. If the base material is exposed, to achieve the required minimum removal thickness, the base material shall be prepared conforming to 301-1, "SUBGRADE PREPARATION".
 - b. Base repairs shall have a minimum depth of 10".

- c. You shall repair marked out areas of distressed asphalt concrete to remove damaged areas of pavement in accordance with 404-1, to expose firm and unyielding pavement, base, or native soils, regardless of materials encountered. Unyielding pavement will have no visible cracks and unyielding base or native soils will be properly compacted, as determined by the Engineer. If cracks are visible, then pavement is not unyielding and shall require additional depth be removed as directed by the Engineer. The Contractor shall prepare subgrade as needed and install a maximum of 5" compacted asphalt concrete pavement over the compacted base material to be level with the adjacent roadway surface.
- d. When additional base material is required, then you shall use Crushed Miscellaneous Base in accordance with 200-2.4, "Crushed Miscellaneous Base" or as directed by the Engineer.
- e. Recycled base material shall conform to crushed miscellaneous base material in accordance with 200-2.4, "Crushed Miscellaneous Base".
- f. You may use grinding as a method for removal of deteriorated pavement when the areas indicated for removal are large enough (a minimum of the machine drum width) and when approved by the Engineer.
- g. For both scheduled and unscheduled base repairs, failed areas may be removed by milling or by excavation provided that the edges are cut cleanly with a saw. The areas shall be cleaned and tack coated in accordance with 302-5.4, "Tack Coat" before replacing the asphalt pavement. The areas for scheduled repairs have been marked on the street as "AC FW".
- h. Base Repair. Areas where failed pavement is removed either by cold milling or by excavation shall be restored to existing pavement grade with "Crushed Miscellaneous Base" at 5 inches, and 5 inches of "Asphalt Concrete Base" shall be placed atop the layer of "Asphalt Concrete Base", and minimum of 2 or 3 inches of Asphalt Concrete shall be placed atop the layer of Asphalt Concrete Base unless otherwise directed by the engineer. These areas have been marked on the pavement ad "DO". The Crushed Miscellaneous Base shall be in accordance with 200-2.4, "Crushed Miscellaneous Base". The asphalt concrete base shall be Type III-B3-PG 64-10 as specified in 203-6, "ASPHALT CONCRETE". The asphalt concrete shall be Type III-C2-PG 64-10 as specified in 203-6.3.1 "General" Preliminary quantities are identified in the Contract appendix but may need to be increased and approved by the Engineer at the time of construction. Base Repairs shall not exceed 15% RAP in content.
- Base repair with Asphalt Concrete Base. Areas where failed pavement is removed either by cold milling or by excavation shall be restored to existing pavement grade with Asphalt Concrete Base at 8 inch (203.2mm) and a minimum of 2 or 3 inches of asphalt concrete shall

be placed atop the layer of Asphalt Concrete Base unless otherwise directed by the Engineer. The asphalt concrete base shall be Type III-B3-PG 64-10 as specified in 203-6, "ASPHALT CONCRETE." The asphalt concrete shall be Type III-C2-PG 64-10 as specified in 203-6, "General." Base Repairs shall not exceed 15% RAP in content. Base Repairs with Asphalt Concrete Base shall not be performed except where directed by the Engineer.

- j. A base repair is considered unscheduled when it is not identified on the pavement with a "DO" prior to initiation of preparatory work or when you are directed by the Engineer to perform an unscheduled base repair for the proper placement of an asphalt overlay.
- k. A Base repair identified prior to initiation of the preparatory work shall be considered scheduled.
- I. At the end of each day the Contractor shall submit to the Engineer an itemized list of the asphalt pavement and base repair work completed. The list shall include but not be limited to the location of the work, the exact square footage of the repair, cubic yards of excavation, tons of asphalt concrete base placed, and tons of crushed miscellaneous base material placed or as directed by the Engineer
- **301-1.7 Payment.** To the "WHITEBOOK", DELETE in its entirety and SUBSTITUTE with the following:
 - 1. The demolition, removal, and disposal of various types of existing hardscape in parkway areas, such as colored concrete, bricks, flagstone in the parkway or right-of-way, shall be included under the lump sum Bid items or for the Contract Unit Prices for which hardscape removal is required. When required, hardscape in parkways shall be replaced with Class A Top Soil or as directed by the Engineer.
 - 2. The payment for the preparatory works shall be included in the lump sum Bid Items and Contract Unit Bid Item for which preparation works are performed, unless it is specified as a separate Bid Item.
 - 3. The areas and quantities shown on the road segments and in the appendices are given only for the Contractor's aid in planning the Work and preparing Bids. The Engineer will designate the limits to be removed and prepared and these designated areas shall be considered to take precedence over the areas shown in an Appendix to the Contract Documents. The quantities shown in the appendices are based on a street assessment survey and may vary. No payment shall be made for areas of over excavation as determined by the Engineer.
 - 4. The payment for preparatory repair asphalt works shall be included under the lump sum Bid items or for the Contract Unit Prices except where a bid item is provided.

- 5. Asphalt pavement subgrade repair, and base repair dig-outs, shall be paid at the Contract unit price per ton for "Excavation for Base Repair" or "Excavation for Base Repair (Unscheduled)", "Asphalt Concrete Base" and "Crushed Miscellaneous Base." No Payment shall be made for areas of over excavation as determined by the Engineer.
- 6. The payment for Excavation shall be paid at the Contract Unit Price for "Excavation for Base Repair" or "Excavation for Base Repair (Unscheduled)" for each bank cubic yard of material removed.

Proof of proper disposal and/or recycling at a legal site for quantities excavated shall be required in advance of payment as directed by the Engineer and shall be subject to approval by the Engineer for payment.

No additional payment shall be made for milling, grinding, saw cutting, hauling, disposal of concrete, pavement fabric, rubberized material, steel reinforcement, or any other material.

- 7. Miscellaneous asphalt patching and tack coat for areas outside of the limits of resurfacing shall be included in the unit price for Bid Item "Asphalt Pavement Repair" and no additional payment shall be made therefore regardless of number and location of patches.
- 8. No additional payment shall be made for milling, grinding, saw cutting, hauling, disposal of concrete, pavement fabric, rubberized material, steel reinforcement, or any other material.

301-2.4 Measurement and Payment. To the "GREENBOOK", ADD the following:

Payment for Crushed Miscellaneous Base material installed shall be made at the Contract Unit Price for "Crushed Miscellaneous Base" per ton and includes all necessary works such as hauling, placement, and compaction as directed by the Engineer.

SECTION 302 – ROADWAY SURFACING

- **302-4.5** Scheduling, Public Convenience and Traffic Control. To the "GREENBOOK", paragraphs (1) and (2), DELETE in its entirety and SUBSTITUTE with the following:
 - 1. In addition to the requirements of Part 6, you shall comply with the following:
 - a) At least 5 Working Days prior to commencing the Work, you shall submit your proposed Schedule to the Engineer for approval.
 - b) Based upon the approved schedule, you shall notify residents and businesses of the Work and post temporary "No Parking" signs 72 hours in advance.
 - c) Requests for changes in the approved Schedule shall be submitted to the Engineer for approval at least 3 Working Days before the street is scheduled to be sealed.

302-5.5 Distribution and Spreading. To the "WHITEBOOK," ADD the following:

7. The resurfacing shall be in accordance to SDG-106 Cold Milling & Asphalt Concrete Overlay – Type B (Full Width Cold Mill) or as specified by the Engineer.

302-5.9 Measurement and Payment. To the "WHITEBOOK," ADD the following:

Asphalt concrete pavement will be paid at the contract unit price for "Asphalt Concrete" per Ton of asphalt placed.

Pavement requiring additional Cold Milling and Asphalt Concrete for transition between new masonry work and existing asphalt beyond the limits of pavement resurufacing shall be measured in square feet of area for Asphalt Pavement Repair as directed by the Engineer.

302-6.8 Payment. To the "GREENBOOK", ADD the following:

Payment for the installation of a concrete bus pad in accordance with Standard Drawing SDG-102 shall be made at the contract unit price for "Bus Stop Pad (9 Inch Thick) per square foot.

Payment for all necessary preparation works as specified in the contract documents and all related work such as labor, monument preservation and restoration, demolition, root pruning, forming, grading, construction materials, finishing, hauling and disposal, site maintenance, subgrade preparation, base material is included in all concrete work for each bid item listed in this section.

Payment for temporary repairs, such as slot patches, or other repairs as approved by the Engineer shall be included in the concrete bid items for which the temporary repair is required.

Subgrade preparation, including 6 inches in depth beyond the specified thickness for the item for which the subgrade is prepared, shall be include in the contract unit price for the concrete work for which the excavation is required.

Subgrade repair and base repair dig-outs, shall be paid at the Contract unit price per ton for "Excavation for Base Repair" or "Excavation for Base Repair (Unscheduled)", "Asphalt Concrete Base" and "Crushed Miscellaneous Base." No Payment shall be made for areas of over excavation as determined by the Engineer.

When subgrade preparation is required, Payment for excavation of material encountered beyond the Subgrade preparation thickness included in the bid item shall be made at the contract unit bid price for "Excavation for Base Repair" per bank cubic yard of material excavated as approved by the Engineer.

No additional payment shall be made for milling, grinding, saw cutting, hauling, disposal of concrete, pavement fabric, rubberized material, steel reinforcement, or any other material.

No additional payment shall be made for asphalt removal, or additional preparatory work required within the limits of the bus pad installation as determined by the Engineer.

The quantities shown in the appendices are based on a street assessment survey and may vary. No payment shall be made for areas of over excavation.

No additional payment shall be made for milling, grinding, saw cutting, hauling, disposal of concrete, pavement fabric, rubberized material, steel reinforcement, or any other material.

SECTION 303 – CONCRETE AND MASONRY CONSTRUCTION

303-5.1.1 General. To the "WHITEBOOK", ADD the following:

- 7. All PCC cross gutters, curb and gutters, sidewalks, driveways, bus pads, alley aprons, and curb ramps shall be constructed in accordance with the applicable City of San Diego Standard Drawings.
- 8. When curb ramps are built within Caltrans right-of-way, curb ramps shall be constructed in accordance with the applicable Caltrans Standards.
- 9. A smooth asphalt transition shall be provided at locations where new curb ramps, cross gutters, curb & gutters, driveways, and/or alley aprons have been installed and as directed by the Engineer.
- 10. When disturbed, damaged or worn concrete pull boxes and concrete meter boxes within the limits of work shall be replaced as directed by the Engineer.
- 11. Any concrete work requiring asphalt repair that is outside of the resurfacing limits shall be repaired as required by Section 301-1.6.
- 12. Limits of work have been marked out in the field and are identified in **Appendix P, Approx. Paving Limits Map Book**.
- 13. Additional locations may be added as directed by the Engineer.
- 14. Where landscaping and/or hardscape is removed from the parkway areas adjacent to the construction site, the contractor shall be responsible for filling with clean compacted Class A Topsoil to grade.
- 15. Prior to milling or hammering PCC, the edges adjacent to any pavement or hardscape shall be saw cut.
- 16. Hardscape such as bricks may be removed, set aside, and reinstalled in a manner satisfactory to the Engineer.
- 17. Damages due to failure to protect existing improvements to adjacent improvements shall be repaired at your expense as directed by the Engineer.
- 18. Material removed, regardless of removal method, shall be disposed of at a legal site.
- 19. Coordination for relocation of utilities and appurtenances shall be required as part of the preparatory work as directed by the Engineer.
- 20. When a Curb Ramp requires replacement, you shall evaluate and relocate existing Pedestrian Push Buttons, replace or install new Pedestrian Push Buttons, or install new Pedestrian Push Button Post and new Pedestrian Push

Button according to the applicable governing standards as directed by the Engineer.

- 21. The placement of pedestrian push buttons and push button posts shall be determined in advance of installation a new curb ramp or sidewalk.
- **303-5.9 Measurement and Payment.** To the "WHITEBOOK", DELETE in its entirety and SUBSTITUTE with the following:
 - 1. The areas and quantities shown on the road segments and in the appendices are given only for the Contractor's aid in planning the Work and preparing Bids. The Engineer will designate the limits to be removed and prepared and these designated areas shall be considered to take precedence over the areas shown in an Appendix to the Contract Documents. The quantities shown in the appendices are based on a street assessment survey and may vary. No payment shall be made for areas of over excavation as determined by the Engineer.
 - 2. At the end of each day the Contractor shall submit to the Engineer an itemized list of the concrete and base repair work completed. The list shall include but not be limited to the location of the work, the exact square footage of the repair, cubic yards of excavation, and tons of crushed miscellaneous base material placed or as directed by the Engineer.
 - 3. The payment for preparatory repair concrete works shall be included under the lump sum Bid items or for the Contract Unit Prices except where a bid item is provided.
 - 4. Payment for the demolition, removal, and construction of concrete curb and gutter shall be made at the Contract Unit Bid Price for "Remove and Replace Curb and Gutter" per linear foot installed. No additional payment will be made for removing and replacing other curb types, unless otherwise directed by the engineer.
 - 5. Payment for the demolition, removal, and replacement of concrete sidewalk shall be made at the Contract Unit Bid Price of "Remove and Replace Existing Sidewalk" per square foot of sidewalk placed.
 - 6. Payment for the demolition, removal, and replacement of residential concrete driveways shall be made at the Contract Unit Bid Price for "Residential Concrete Driveway" per square foot of concrete placed.
 - 7. Payment for the demolition, removal, and replacement of concrete cross gutters and spandrels shall be made at the Contract Unit Bid Price for "Cross Gutter" per square foot of concrete placed.
 - 8. Payment for all necessary preparation works as specified in the contract documents and all related work such as labor, monument preservation and restoration, demolition, root pruning, forming, grading, construction materials, finishing, hauling and disposal, site maintenance, subgrade preparation, base material, and clean fill dirt is included in all concrete work for each bid item listed in this section.

No additional payment shall be made for milling, grinding, saw cutting, hauling, disposal of concrete, pavement fabric, rubberized material, steel reinforcement, or any other material.

9. Subgrade repair for the concrete masonry bid items, and base repair dig-outs, shall be paid at the Contract unit price per ton for "Excavation for Base Repair" or "Excavation for Base Repair (Unscheduled)", "Asphalt Concrete Base" and "Crushed Miscellaneous Base." No Payment shall be made for areas of over excavation as determined by the Engineer.

No additional payment shall be made for milling, grinding, saw cutting, hauling, disposal of concrete, pavement fabric, rubberized material, steel reinforcement, or any other material.

- 10. Payment for temporary repairs, such as slot patches, or other repairs as approved by the Engineer shall be included in the concrete bid items for which the temporary repair is required.
- 11. Subgrade preparation, including 6 inches in depth beyond the specified thickness for the item for which the subgrade is prepared, shall be included in the shall be included in the contract unit price for the concrete work for which the excavation is required.
- 12. When subgrade preparation is required, Payment for excavation of material encountered beyond the Subgrade preparation thickness included in the bid item shall be made at the contract unit bid price for "Excavation for Base Repair" per bank cubic yard of material excavated as approved by the Engineer.

No additional payment shall be made for milling, grinding, saw cutting, hauling, disposal of concrete, pavement fabric, rubberized material, steel reinforcement, or any other material.

13. The payment for Excavation shall be paid at the Contract Price for "Excavation for Base Repair" for each bank cubic yard of material removed as approved by the Engineer.

No additional payment shall be made for milling, grinding, saw cutting, hauling, disposal of concrete, pavement fabric, rubberized material, steel reinforcement, or any other material.

14. All equipment, materials, and labor required to install a functional push button when required to relocate Pedestrian Push Buttons, replace or install new Pedestrian Push Buttons, or install new Pedestrian Push Button Post and new Pedestrian Push Button shall be included in the Contract Bid Item unit price for "Pedestrian Push Button Relocation", or "New Pedestrian Push Button", or "New Pedestrian Push Button Post" respectively.

303-5.10.2 Payment. To the "WHITEBOOK", ADD the following:

4. Payment for the demolition, removal, and replacement of concrete curb ramps shall be made at the Contract Unit Bid Price of "Curb Ramp" per each unit installed.

SECTION 314 – TRAFFIC STRIPING, CURB AND PAVEMENT MARKINGS, AND PAVEMENT MARKINGS

314-1 General. To the "GREENBOOK", ADD the following:

All crosswalks required for this contract shall be in conformance with Standard Drawing SDM-116 for Continental Crosswalks.

The Contractor shall install all traffic striping, pavement markings, pavement markers and devices in accordance with the current standards regardless of existing conditions. Intstallation may also include striping modifications as identified in the Contract Documents. All striping modifications shall be coordinated with the engineer.

314-4.3.7 Payment. To the "WHITEBOOK", DELETE in its entirety and SUBSTITUTE the following:

1. The payment for the removal and replacement of existing traffic striping, pavement markings, curb painting, and pavement markers shall be included in the lump sum Bid item for "Removal and Replacement of Existing Paint Striping."

This bid item also includes payment for the removal of existing traffic striping, pavement markings, and pavement markers for streets requiring striping modifications as indicated below:

- a. Barnett Ave
- b. Santo Rd
- c. Via del Campo
- d. West Bernardo Dr
- 2. The payment for installation of additional new striping as shown in the striping modifications shall be included in the lump sum Bid items indicated below for each street identified:
 - a. Painted Traffic Stripes and Painted Curb Markings (BARNETT AV)
 - b. Painted Traffic Stripes and Painted Curb Markings (SANTO RD)
 - c. Painted Traffic Stripes and Painted Curb Markings (VIA DEL CAMPO)
 - d. Painted Traffic Stripes and Painted Curb Markings (W. BERNARDO DR)
- 3. All work, material, and labor associated with the removal of existing traffic striping, pavement markings, pavement markers, thermoplastics, pavement devices and the installation of new pavement markers, markings, and devices shall be included in the Lump Sum Bid Item "Removal and Replacement of Existing Paint Striping." Any additional striping installation as required by

striping modifications shall be paid at the lump sum unit price for the street getting a striping modification.

SECTION 401 - REMOVAL

- **401-5.1 Trees, Stumps, Roots, and Other Landscape.** To the "WHITEBOOK", item 3, DELETE in its entirety and SUBSTITUTE the following:
 - 3. Where holes or depressions resulting from the removal of trees, stumps, shrubs, or palms occur, you shall supply standard clean top soil to backfill and firmly compact the holes or depressions to finish grade and shall make a smooth transition to the adjacent ground or pavement level as applicable. The cavities shall be backfilled the same day following the removal, unless otherwise directed by the Engineer. The topsoil shall be Class A.
- **401-7 PAYMENT.** To the "WHITEBOOK", Item 4 and Item 5 and Item 6, DELETE in their entirety and SUBSTITUTE with the following:
 - 4. The demolition, removal, and disposal of various types of existing hardscape in parkway areas, such as colored concrete, bricks, flagstone in the parkway or right-of-way, shall be included in the Contract Price. When required, hardscape in parkways shall be replaced with Class A Top Soil or as directed by the Engineer.
 - 5. The payment for removal and disposal of tree roots shall be included under the lump sum Bid items or for the Contract Unit Prices for which tree root removal and disposal is required as directed by the Engineer.
 - 6. Work related to tree removal and disposal shall be by the Contract Bid Unit price for Small Tree Removal & Disposal (<24 inch trunk diameter)" or Large Tree Removal & Disposal (>=24 inch trunk diameter)" depending on the size of the tree trunk. Cutting, excavation, tree root removal and disposal, tree disposal, backfill, and placement of topsoil shall be included in the unit bid price.

SECTION 403 – MANHOLE, SURVEY MONUMENT, AND GATE VALVE FRAMES AND COVERS ADJUSTMENT AND RECONSTRUCTION

- **403-5 MEASUREMENT AND PAYMENT.** To the "WHITEBOOK", items 2 and 3, DELETE in their entirety and SUBSTITUTE with the following:
 - 2. The payment for adjusting each existing gate valve frame and cover to grade, preparation of subgrade, and all other necessary items to complete the work shall be included in the bid item for "Raise Appurtenance to Grade (Water, Sewer)."
 - 3. The payment for adjusting existing Survey Monument casing, frame, ring, covers, extensions, grout, brick support, sand base and any other material to grade shall be included in the contract unit bid price for "Adjust Survey Monument to Grade."

4. The payment for reconstructing the Survey Monument pipe box, monument casing, frame, ring, covers, extensions, grout, brick support, sand base, and any other material required to reconstruct the survey monument precast concrete pipe box shall be included in the contract bid unit price for "Reconstruct Survey Monument Box."

SECTION 404 – COLD MILLING

- **404-1 GENERAL.** To the "WHITEBOOK", Item 2 DELETE in its entirety.
- **404-1 GENERAL.** To The "WHITEBOOK", item 5, DELETE in its entirety and SUBSTITUTE with the following:
 - 5. The Contractor shall cold mill the full width of existing street pavement as marked out in the field, identified in the contract documents, and/or as directed by the Engineer.

The depth to be cold milled is specified in **Appendix K**, **Estimated Asphalt Construction Quantities** (2" or 3"), unless otherwise instructed by the Engineer, and shall correspond to the depth of the asphalt to be paved. Limits of work have been marked out in the field with "AC" and "FW" on the pavement indicating Asphalt Concrete and Full Width.

Cold milled full width locations shall be paved within 3 days unless directed by the Engineer.

To the "WHITEBOOK", ADD the following:

- 7. The Cold Milling shall be in accordance to SDG-106 Cold Milling & Asphalt Concrete Overlay – Type B (Full Width Cold Mill) or as specified by the Engineer.
- 8. Edges of milled areas shall be cut cleanly. The outside edges of the milled pavement may have a radius of transition on the sides parallel to the cutting drum.
- 9. The presence of roots, pavement fabric, rubberized material, or steel reinforcement within the depth to be cold milled have not been noted or marked out in the field.
- 10. All milling shall be performed in such a manner as to improve drainage, eliminate ponding, and re-establish gravity flow across intersections.

ADD:

404-9 TRAFFIC SIGNAL LOOP DETECTORS. To the "WHITEBOOK", ADD the following:

6. All damaged traffic detector loops and/or other detection systems located within or adjacent to the limits of work shall be replaced after resurfacing and striping. "Q" loops may be required at bike lanes. "E Modified" loops are required at stop bars. You shall install as many loops as necessary to meet current standards.

Loops may be installed in asphalt, concrete or any other material that may be encountered during the installation.

- **404-12 PAYMENT.** To the "WHITEBOOK", Item 1, To the "WHITEBOOK", DELETE in its entirety and SUBSTITUTE with the following::
 - 1. The payment for installation of traffic detector loops shall be included in the bid item "Traffic Detector Loop Replacement" for each loop installed or each conduit and stub out. No additional payment shall be made for loop, detector type.

No additional payment shall be made for milling, grinding, saw cutting, hauling, disposal, of concrete, asphalt concrete, pavement fabric, and any other material that may be encountered during the installation.

2. The payment for cold milling asphalt concrete, including hauling and disposal of milled material, milling of roots, tree trimming, grinding, saw cutting concrete, saw cutting asphalt concrete, shall be included in the Contract Price for "Cold Milling" per square foot.

The correction of irregularities in the pavement surface including humps, lumps, and other pavement irregularities as specified in the Supplemental Provisions and the Contract Documents, or as directed by the Engineer shall be included in the lump sum bid items and the Contract Price.

No additional payment shall be made for milling, grinding, saw cutting, hauling, disposal of concrete, pavement fabric, rubberized material, steel reinforcement, or any other material that may be encountered during cold milling.

To the "WHITEBOOK" ADD the following:

5. The payment for the removal and installation of Speed Humps shall be included in the linear foot Contract Bid Item for "Speed Hump Remove and Replace". No additional payment shall be made for milling, grinding, saw cutting, hauling, disposal of concrete, pavement fabric, rubberized material, steel reinforcement, or any other material, unless specified by the Engineer.

SECTION 601- TEMPORARY TRAFFIC CONTROL FOR CONSTRUCTION AND MAINTENANCE WORK ZONES

- **601-2.1.2** Engineered Traffic Control Plans (TCP). To the "WHITEBOOK", ADD the following:
 - 5. Engineered TCP (2 foot x 3 foot size) shall be required for the following areas:
 - a) BARNETT AV
 - b) LYTTON ST
 - c) PACIFIC HY ON AND OFF RAMPS AT BARNETT
 - d) BLACK MTN RD
 - e) PEGASUS AV
 - f) SANTO RD
 - g) SCRIPPS RANCH BL
 - h) WEST BERNARDO DR
- **601-2.1.4 Traffic Control for Resurfacing and Slurry Sealing.** To the "WHITEBOOK", item 3, subsection "d", DELETE in its entirety and SUBSTITUTE with the following:
 - d) Place "NO PARKING TOW-AWAY ZONE" signs 72 hours in advance of the scheduled slurry sealing. Reschedule street block segments which are not completed by the last posted Working Day. If a Work delay of 48 hours or more occurs from the originally scheduled Work date, remove the "NO PARKING - TOW-AWAY ZONE" signs for a minimum of 24 hours, then reset and re-post for the appropriate Work date.
- **601-3.5.1 General.** To the "WHITEBOOK", item 3, DELETE in its entirety and SUBSTITUTE with the following:
 - 3. Temporary "No Parking" and "No Stopping" signs shall be installed 72 hours before enforcement. Temporary "No Parking" and "No Stopping" signs shall be installed and removed as specified in the Special Provisions. Signs shall indicate specific days, dates, and times of restrictions. If violations occur, call Police Dispatch 619-531-2000 to enforce the Tow-Away notice.
- **601-3.6 Channelizing Devices.** To the "WHITEBOOK", item 4, Barricades, ADD the following:
 - You shall place "OPEN TRENCH" signs (C27(CA)) on Type 3 Barricade within the construction Work zone, ahead of any Work areas with open trenches that are greater than 3 inches in depth, in accordance with California MUTCD SECTION 6F.103 (CA). The barricades shall be placed in a continuous manner and shall prevent pedestrian, vehicular, and biker access to the open trench area.

SECTION 700 – MATERIALS

- **700-5.1 Vehicle Detectors.** To the "WHITEBOOK", item 1, DELETE in its entirety and SUBSTITUTE with the following:
 - 1. Loop wire shall be Type 2. Loop detector lead-in cable shall be Type "B". Slots shall be filled with elastomeric sealant, epoxy sealant, or hot-melt rubberized asphalt sealant, except asphaltic emulsion loop sealant and cold tar loop sealant are acceptable if the pavement surface will receive an asphaltic concrete overlay.

SECTION 701 - CONSTRUCTION

- **701-2 PAYMENT.** To the "WHITEBOOK", Item 5, Item h, DELETE in its entirety and SUBSTITUTE the following:
 - h) The payment for Pull Boxes and Lids shall be included in the Bid item for "Pull Box". This includes all work, material, and labor associated with the installation of Pull Box and Lids. The following shall be included in the Bid item.
 - i. "Pull Box"
 - ii. "#3 Pull Box"
 - iii. "#6 Pull box"
- **701-2 PAYMENT.** To the "WHITEBOOK", Item 5 ADD the following:
 - u) Payment for Pedestrian Push button Relocation will be paid at the contract unit price "Pedestrian Push button Relocation". You shall be responsible for the placement of the relocated pedestrian push button in compliance with the governing standards.

This includes all material, labor, and work required to relocate and install existing pedestrian push buttons.

All excavation, hauling and disposal of materials required to relocate and install pedestrian push buttons will be included in contract price.

v) Payment for installation of New Pedestrian Push Button will be paid at the contract unit price "New Pedestrian Push Button".

This includes all material, labor, and work required to install existing pedestrian push buttons. You shall be responsible for the placement of the "New Pedestrian Push Button" in compliance with the applicable governing standards.

All excavation, hauling and disposal of materials required to install New Pedestrian Push Button will be included in the contract price.

x) Payment for installation New Pedestrian Push Button Post will be paid at the contract unit price "New Pedestrian Push Button Post". You shall be responsible for the placement of the "New Pedestrian Push Button Post" in compliance with the applicable governing standards.

This Payment includes all material, labor, and work required to install New Pedestrian Push Button Post.

All excavation, hauling and disposal of materials required to install New Pedestrian Push Button will be included in the contract price.

SECTION 801 - INSTALLATION

- **801-2.2.1 General.** To the "WHITEBOOK" item 4, DELETE in its entirety and SUBSTITUTE the following:
 - 4. The topsoil shall be Class A and shall be 15 inches (381 mm) thick.
- **801-4.1 General.** To the "WHITEBOOK", Item 1 and Item 2, DELETE in their entirety and SUBSTITUTE with the following:
 - 1. Quantities, locations, and type of plant materials -trees to be planted shall

be as specified in the Contract Documents. Minimum required sizes shall be:

- a. Minimum Size Required Canopy Shade Tree = 24" Box
- b. Minimum Size Non-Required Canopy Shade Tree = #15 (15 Gallon) Container.
- c. Minimum Size Palm Species= 10' Brown Trunk Height (14' Brown Trunk Height at Bus Stop or Red Curb)

If after the soil excavation, the Engineer determines that it is not possible to save existing tree with the "Pneumatic Soil Excavation and Tree Root Relocation" methods, Contractor shall remove the tree and plant new tree at that location.

The Engineer will determine, based on a recommendation from the City of San Diego Horticulturist, the type of the tree to be planted.

Payment will be made to the Contractor for actual costs incurred in connection with the Pneumatic soil excavation and tree root relocation.

- 2. All plants shall be reviewed and approved by the Engineer prior to planting, including plants previously approved at the nursery. Contractor shall be responsible for the condition of all plants planted until the final acceptance by the Engineer.
- **801-7.3 Root Pruning for Sidewalk Replacement.** To the "WHITEBOOK", Item 2, DELETE in its entirety and SUBSTITUTE the following:
 - 2. Roots more than 2 inches (50.8 mm) in diameter shall be preapproved for removal by the Engineer based upon a report from a certified arborist. Roots shall be cut at the nearest node to encourage roots to grow away from the walk. Root cutting shall not impact the trunk flare. Roots shall be cleanly cut from the new walk edge. Backfill excavated areas with Class A topsoil or as

directed by the Engineer to existing grade and compact sufficiently to not settle when walked upon.

801-8 PAYMENT. To the "WHITEBOOK", DELETE in its entirety and SUBSTITUTE with the following:

MEASUREMENT.

- 1. Landscaping and irrigation Work shall be measured as specified in the Contract Documents and as shown in the Bid.
- 2. Tree Root Prunning, Root Barrier installation and Crown Reduction shall be measured by the tree trimming, root pruning, and root barrier performed and installed for each tree as specified in the Contract Documents or as directed by the Engineer.
- 3. Tree maintenance works required as part of preparatory works shall be included under the lump sum Bid items or for the Contract Unit Prices.
- **801-9 PAYMENT.** To the "WHITEBOOK", DELETE in its entirety and SUBSTITUTE with the following:
 - 1. The payment for landscaping and irrigation Work shall be included under the lump sum Bid items or for the Contract Unit Prices shown in the Bid and shall also include the payment for the Plant Establishment Period Work.
 - 2. The payment for Tree Root Prunning, Root Barrier installation and Crown Reduction works shall be included lump sum Bid items or for the Contract Unit Prices "Tree Root Prunning, Barrier and Crown Reduction" for each tree.
 - 3. When used, Decomposed Granite (DG) shall be included under the lump sum Bid items or for the Contract Unit Prices unless a separate Bid item has been provided.
 - 4. When used, Class A Top Soil shall be included under the lump sum Bid items or for the Contract Unit Prices showin in the Bid unless a separate Bid item has been provided.
 - 5. The demolition, removal, and disposal of various types of existing hardscape in parkway areas, such as colored concrete, bricks, flagstone in the parkway or right-of-way, shall be included in the Contract Price. When required, hardscape in parkways shall be replaced with Class A Top Soil or as directed by the Engineer.
 - 6. Payment for Tree Planting related material and work including excavation, weed removal, preparation, backfilling, topsoil, maintenance, plant establishment, protection, and other specified in the Contract Document shall be included under "Tree (15 Gallon)" Bid Item for each tree planted.
 - 7. If an additional tree needs to be planted after the determination of the Engineer as specified in 801-4.1, payment for tree planting will be made at the Contract Bid Unit price for "Tree (15 Gallon)"

- 8. If an additional tree needs to be removed after the determination of the Engineer as specified in , payment for the removal of trees will be by Contract Bid Unit Price for "Tree Removal and Disposal" for each.
- 9. Payment for the Tree Root Pruning and Barrier material and work, including the certified arborist evaluation, excavation, weed removal, preparation, installment of the root barriers, root pruning, backfilling, topsoil, and other specified in the Contract Document such as in section 801-7 shall be included under "Tree Root Pruning & Barrier Installed" Bid Item for each.
- 10. Payment for tree trimming is included in the Contract Unit Bid Price for which the trimming is required and no additional payment shall be made.

SECTION 1001 - CONSTRUCTION BEST MANAGEMENT PRACTICES (BMPs)

- **GENERAL.** To the "WHITEBOOK", ADD the following:
 - 7. Based on a preliminary assessment by the City, this Contract is subject to **WPCP**.

SUPPLEMENTARY SPECIAL PROVISIONS

APPENDICES

APPENDIX A

NOTICE OF EXEMPTION

NOTICE OF EXEMPTION

(Check one or both)

TO: X Recorder County Clerk P.O. Box 1750, MS-A-33 1600 Pacific Hwy, Room 260 San Diego, CA 92101-2422 FROM: City of San Diego Planning Department 9485 Aero Drive, MS 413 San Diego, CA 92123

Office of Planning and Research 1400 Tenth Street, Room 121 Sacramento, CA 95814

PROJECT NO.: N/A

PROJECT TITLE: Asphalt Resurfacing Group 1702

<u>PROJECT LOCATION-SPECIFIC</u>: For a list of specific locations, see Attachment A, "Location List". The project is located in all Council Districts (1 through 9) and in the following Community Planning Areas: Rancho Bernardo, Carmel Valley, Rancho Peñasquitos, Mira Mesa, Scripps Miramar Ranch, Clairemont Mesa, Tierrasanta, Serra Mesa, Navajo, Midway-Pacific Highway, Linda Vista, Greater North Park, College Area, Eastern Area, Peninsula, Ocean Beach, Otay Mesa-Nestor, and San Ysidro.

PROJECT LOCATION-CITY/COUNTY: San Diego/San Diego

DESCRIPTION OF NATURE AND PURPOSE OF THE PROJECT:

The project involves furnishing all labor, materials, equipment, services and construction which includes the placement of asphalt overlay, replacing traffic signal detection loops and stub outs, adjusting city manhole and gate valve covers, cold milling, pavement base repair, installation of curb ramps to meet ADA requirements, street and sidewalk sweeping, replacing traffic striping and markings/legends, possible night and weekend work, traffic control drawings and permits, storm drain inlet protection, installation of inlet markers, and sediment control. All work would occur within the public right-of-way (paved streets) or previously disturbed, non-sensitive areas only. No sensitive vegetation would be impacted or removed. Storm Water Best Management Practices (BMPs) for erosion control preventing discharge, as well as a Traffic Control Plan (TCP) would be implemented throughout construction.

NAME OF PUBLIC AGENCY APPROVING PROJECT: City of San Diego

<u>NAME OF PERSON OR AGENCY CARRYING OUT PROJECT</u>: Joshua Lahmann, Senior Engineer; Transportation & Storm Water Department; 2781 Caminito Chollas, San Diego, CA 92105; (619) 527 -7509

EXEMPT STATUS: (CHECK ONE)

- () MINISTERIAL
- () DECLARED EMERGENCY
- () EMERGENCY PROJECT
- (X) CATEGORICAL EXEMPTION: <u>Section 15301 (Existing Facilities) and Section 15303 (New</u> <u>Construction or Conversion of Small Structures)</u>
- () STATUTORY EXEMPTION

REASONS WHY PROJECT IS EXEMPT:

The City of San Diego conducted an environmental review that determined the project would not have the potential for causing a significant effect on the environment because the placement of asphalt overlay and related improvements will occur within the public right-of-way and no impacts to sensitive environmental resources would occur. The project also meets the criteria set forth in State CEQA Guidelines Section 15301 (Existing Facilities) which consists of the operation, repair, maintenance, permitting, leasing, licensing, and minor alteration of existing public or private structures, facilities, mechanical equipment, or topographical features involving negligible or no expansion of existing or former use; Section 15303 (New Construction or Conversion of Small Structures) which consists of the construction and location of limited numbers of new, small facilities or structures; installation of small new equipment and facilities in small structures; and the conversion of existing small structures from one use to another where only minor modifications are made in the exterior of the structure. The exceptions listed in CEQA Guidelines Section 15300.2 would not apply in that no cumulative impacts were identified, no significant effects on the environment were identified, the project is not adjacent to a scenic highway, and no historical resources would be affected by the action.

As to the exception for hazardous materials, there are no open environmental cases of known hazardous material contamination that would be disturbed which would otherwise preclude use of a CEQA exemption pursuant to Section 65962.5 of the Government Code.

CONTACT PERSON: Rebecca Malone, Senior Planner

TELEPHONE: (619) 446-5371

IF FILED BY APPLICANT:

- 1. ATTACH CERTIFIED DOCUMENT OF EXEMPTION FINDING
- 2. HAS A NOTICE OF EXEMPTION BEEN FILED BY THE PUBLIC AGENCY APPROVING THE PROJECT?
 - (X) YES () NO

IT IS HEREBY CERTIFIED THAT THE CITY OF SAN DIEGO HAS DETERMINED THE ABOVE ACTIVITY TO BE EXEMPT FROM CEQA

Relacco lalar

Rebecca Malone Senior Planner, Planning Department June 19, 2019

DATE

CHECK ONE: (X) SIGNED BY LEAD AGENCY () SIGNED BY APPLICANT

DATE RECEIVED FOR FILING WITH COUNTY CLERK OR OPR:

APPENDIX B

FIRE HYDRANT METER PROGRAM

CITY OF SAN DIEGO CALIFORNIA	NUMBER	DEPARTMENT
DEPARTMENT INSTRUCTIONS	DI 55.27	Water Department
SUBJECT	PAGE 1 OF 10	EFFECTIVE DATE
FIRE HYDRANT METER PROGRAM (FORMERLY: CONSTRUCTION METER PROGRAM)		October 15, 2002
	SUPERSEDES	DATED
	DI 55.27	April 21, 2000

1. **PURPOSE**

1.1 To establish a Departmental policy and procedure for issuance, proper usage and charges for fire hydrant meters.

2. <u>AUTHORITY</u>

- 2.1 All authorities and references shall be current versions and revisions.
- 2.2 San Diego Municipal Code (NC) Chapter VI, Article 7, Sections 67.14 and 67.15
- 2.3 Code of Federal Regulations, Safe Drinking Water Act of 1986
- 2.4 California Code of Regulations, Titles 17 and 22
- 2.5 California State Penal Code, Section 498B.0
- 2.6 State of California Water Code, Section 110, 500-6, and 520-23
- 2.7 Water Department Director

Reference

- 2.8 State of California Guidance Manual for Cross Connection Programs
- 2.9 American Water Works Association Manual M-14, Recommended Practice for Backflow Prevention
- 2.10 American Water Works Association Standards for Water Meters
- 2.11 U.S.C. Foundation for Cross Connection Control and Hydraulic Research Manual

3. **DEFINITIONS**

3.1 **Fire Hydrant Meter:** A portable water meter which is connected to a fire hydrant for the purpose of temporary use. (These meters are sometimes referred to as Construction Meters.)

CITY OF SAN DIEGO CALIFORNIA DEPARTMENT INSTRUCTIONS	NUMBER DI 55.27	DEPARTMENT Water Department
SUBJECT		EFFECTIVE DATE
FIRE HYDRANT METER PROGRAM (FORMERLY: CONSTRUCTION METER PROGRAM)	PAGE 2OF 10	October 15, 2002
	SUPERSEDES	DATED
	DI 55.27	April 21, 2000

- 3.2 **Temporary Water Use:** Water provided to the customer for no longer than twelve (12) months.
- 3.3 **Backflow Preventor:** A Reduced Pressure Principal Assembly connected to the outlet side of a Fire Hydrant Meter.

4. **<u>POLICY</u>**

- 4.1 The Water Department shall collect a deposit from every customer requiring a fire hydrant meter and appurtenances prior to providing the meter and appurtenances (see Section 7.1 regarding the Fees and Deposit Schedule). The deposit is refundable upon the termination of use and return of equipment and appurtenances in good working condition.
- 4.2 Fire hydrant meters will have a 2 ¹/₂" swivel connection between the meter and fire hydrant. The meter shall not be connected to the 4" port on the hydrant. All Fire Hydrant Meters issued shall have a Reduced Pressure Principle Assembly (RP) as part of the installation. Spanner wrenches are the only tool allowed to turn on water at the fire hydrant.
- 4.3 The use of private hydrant meters on City hydrants is prohibited, with exceptions as noted below. All private fire hydrant meters are to be phased out of the City of San Diego. All customers who wish to continue to use their own fire hydrant meters must adhere to the following conditions:
 - a. Meters shall meet all City specifications and American Water Works Association (AWWA) standards.
 - b. Customers currently using private fire hydrant meters in the City of San Diego water system will be allowed to continue using the meter under the following conditions:
 - 1. The customer must submit a current certificate of accuracy and calibration results for private meters and private backflows annually to the City of San Diego, Water Department, Meter Shop.

CITY OF SAN DIEGO CALIFORNIA DEPARTMENT INSTRUCTIONS	NUMBER DI 55.27	DEPARTMENT Water Department
SUBJECT FIRE HYDRANT METER PROGRAM (FORMERLY: CONSTRUCTION METER PROGRAM)	PAGE 3OF 10	EFFECTIVE DATE October 15, 2002
	SUPERSEDES DI 55.27	DATED April 21, 2000

- 2. The meter must be properly identifiable with a clearly labeled serial number on the body of the fire hydrant meter. The serial number shall be plainly stamped on the register lid and the main casing. Serial numbers shall be visible from the top of the meter casing and the numbers shall be stamped on the top of the inlet casing flange.
- 3. All meters shall be locked to the fire hydrant by the Water Department, Meter Section (see Section 4.7).
- 4. All meters shall be read by the Water Department, Meter Section (see Section 4.7).
- 5. All meters shall be relocated by the Water Department, Meter Section (see Section 4.7).
- 6. These meters shall be tested on the anniversary of the original test date and proof of testing will be submitted to the Water Department, Meter Shop, on a yearly basis. If not tested, the meter will not be allowed for use in the City of San Diego.
- 7. All private fire hydrant meters shall have backflow devices attached when installed.
- 8. The customer must maintain and repair their own private meters and private backflows.
- 9. The customer must provide current test and calibration results to the Water Department, Meter Shop after any repairs.
- 10. When private meters are damaged beyond repair, these private meters will be replaced by City owned fire hydrant meters.

CITY OF SAN DIEGO CALIFORNIA	NUMBER	DEPARTMENT
DEPARTMENT INSTRUCTIONS	DI 55.27	Water Department
SUBJECT	PAGE 40F 10	EFFECTIVE DATE
FIRE HYDRANT METER PROGRAM (FORMERLY: CONSTRUCTION METER PROGRAM)		October 15, 2002
	SUPERSEDES	DATED
	DI 55.27	April 21, 2000

- 11. When a private meter malfunctions, the customer will be notified and the meter will be removed by the City and returned to the customer for repairs. Testing and calibration results shall be given to the City prior to any reinstallation.
- 12. The register shall be hermetically sealed straight reading and shall be readable from the inlet side. Registration shall be in hundred cubic feet.
- 13. The outlet shall have a 2 ½ "National Standards Tested (NST) fire hydrant male coupling.
- 14. Private fire hydrant meters shall not be transferable from one contracting company to another (i.e. if a company goes out of business or is bought out by another company).
- 4.4 All fire hydrant meters and appurtenances shall be installed, relocated and removed by the City of San Diego, Water Department. All City owned fire hydrant meters and appurtenances shall be maintained by the City of San Diego, Water Department, Meter Services.
- 4.5 If any fire hydrant meter is used in violation of this Department Instruction, the violation will be reported to the Code Compliance Section for investigation and appropriate action. Any customer using a fire hydrant meter in violation of the requirements set forth above is subject to fines or penalties pursuant to the Municipal Code, Section 67.15 and Section 67.37.

4.6 **Conditions and Processes for Issuance of a Fire Hydrant Meter**

Process for Issuance

- a. Fire hydrant meters shall only be used for the following purposes:
 - 1. Temporary irrigation purposes not to exceed one year.

CITY OF SAN DIEGO CALIFORNIA	NUMBER	DEPARTMENT
DEPARTMENT INSTRUCTIONS	DI 55.27	Water Department
SUBJECT		EFFECTIVE DATE
	PAGE 50F 10	
FIRE HYDRANT METER PROGRAM		October 15, 2002
(FORMERLY: CONSTRUCTION METER		
PROGRAM)		
	SUPERSEDES	DATED
	DI 55.27	April 21, 2000

- 2. Construction and maintenance related activities (see Tab 2).
- b. No customer inside or outside the boundaries of the City of San Diego Water Department shall resell any portion of the water delivered through a fire hydrant by the City of San Diego Water Department.
- c. The City of San Diego allows for the issuance of a temporary fire hydrant meter for a period not to exceed 12 months (365 days). An extension can only be granted in writing from the Water Department Director for up to 90 additional days. A written request for an extension by the consumer must be submitted at least 30 days prior to the 12 month period ending. No extension shall be granted to any customer with a delinquent account with the Water Department. No further extensions shall be granted.
- d. Any customer requesting the issuance of a fire hydrant meter shall file an application with the Meter Section. The customer must complete a "Fire Hydrant Meter Application" (Tab 1) which includes the name of the company, the party responsible for payment, Social Security number and/or California ID, requested location of the meter (a detailed map signifying an exact location), local contact person, local phone number, a contractor's license (or a business license), description of specific water use, duration of use at the site and full name and address of the person responsible for payment.
- e. At the time of the application the customer will pay their fees according to the schedule set forth in the Rate Book of Fees and Charges, located in the City Clerk's Office. All fees must be paid by check, money order or cashiers check, made payable to the City Treasurer. Cash will not be accepted.
- f. No fire hydrant meters shall be furnished or relocated for any customer with a delinquent account with the Water Department.
- g. After the fees have been paid and an account has been created, the

CITY OF SAN DIEGO CALIFORNIA DEPARTMENT INSTRUCTIONS	NUMBER DI 55.27	DEPARTMENT Water Department
SUBJECT	PAGE 60F 10	EFFECTIVE DATE
FIRE HYDRANT METER PROGRAM (FORMERLY: CONSTRUCTION METER PROGRAM)		October 15, 2002
	SUPERSEDES	DATED
	DI 55.27	April 21, 2000

meter shall be installed within 48 hours (by the second business day). For an additional fee, at overtime rates, meters can be installed within 24 hours (within one business day).

4.7 **Relocation of Existing Fire Hydrant Meters**

- a. The customer shall call the Fire Hydrant Meter Hotline (herein referred to as "Hotline"), a minimum of 24 hours in advance, to request the relocation of a meter. A fee will be charged to the existing account, which must be current before a work order is generated for the meter's relocation.
- b. The customer will supply in writing the address where the meter is to be relocated (map page, cross street, etc). The customer must update the original Fire Hydrant Meter Application with any changes as it applies to the new location.
- c. Fire hydrant meters shall be read on a monthly basis. While fire hydrant meters and backflow devices are in service, commodity, base fee and damage charges, if applicable, will be billed to the customer on a monthly basis. If the account becomes delinquent, the meter will be removed.

4.8 **Disconnection of Fire Hydrant Meter**

- a. After ten (10) months a "Notice of Discontinuation of Service" (Tab 3) will be issued to the site and the address of record to notify the customer of the date of discontinuance of service. An extension can only be granted in writing from the Water Department Director for up to 90 additional days (as stated in Section 4.6C) and a copy of the extension has not been approved, the meter will be removed after twelve (12) months of use.
- b. Upon completion of the project the customer will notify the Meter Services office via the Hotline to request the removal of the fire hydrant meter and appurtenances. A work order will be generated

CITY OF SAN DIEGO CALIFORNIA	NUMBER	DEPARTMENT
DEPARTMENT INSTRUCTIONS	DI 55.27	Water Department
SUBJECT		EFFECTIVE DATE
	PAGE 70F 10	
FIRE HYDRANT METER PROGRAM		October 15, 2002
(FORMERLY: CONSTRUCTION METER		
PROGRAM)		
	SUPERSEDES	DATED
	DI 55.27	April 21, 2000

for removal of the meter.

- c. Meter Section staff will remove the meter and backflow prevention assembly and return it to the Meter Shop. Once returned to the Meter Shop the meter and backflow will be tested for accuracy and functionality.
- d. Meter Section Staff will contact and notify Customer Services of the final read and any charges resulting from damages to the meter and backflow or its appurtenance. These charges will be added on the customer's final bill and will be sent to the address of record. Any customer who has an outstanding balance will not receive additional meters.
- e. Outstanding balances due may be deducted from deposits and any balances refunded to the customer. Any outstanding balances will be turned over to the City Treasurer for collection. Outstanding balances may also be transferred to any other existing accounts.

5. **EXCEPTIONS**

5.1 Any request for exceptions to this policy shall be presented, in writing, to the Customer Support Deputy Director, or his/her designee for consideration.

6. MOBILE METER

- 6.1 Mobile meters will be allowed on a case by case basis. All mobile meters will be protected by an approved backflow assembly and the minimum requirement will be a Reduced Pressure Principal Assembly. The two types of Mobile Meters are vehicle mounted and floating meters. Each style of meters has separate guidelines that shall be followed for the customer to retain service and are described below:
 - a) Vehicle Mounted Meters: Customer applies for and receives a City owned Fire Hydrant Meter from the Meter Shop. The customer mounts the meter on the vehicle and brings it to the Meter Shop for

CITY OF SAN DIEGO CALIFORNIA	NUMBER DI 55.27	DEPARTMENT
DEPARTMENT INSTRUCTIONS SUBJECT	DI 55.27	Water Department EFFECTIVE DATE
SUBJECT	PAGE 80F 10	EFFECTIVE DATE
FIRE HYDRANT METER PROGRAM (FORMERLY: CONSTRUCTION METER PROGRAM)		October 15, 2002
	SUPERSEDES	DATED
	DI 55.27	April 21, 2000

inspection. After installation is approved by the Meter Shop the vehicle and meter shall be brought to the Meter Shop on a monthly basis for meter reading and on a quarterly basis for testing of the backflow assembly. Meters mounted at the owner's expense shall have the one year contract expiration waived and shall have meter or backflow changed if either fails.

- b) Floating Meters: Floating Meters are meters that are not mounted to a vehicle. (Note: All floating meters shall have an approved backflow assembly attached.) The customer shall submit an application and a letter explaining the need for a floating meter to the Meter Shop. The Fire Hydrant Meter Administrator, after a thorough review of the needs of the customer, (i.e. number of jobsites per day, City contract work, lack of mounting area on work vehicle, etc.), may issue a floating meter. At the time of issue, it will be necessary for the customer to complete and sign the "Floating Fire Hydrant Meter Agreement" which states the following:
 - 1) The meter will be brought to the Meter Shop at 2797 Caminito Chollas, San Diego on the third week of each month for the monthly read by Meter Shop personnel.
 - 2) Every other month the meter will be read and the backflow will be tested. This date will be determined by the start date of the agreement.

If any of the conditions stated above are not met the Meter Shop has the right to cancel the contract for floating meter use and close the account associated with the meter. The Meter Shop will also exercise the right to refuse the issuance of another floating meter to the company in question.

Any Fire Hydrant Meter using reclaimed water shall not be allowed use again with any potable water supply. The customer shall incur the cost of replacing the meter and backflow device in this instance.

CITY OF SAN DIEGO CALIFORNIA	NUMBER	DEPARTMENT
DEPARTMENT INSTRUCTIONS	DI 55.27	Water Department
SUBJECT	PAGE 90F 10	EFFECTIVE DATE
FIRE HYDRANT METER PROGRAM (FORMERLY: CONSTRUCTION METER PROGRAM)		October 15, 2002
	SUPERSEDES	DATED
	DI 55.27	April 21, 2000

7. <u>FEE AND DEPOSIT SCHEDULES</u>

7.1 **Fees and Deposit Schedules:** The fees and deposits, as listed in the Rate Book of Fees and Charges, on file with the Office of the City Clerk, are based on actual reimbursement of costs of services performed, equipment and materials. Theses deposits and fees will be amended, as needed, based on actual costs. Deposits, will be refunded at the end of the use of the fire hydrant meter, upon return of equipment in good working condition and all outstanding balances on account are paid. Deposits can also be used to cover outstanding balances.

All fees for equipment, installation, testing, relocation and other costs related to this program are subject to change without prior notification. The Mayor and Council will be notified of any future changes.

8. UNAUTHORIZED USE OF WATER FROM A HYDRANT

- 8.1 Use of water from any fire hydrant without a properly issued and installed fire hydrant meter is theft of City property. Customers who use water for unauthorized purposes or without a City of San Diego issued meter will be prosecuted.
- 8.2 If any unauthorized connection, disconnection or relocation of a fire hydrant meter, or other connection device is made by anyone other than authorized Water Department personnel, the person making the connection will be prosecuted for a violation of San Diego Municipal Code, Section 67.15. In the case of a second offense, the customer's fire hydrant meter shall be confiscated and/or the deposit will be forfeited.
- 8.3 Unauthorized water use shall be billed to the responsible party. Water use charges shall be based on meter readings, or estimates when meter readings are not available.
- 8.4 In case of unauthorized water use, the customer shall be billed for all applicable charges as if proper authorization for the water use had been obtained, including but not limited to bi-monthly service charges, installation charges and removal charges.

CITY OF SAN DIEGO CALIFORNIA	NUMBER	DEPARTMENT
DEPARTMENT INSTRUCTIONS	DI 55.27	Water Department
SUBJECT		EFFECTIVE DATE
	PAGE 10 OF 10	
FIRE HYDRANT METER PROGRAM		October 15, 2002
(FORMERLY: CONSTRUCTION METER		
PROGRAM)		
	SUPERSEDES	DATED
	DI 55.27	April 21, 2000

8.5 If damage occurs to Water Department property (i.e. fire hydrant meter, backflow, various appurtenances), the cost of repairs or replacements will be charged to the customer of record (applicant).

Water Department Director

- Tabs: 1. Fire Hydrant Meter Application
 - 2. Construction & Maintenance Related Activities With No Return To Sewer
 - 3. Notice of Discontinuation of Service

APPENDIX

Administering Division:	Customer Support Division
Subject Index:	Construction Meters Fire Hydrant Fire Hydrant Meter Program Meters, Floating or Vehicle Mounted Mobile Meter Program, Fire Hydrant Meter
Distribution:	DI Manual Holders

City of San Diero	Application f	or Fire (EX	HIBIT A)			
PUBLIC UTILITIES	Hydrant Met	er		(For Office I	Use Only)	
Naka Antaria			NS REQ		FAC#	
	METER SHOP	(619) 527-7449	DATE		BY	
Meter Informatio			Application Date	F	Requested Insta	ll Date:
Fire Hydrant Location: (Attach I	Detailed Map//Thomas Bros. I	Map Location or Const	ruction drawing.) <u>Zip:</u>	-	<u>T.B.</u>	G.B. (CITY USE)
Specific Use of Water:						
Any Return to Sewer or Storm I	Drain, If so , explain:					
Estimated Duration of Meter Us	se:			C c	heck Box if Recl	aimed Water
Company Information						an a
Company Name:		and the second secon				Naka Propinsi matempo unt a antera por
Mailing Address:						r.
City:	State	e: Z	ip:	Phone	:()	
*Business license#		*Cont	ractor license#	l	. /	
A Copy of the Contracto	r's license OR Business	License is requi	red at the time	of meter i	ssuance.	
Name and Title of Bil (PERSON IN ACCOUNTS PAYABLE)	lling Agent:			Phone	:()	
Site Contact Name a	nd Title:			Phone	:()	
Responsible Party Na	ame:			Title:		2
Cal ID#				Phone	:()	
Signature:	•	Da	ite:			4: -
Guarantees Payment of all Charges	Resulting from the use of this Me	ter. Insures that employe	ees of this Organization	understand th	e proper use of Fi	re Hydrant Meter
		5 A.3				and a second
Fire Hydrant Mete	er Removal Requ		Requested R	emoval Dat	te:	
Provide Current Meter Location	if Different from Above:	n 11940				
Signature:		1	Title:		Date:	р С с т
Phone: ()		Pager:	()			a xii a 2 1
		-	••••••••••••••••••••••••••••••••••••••			
City Meter	Private Meter					
Contract Acct #:	1	Deposit Amount:	\$ 936.00	Fees Amou	unt: \$ 62.	00
Meter Serial #		Meter Size:)5	Meter Ma	ke and Style:	6-7

Backflow Size:

Signature:

Backflow #

Name:

Backflow

Make and Style:

Date:

WATER USES WITHOUT ANTICIPATED CHARGES FOR RETURN TO SEWER

Auto Detailing Backfilling Combination Cleaners (Vactors) Compaction Concrete Cutters Construction Trailers Cross Connection Testing Dust Control Flushing Water Mains Hydro Blasting Hydro Seeing Irrigation (for establishing irrigation only; not continuing irrigation) Mixing Concrete Mobile Car Washing Special Events Street Sweeping Water Tanks Water Trucks Window Washing

Note:

1. If there is any return to sewer or storm drain, then sewer and/or storm drain fees will be charges.

Date

Name of Responsible Party Company Name and Address Account Number:

Subject: Discontinuation of Fire Hydrant Meter Service

Dear Water Department Customer:

The authorization for use of Fire Hydrant Meter #_____, located at *(Meter Location Address)* ends in 60 days and will be removed on or after *(Date Authorization Expires)*. Extension requests for an additional 90 days must be submitted in writing for consideration 30 days prior to the discontinuation date. If you require an extension, please contact the Water Department, or mail your request for an extension to:

City of San Diego Water Department Attention: Meter Services 2797 Caminito Chollas San Diego, CA 92105-5097

Should you have any questions regarding this matter, please call the Fire Hydrant Hotline at (619)_____-

Sincerely,

.

Water Department

APPENDIX C

MATERIALS TYPICALLY ACCEPTED BY CERTIFICATE OF COMPLIANCE

MATERIALS TYPICALLY ACCEPTED BY CERTIFICATE OF COMPLIANCE

- 1. Soil amendment
- 2. Fiber mulch
- 3. PVC or PE pipe up to 16 inch diameter
- 4. Stabilizing emulsion
- 5. Lime
- 6. Preformed elastomeric joint seal
- 7. Plain and fabric reinforced elastomeric bearing pads
- 8. Steel reinforced elastomeric bearing pads
- 9. Waterstops (Special Condition)
- 10. Epoxy coated bar reinforcement
- 11. Plain and reinforcing steel
- 12. Structural steel
- 13. Structural timber and lumber
- 14. Treated timber and lumber
- 15. Lumber and timber
- 16. Aluminum pipe and aluminum pipe arch
- 17. Corrugated steel pipe and corrugated steel pipe arch
- 18. Structural metal plate pipe arches and pipe arches
- 19. Perforated steel pipe
- 20. Aluminum underdrain pipe
- 21. Aluminum or steel entrance tapers, pipe downdrains, reducers, coupling bands and slip joints
- 22. Metal target plates
- 23. Paint (traffic striping)
- 24. Conductors
- 25. Painting of electrical equipment
- 26. Electrical components
- 27. Engineering fabric
- 28. Portland Cement
- 29. PCC admixtures
- 30. Minor concrete, asphalt
- 31. Asphalt (oil)
- 32. Liquid asphalt emulsion
- 33. Ероху

APPENDIX D

SAMPLE CITY INVOICE WITH CASH FLOW FORECAST

City of San Diego, CM&FS Div., 9753 Chesapeake Drive, SD CA 92123

Project Name:

Work Order No or Job Order No.

City Purchase Order No.

Resident Engineer (RE):

RE Phone#: Fax#:





Item #	Item Description		Contract Authorization				Previo	Previous Totals To Date This Estimate Totals to Date								
		Unit	Price		Qty		Extension		%/QTY		Amount	% / QTY		Amount	% / QTY	mount
1						\$		-		\$			\$	-	0.00	\$ -
2						\$		-		\$			\$	-	0.00%	\$ -
3						\$		-		\$	-		\$	-	0.00%	\$ -
4						\$		-		\$	-		\$	-	0.00%	\$ -
5						\$		-		\$	-		\$	-	0.00%	\$ -
6						\$		-		\$	-		\$	-	0.00%	\$ -
7						\$		-		\$	-		\$	-	0.00%	\$ -
8						\$		-		\$	-		\$	-	0.00%	\$ -
5						\$		-		\$	-		\$	-	0.00%	\$ -
6						\$				\$	-		\$	-	0.00%	\$ -
7						\$		-		\$	-		\$	-	0.00%	\$ -
8						\$				\$	-		\$	-	0.00%	\$ -
9						\$		-	•	\$	-		\$	-	0.00%	\$ -
10						\$		-		\$	-		\$	-	0.00%	\$ -
11						\$		-		\$	-		\$	-	0.00%	\$ -
12						\$		-		\$	-		\$	-	0.00%	\$ -
13						\$		-		\$	-		\$	-	0.00%	\$ -
14					•	\$		-		\$	-		\$	-	0.00%	\$ -
15						\$		-		\$	-		\$	-	0.00%	\$ -
16						\$		-		\$	-		\$	-	0.00%	\$ -
17	Field Orders					\$		-		\$	-		\$	-	0.00%	\$ -
						\$		-		\$	-		\$	-	0.00%	\$ -
	CHANGE ORDER No.				\mathbf{V}_{-}	\$		-		\$	-		\$	-	0.00%	\$ -
						\$		-		\$	-		\$	-	0.00%	\$ -
	Total Authorized Amou	nt (inclu	ding approved C	hangé	Order)	\$		-		\$	-		\$	-	Total Billed	\$ -
	SUMMARY	•								-						
	A. Original Contract Amount		\$ -		I c	ertify	that the ma	aterial	S	1	Retention	and/or I	Escrow	Payment S	Schedule	
	B. Approved Change Order #00 Thru #00		\$ -		hav	ve beer	n received	by me	in	Total	Retention Re	auired as	of this b	oilling (Item E)	\$0.00
	C. Total Authorized Amount (A+B)		\$ -		the qu	ality a	nd quantit	ty spec	ified) or in Escrov		\$0.00
	D. Total Billed to Date		<u>s</u> -			5										 \$0.00
	E. Less Total Retention (5% of D)		\$ -		Resident Engineer			Add'I Amt to Withhold in PO/Transfer in Escrow: Amt to Release to Contractor from PO/Escrow:								
	F. Less Total Previous Payments		\$ -									2011140			-	
	G. Payment Due Less Retention		\$0.	.00 -		Constr	uction Eng	ineer								
	H. Remaining Authorized Amount			.00				,		11	actor Signatu					

NOTE: CONTRACTOR TO CALCULATE TO THE 2ND DECIMAL PLACE.

Construction Cash Flow Forecast

"Sewer and Water Group Job 965 (W)"

WBS #:	B18108
Date Submitted:	10/10/2018
NTP Date:	3/23/2018
Final Statement of WD Date:	5/23/2020
Contract #:	K-XX-XXXX-XXX-X
Contract Amount:	\$5,617,000

Year	January	February	March	April	May	June	July	August	September	October	November	December
2018				15,000	25,000	52,000	52,000	100,000	10,000	100,000	100,000	100,000
2019	10,000	10,000	85,000	58,000	100,000	100,000	100,000	100,000	100,000	100,000	1,000,000	1,000,000
2020	100,000	100,000	100,000	1,000,000	1,000,000							
2021												
2022												
2023												
2024												
2025												

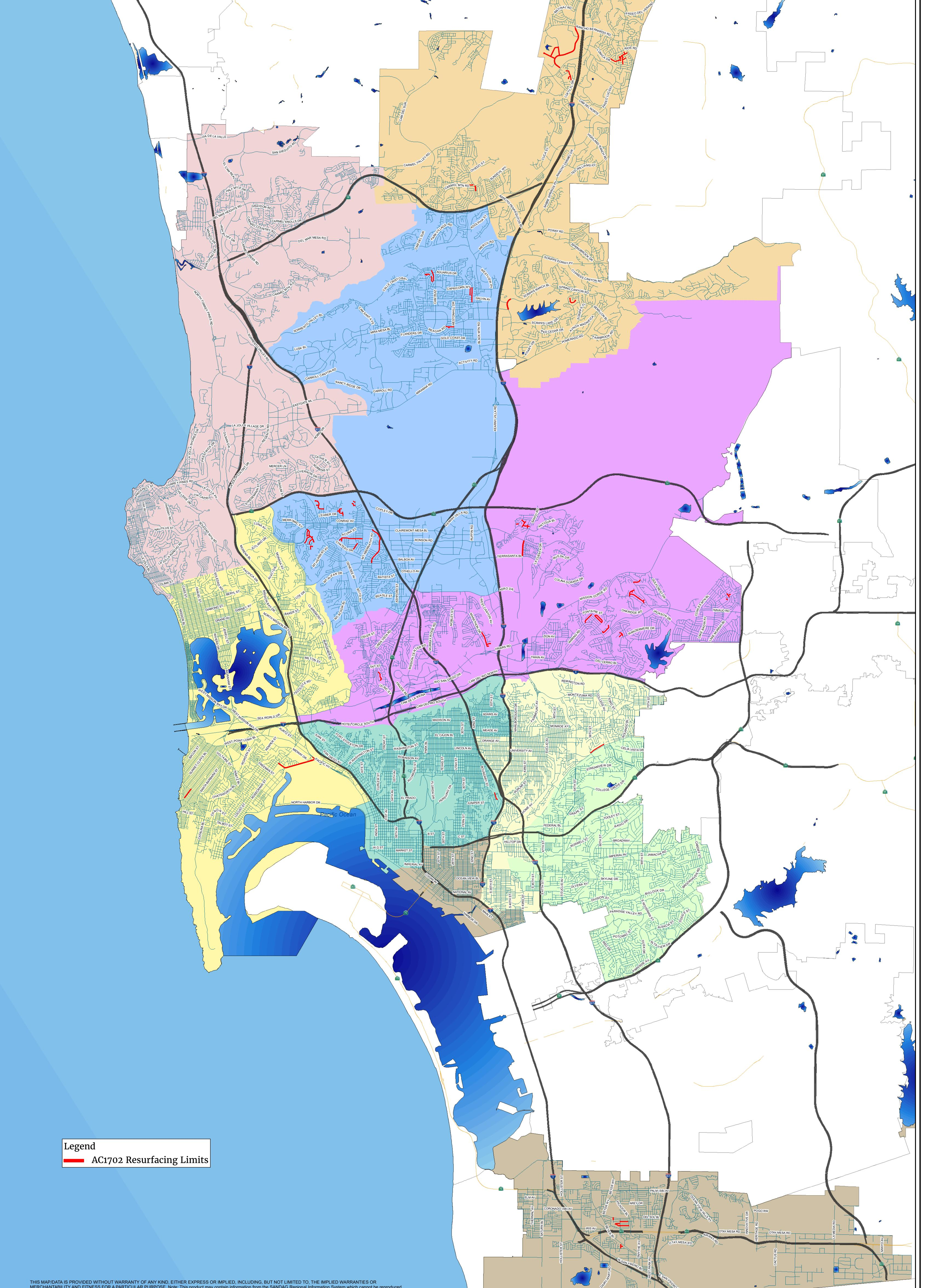
APPENDIX E

LOCATION MAP



ASPHALT RESURFACING GROUP 1702

Jo	ENIOR ENGINEER oshua Lahmann 19-527-7509	PROJECT MANAGER Christopher Hudson 619-527-8081	
0	ROJECT ENGINEER ttone Amore 19-527-8091	CONSTRUCTION PROJECT INFORMATION LINE (619) 533-4207	
TWO DO	PASEO DEL VERALO PASEO DEL VERANO PASEO DEL VERANO		



Asphalt Resurfacing Group 1702 Appendix E - Location Map


SAP ID: B17095

Date: August 15, 2019

COMMUNITY NAME: CLAIREMONT MESA, SERRA MESA, TIERRASANTA, NAVAJO, MIDWAY-PACIFIC HIGHWAY, LINDA VISTA, GREATER NORTH PARK, EASTERN AREA, PENINSULA, OCEAN BEACH, OTAY MESA-NESTOR, SAN YSIDRO

COUNCIL DISTRICT: 2, 3, 5, 6, 7, 8, 9

THIS MAP/DATA IS PROVIDED WITHOUT WARRANTY OF ANY KIND, EITHER EXPRESS OR IMPLIED, INCLUDING, BUT NOT LIMITED TO, THE IMPLIED WARRANTIES OR MERCHANTABILITY AND FITNESS FOR A PARTICULAR PURPOSE. Note: This product may contain information from the SANDAG Regional Information System which cannot be reproduced without the written permission of SANDAG. This product may contain information reproduce with permission granted by RAND MCNALLY & COMPANY© to SanGIS. This map is copyrighted by RAND MCNALLY & COMPANY©. It is unlawful to copy or reproduce all or any part therof, whether for personal use or resale, without the prior, written permission of RAND MCNALLY & COMPANY

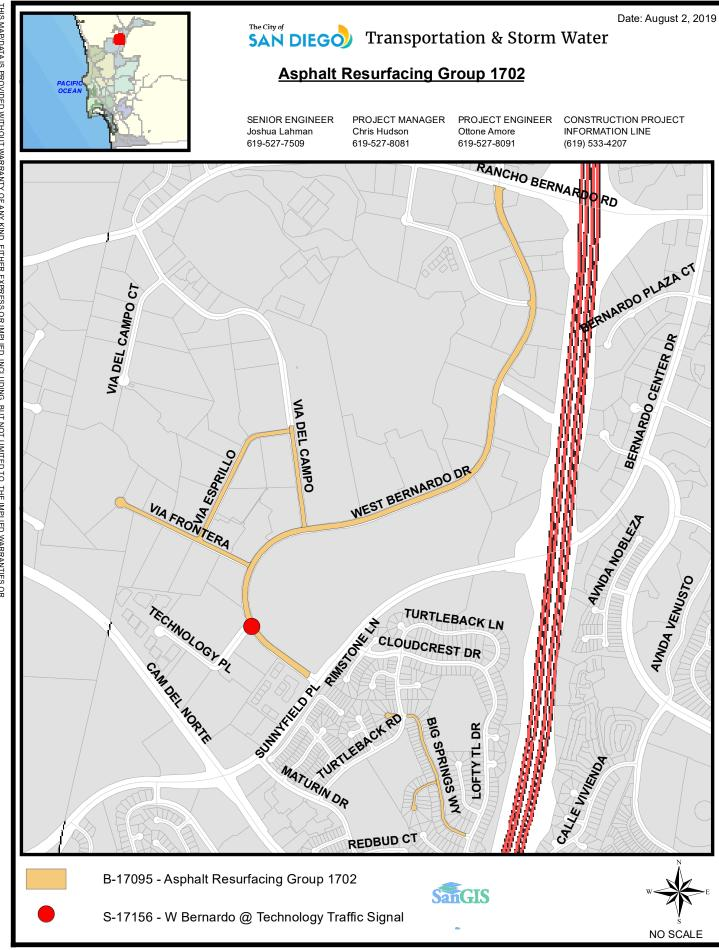


NO SCALE

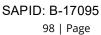
96 | Page

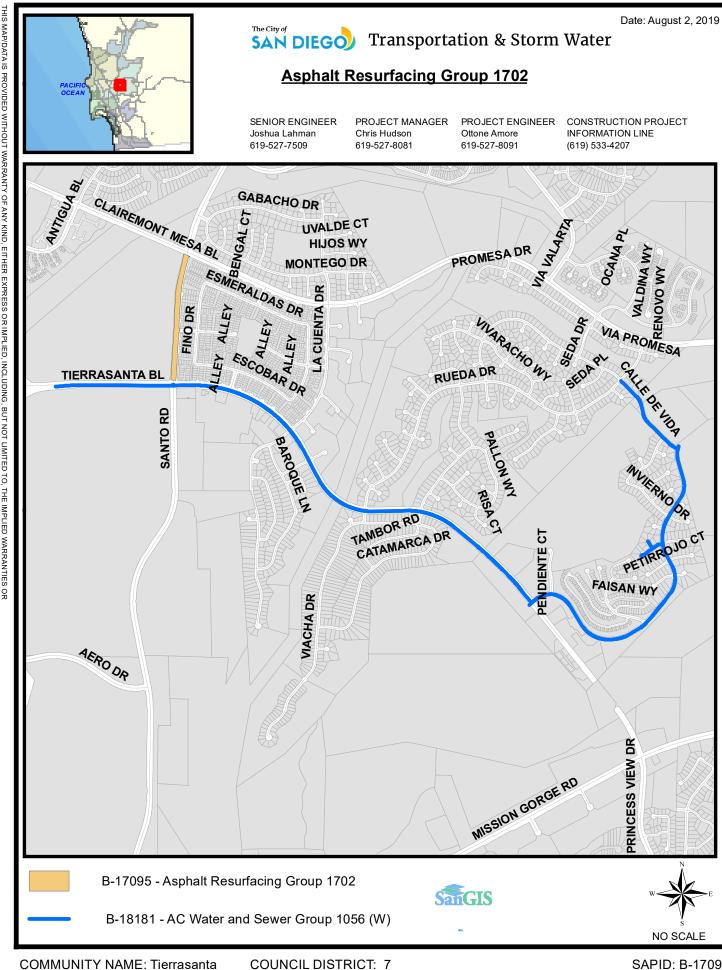
APPENDIX F

ADJACENT PROJECT MAPS



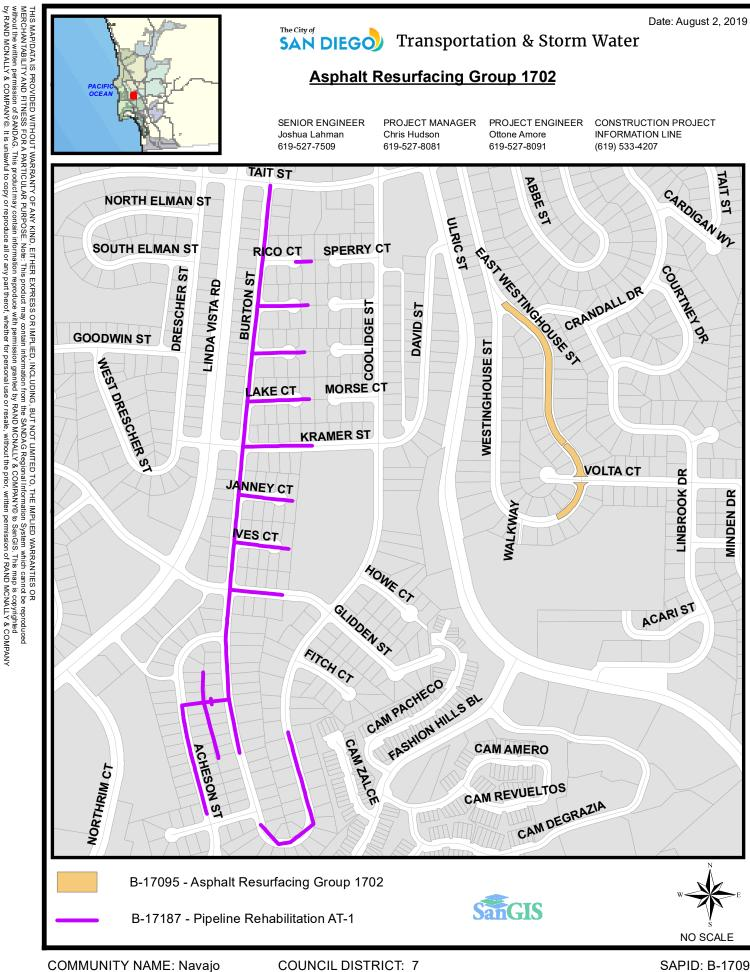
THIS MAP/DATA IS PROVIDED WITHOUT WARRANTY OF ANY KIND, EITHER EXPRESS OR IMPLIED, INCLUDING, BUT NOT LIMITED TO, THE IMPLIED WARRANTIES OR MERCHAN IABILITY AND FITNESS FOR A PARTICULAR PURPOSE. Note: This producet may contain information from the SANDAG Regional Information System which cannot be reproduced without the written permission of SANDAG. This productinary contain information from the GAND MCNALLY & COMPANY® to SAGIS. This map is copylighted by RAND MCNALLY & COMPANY®. It is unlawful to copy or reproduce all or any part therof, whether for personal use or resale, without the prior, written permission of RAND MCNALLY & COMPANY.



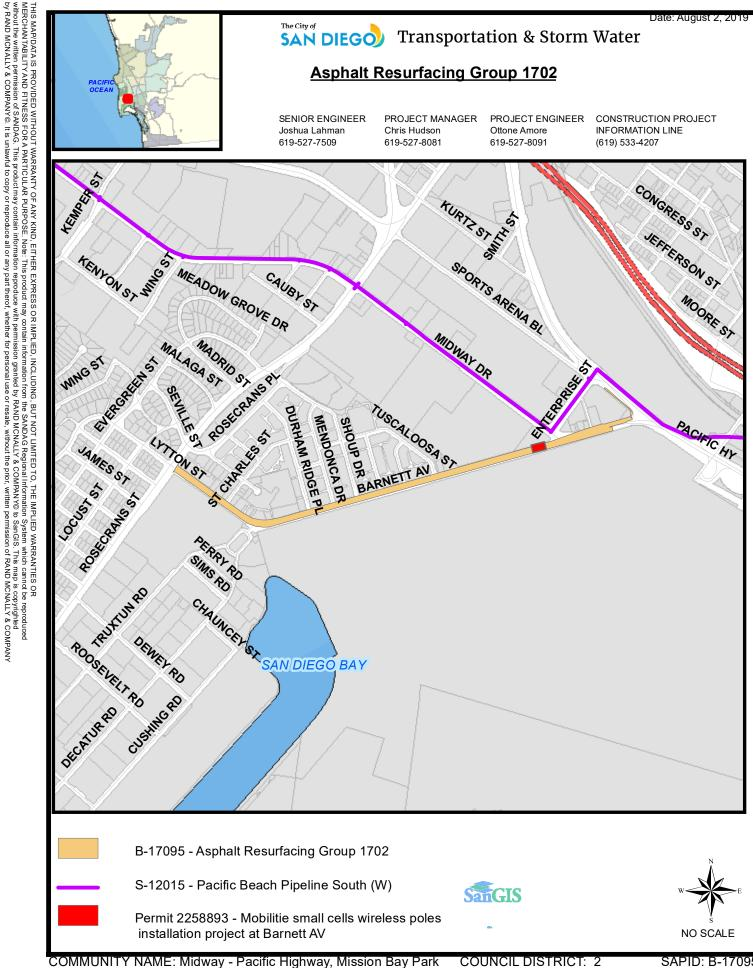


Asphalt Resurfacing Group 1702 Appendix F - Adjacent Project Maps

SAPID: B-17095 99 | Page



Asphalt Resurfacing Group 1702 Appendix F - Adjacent Project Maps SAPID: B-17095 100 | Page



Asphalt Resurfacing Group 1702 Appendix F - Adjacent Project Maps COUNCIL DISTRICT: 2

APPENDIX G

CONTRACTOR'S DAILY QUALITY CONTROL INSPECTION REPORT

Appendix G

City of San Diego Asphalt Concrete Overlay

Contractor's Daily Quality Control Inspection Report

Project Title:		Date:	
Locations:	1		
	2		
	3		
Asphalt Mix Specifica	tion: Attached Supp	lier:	
Dig out Locations:	1		
	2		
	3		
Tack Coat Application			
	1		
	2		
	3		
Asphalt Temperature	e at Placement @ Locations:		
Asphalt remperature			
	1		
	2		
	3		
Asphalt Depth @Loca	ations:		
	1.		
Compaction Test Res	ult @Locations:		
	1		
	2		
	3		

Location and nature of defects:

1				
2				
3				
Remedial and Corrective A	ctions taken or proposed	for Engineer's a	approval:	
1				
2				
3				
Date's City Laboratory repr	esentative was present:			
1				
2				
3				
Verified the following:			Initials:	
1. Proper Storage of I	Materials & Equipment			
2. Proper Operation of	of Equipment			
3. Adherence to Plans	s and Specs			
4. Review of QC Tests				
5. Safety Inspection				
Deviations from QCP	_ (see attached)			
Quality Control Plan Admir	histrator's Signature:	Date	Signed:	

APPENDIX H

HAZARDOUS LABEL/FORMS

	HAZARDOUS)
	WASTE	
61	TATE AND FEDERAL LAW PROHIBITS IMPROPER DISPOSA	1
0	IF FOUND, CONTACT THE NEAREST POLICE, OR PUBLIC SAFETY AUTHORITY, OR THE U.S. ENVIRONMENTAL PROTECTION AGENCY OR THE CALIFORNIA DEPARTMENT OF HEALTH SERVICES	
GEN		
ADD	RESS 24 HR_ ()	State and
CITY	STATE ZIP	
10000	0 MANIFEST DOCUMENT NO DOCUMENT NO / /	-
	TENTE, COMPOSITION	
PRO	PER DOT	
TECI	HNICAL NAME (S)	
UN/N	A NO. WITH PREFIX	
	SICAL STATE HAZARDOUS PROPERTIES O FLAMMABLE O TOXIC	
	HANDLE WITH CARE!	
	CONTAINS HAZARDOUS OR TOXIC WASTES	

INCIDENT/RELEASE ASSESSMENT FORM ¹

If you have an emergency, Call 911

Handlers of hazardous materials are required to report releases. The following is a tool to be used for assessing if a release is reportable. Additionally, a non-reportable release incident form is provided to document why a release is not reported (see back).

<u>Que</u>	stions for Incident Assessment:	YES	NO
1.	Was anyone killed or injured, or did they require medical care or admitted to a hospital for observation?		
2.	Did anyone, other than employees in the immediate area of the release, evacuate?		
3.	Did the release cause off-site damage to public or private property?		
4.	Is the release greater than or equal to a reportable quantity (RQ)?		
5.	Was there an uncontrolled or unpermitted release to the air?		
6.	Did an uncontrolled or unpermitted release escape secondary containment, or extend into any sewers, storm water conveyance systems, utility vaults and conduits, wetlands, waterways, public roads, or off site?		
7.	Will control, containment, decontamination, and/or clean up require the assistance of federal, state, county, or municipal response elements?		
8.	Was the release or threatened release involving an unknown material or contains an unknown hazardous constituent?		
9.	Is the incident a threatened release (a condition creating a substantial probability of harm that requires immediate action to prevent, reduce, or mitigate damages to persons, property, or the environment)?		
10.	Is there an increased potential for secondary effects including fire, explosion, line rupture, equipment failure, or other outcomes that may endanger or cause exposure to employees, the general public, or the environment?		

If the answer is YES to any of the above questions – report the release to the California Office of Emergency Services at 800-852-7550 and the local CUPA daytime: (619) 338-2284, after hours: (858) 565-5255. Note: other state and federal agencies may require notification depending on the circumstances.

Call 911 in an emergency

If all answers are NO, complete a Non Reportable Release Incident Form (page 2 of 2) and keep readily available. Documenting why a "no" response was made to each question will serve useful in the event questions are asked in the future, and to justify not reporting to an outside regulatory agency.

If in doubt, report the release.

¹ This document is a guide for accessing when hazardous materials release reporting is required by Chapter 6.95 of the California Health and Safety Code. It does not replace good judgment, Chapter 6.95, or other state or federal release reporting requirements. 5-02-08 Page 1 of 2

NON REPORTABLE RELEASE INCIDENT FORM

1. RELEASE AND RESPONSE DESC	CRIPTION	Incident #
Date/Time Discovered	Date/Time Discharge	Discharge Stopped 🗌 Yes 🗌 No
Incident Date / Time:	Duc, Time Discharge	
Incident Business / Site Name:		
Incident Address:		
Other Locators (Bldg, Room, Oil Field, L	ease, Well #, GIS)	
Please describe the incident and indicate s		notos Attached?: 🛛 Yes 🗌 No
Indicate actions to be taken to prevent sim	ilar releases from occurring in the fu	iture.

2. ADMINISTRATIVE INFORMATION

Supervisor in charge at time of incident:	Phone:
Contact Person:	Phone:

3. CHEMICAL INFORMATION

Chemical	Quantity	GAL	LBS	□ _{FT³}
Chemical	Quantity	GAL □	LBS	□ _{FT³}
Chemical	Quantity	_{GAL} □	LBS	□ _{FT³}
Clean-Up Procedures & Timeline:				
Completed By:	Phone:			
Print Name:	Title:			

EMERGENCY RELEASE FOLLOW - UP NOTICE REPORTING FORM

	Α	BUSINESS NAME FACILITY EMERGENCY CONTACT & PHONE NUMBER
l	в	INCIDENT MO DAY YR TIME DATE NO TIFIED (use 24 hr time) OES NO TIFIED CONTROL NO.
	С	INCIDENT ADDRESS LOCATION CITY / COMMUNITY COUNTY ZIP
		CHEMICAL OR TRADE NAME (print or type) CAS Number
		CHECK IF CHEMICAL IS LISTED IN 40 CFR 355, APPENDIX A
		PHYSICAL STATE CONTAINED PHYSICAL STATE RELEASED QUANTITY RELEASED SOLID LIQUID GAS SOLID LIQUID GAS
		ENVIRONMENTAL CONTAMINATION TIME OF RELEASE DURATION OF RELEASE AIR WATER GROUND OTHER DURATION DURATION OF RELEASE
		ACTIONS TAKEN
	E	
		KNOWN OR ANTICIPATED HEALTH EFFECTS (Use the comments section for addition information) ACUTE OR IMMEDIATE (explain)
	F	CHRONIC OR DELAYED (explain)
L		NOTKNOWN (explain)
		ADVICE REGARDING MEDICAL ATTENTION NECESSARY FOR EXPOSED INDIVIDUALS
	G	
		COMMENTS (INDICATE SECTION (A - G) AND ITEM WITH COMMENTS OR ADDITIONAL INFORMATION)
	Н	
		CEDTIFICATION: Leastify under populity of law that Libova percendity, evaning and Lam familiar with the information
	I	CERTIFICATION: I certify under penalty of law that I have personally examined and I am familiar with the information submitted and believe the submitted information is true, accurate, and complete. REPORTING FACILITY REPRESENTATIVE (print or type)
		SIGNATURE OF REPORTING FACILITY REPRESENTATIVE DATE:

EMERGENCY RELEASE FOLLOW-UP NOTICE REPORTING FORM INSTRUCTIONS

GENERAL INFORMATION:

Chapter 6.95 of Division 20 of the California Health and Safety Code requires that written emergency release follow-up notices prepared pursuant to 42 U.S.C. § 11004, be submitted using this reporting form. Non-permitted releases of reportable quantities of Extremely Hazardous Substances (listed in 40 CFR 355, appendix A) or of chemicals that require release reporting under section 103(a) of the Comprehensive Environmental Response, Compensation, and Liability Act of 1980 [42 U.S.C. § 9603(a)] must be reported on the form, as soon as practicable, but no later than 30 days, following a release. The written follow-up report is required in addition to the verbal notification.

BASIC INSTRUCTIONS:

- The form, when filled out, reports follow-up information required by 42 U.S.C § 11004. Ensure that all information requested by the form is provided as completely as possible.
- If the incident involves reportable releases of more than one chemical, prepare one report form for each chemical released.
- If the incident involves a series of separate releases of chemical(s) at different times, the releases should be reported on separate reporting forms.

SPECIFIC INSTRUCTIONS:

Block A: Enter the name of the business and the name and phone number of a contact person who can provide detailed facility information concerning the release.

Block B: Enter the date of the incident and the time that verbal notification was made to OES. The OES control number is provided to the caller by OES at the time verbal notification is made. Enter this control number in the space provided.

Block C: Provide information pertaining to the location where the release occurred. Include the street address, the city or community, the county and the zip code.

Block D: Provide information concerning the specific chemical that was released. Include the chemical or trade name and the Chemical Abstract Service (CAS) number. Check all categories that apply. Provide best available information on quantity, time and duration of the release.

Block E: Indicate all actions taken to respond to and contain the release as specified in 42 U.S.C. § 11004(c).

Block F: Check the categories that apply to the health effects that occurred or could result from the release. Provide an explanation or description of the effects in the space provided. Use Block H for additional comments/information if necessary to meet requirements specified in 42 U.S.C. § 11004(c).

Block G: Include information on the type of medical attention required for exposure to the chemical released. Indicate when and how this information was made available to individuals exposed and to medical personnel, if appropriate for the incident, as specified in 42 U.S.C. § 11004(c).

Block H: List any additional pertinent information.

Block I: Print or type the name of the facility representative submitting the report. Include the official signature and the date that the form was prepared.

MAIL THE COMPLETED REPORT TO:

State Emergency Response Commission (SERC) Attn: Section 304 Reports Hazardous Materials Unit 3650 Schriever Avenue Mather, CA 95655

NOTE: Authority cited: Sections 25503, 25503.1 and 25507.1, Health and Safety Code. Reference: Sections 25503(b)(4), 25503.1, 25507.1, 25518 and 25520, Health and Safety Code.

APPENDIX I

SAMPLE OF PUBLIC NOTICE

FOR SAMPLE REFERENCE ONLY





CONSTRUCTION NOTICE PROJECT TITLE

Work on your street will begin within one week to

replace the existing water mains servicing your community.

The work will consist of:

- Saw-cutting and trench work on Ingulf Street from Morena Boulevard to Galveston Street to install new water mains, water laterals and fire hydrants.
- Streets where trenching takes place will be resurfaced and curb ramps will be upgraded to facilitate access for persons with disabilities where required.
- This work is anticipated to be complete in your community by December 2016.

How your neighborhood may be impacted:

- Water service to some properties during construction will be provided by a two-inch highline pipe that will run along the curb. To report a highline leak call 619-515-3525.
- Temporary water service disruptions are planned. If planned disruptions impact your property, you will receive advance notice.
- Parking restrictions will exist because of the presence of construction equipment and materials.
- "No Parking" signs will be displayed 72 hours in advance of the work.
- Cars parked in violation of signs will be TOWED.

Hours and Days of Operation: Monday through Friday X:XX AM to X:XX PM.

City of San Diego Contractor: Company Name, XXX-XXX-XXXX



This information is available in alternative formats upon request. Asphalt Resurfacing Group 1702 Appendix I – Sample of Public Notice





CONSTRUCTION NOTICE PROJECT TITLE

Work on your street will begin within one week to replace the existing water mains servicing your community.

The work will consist of:

- Saw-cutting and trench work on Ingulf Street from Morena Boulevard to Galveston Street to install new water mains, water laterals and fire hydrants.
- Streets where trenching takes place will be resurfaced and curb ramps will be upgraded to facilitate access for persons with disabilities where required.
- This work is anticipated to be complete in your community by December 2016.

How your neighborhood may be impacted:

- Water service to some properties during construction will be provided by a two-inch highline pipe that will run along the curb. To report a highline leak call 619-515-3525.
- Temporary water service disruptions are planned. If planned disruptions impact your property, you will receive advance notice.
- Parking restrictions will exist because of the
- presence of construction equipment and materials.
- "No Parking" signs will be displayed 72 hours in advance of the work.
- Cars parked in violation of signs will be TOWED.

Hours and Days of Operation: Monday through Friday X:XX AM to X:XX PM.

City of San Diego Contractor: Company Name, XXX-XXX-XXXX

To contact the City of San Diego: SD Public Works 619-533-4207 | engineering@sandiego.gov | sandiego.gov/CIP

This information is available in alternative formats upon request.

APPENDIX J

ADVANCED METERING INFRASTRUCTURE

Protecting AMI Devices in Meter Boxes and on Street Lights

The Public Utilities Department (PUD) has begun the installation of the Advanced Metering Infrastructure (AMI) technology as a new tool to enhance water meter reading accuracy and efficiency, customer service and billing, and to be used by individual accounts to better manage the efficient use of water. <u>All AMI devices shall be protected per Section 5-2, "Protection", of the 2015 Whitebook.</u>

AMI technology allows water meters to be read electronically rather than through direct visual inspection by PUD field staff. This will assist PUD staff and customers in managing unusual consumption patterns which could indicate leaks or meter tampering on a customer's property.

Three of the main components of an AMI system are the:

A. Endpoints, see Photo 1:



Photo 1


B. AMI Antenna attached to Endpoint (antenna not always required), see Photo 2:



Photo 2

Network Devices, see Photo 3:





AMI endpoints transmit meter information to the AMI system and will soon be on the vast majority of meters in San Diego. These AMI devices provide interval consumption data to the PUD's Customer Support Division. If these devices are damaged or communication is interrupted, this Division will be alerted of the situation. The endpoints are installed in water meter boxes, coffins, and vaults adjacent to the meter. A separate flat round antenna may also be installed through the meter box lid. This antenna is connected to the endpoint via cable. The following proper installation shall be implemented when removing the lid to avoid damaging the antenna, cable, and/or endpoint. Photo 4 below demonstrates a diagram of the connection:



Photo 4

The AMI device ERT/Endpoint/Transmitter shall be positioned and installed as discussed in this Appendix. If the ERT/Endpoint/Transmitter is disturbed, it shall be re-installed and returned to its original installation with the end points pointed upwards as shown below in Photo 5.

The PUD's code compliance staff will issue citations and invoices to you for any damaged AMI devices that are not re-installed as discussed in the Contract Document

Photo 5 below shows a typical installation of an AMI endpoint on a water meter.




Photo 5

Photo 6 below is an example of disturbance that shall be avoided:



Photo 6

You are responsible when working in and around meter boxes. If you encounter these endpoints, use proper care and do not disconnect them from the registers on top of the water meter. If the lid has an antenna drilled through, do not change or tamper with the lid and inform the Resident Engineer immediately about the location of that lid. Refer to Photo 7 below:



Photo 7

Another component of the AMI system are the Network Devices. The Network Devices are strategically placed units (mainly on street light poles) that collect interval meter reading data from multiple meters for transmission to the Department Control Computer. **If you come across any of these devices on street lights that will be removed or replaced (refer to Photos 8 and 9 below), notify AMI Project Manager Arwa Sayed at (619) 362-0121 immediately.**

Photo 8 shows an installed network device on a street light. On the back of each Network Device is a sticker with contact information. See Photo 9. **Call PUD Water Emergency Repairs at 619-515-3525 if your work will impact these street lights.** These are assets that belong to the City of San Diego and you shall be responsible for any costs of disruption of this network.

Photo 8



Network Device

Photo 9



If you encounter any bad installations, disconnected/broken/buried endpoints, or inadvertently damage any AMI devices or cables, notify the Resident Engineer immediately. The Resident Engineer will then immediately contact the AMI Project Manager, Arwa Sayed, at (619) 362-0121.

APPENDIX K

ESTIMATED ASPHALT CONSTRUCTION QUANTITIES

Item Street Group	SAPID	Item Str Gro	reet oup	Street Name	Cross Street 1	Cross Street 2	Council District	TB Map Page	Trash Day	Night Work	Community Planning Area	Functional Classification	Street Length (FT)	Street Width (FT)	Surveyed Cold Mill Street Area (SF)	Asphalt Concrete - Inlay (Tons)	COLD MILL DEPTH (IN)	Speed Hump Remove & Replace (LF)	Excavation (CY)	Asphalt Concrete - Base (Tons)	Crushed Miscellanous Base (tons)	Inlet Markers - WPCP (EA)	Inlet Protection WPCP (EA)	Traffic Detector - Loop Replacem ent (EA)	Traffic Detector Loop Replacement Location	TASK Comments	Coordination
A1 1	SS-027743	A1	1 VI	IA ESPRILLO	VIA FRONTERA	VIA DEL CAMPO	5	1169-H3	3	NO	RANCHO BERNARDO	Residential	1750.00	50.00	87500.0	1575.00	3		2.73	2.84	3.82					3 IN INLAY	Verify that Charter Communication work is completed (04/28/2019 anticipated end of work contact Raymond Harns 858-635-8266 to get confirmation)
A2 1	SS-027697	A2	1 VI	IA DEL CAMPO	WEST BERNARDO DR	VIA ESPRILLO	5	1169-H3	3	NO	RANCHO BERNARDO	Major	1140.00	50.00	57000.0	1026.00	3		15.94	16.57	22.32	3	3	21	9 SB @ W BERNARDI DR, 7 NB, 5 SB @SONY DR	3 IN INLAY . See item SM1	
																										3 IN INLAY At 10966 see item T22.	Verify that Charter Communication work is completed (04/28/2019 anticipated end of work contact Raymond Harns
A3 1 A4 1	SS-027756 SS-027757	A3 A4		IA FRONTERA IA FRONTERA	Cul de Sac VIA ESPRILLO	VIA ESPRILLO WEST BERNARDO DR	5	1169-H4 1169-H4			RANCHO BERNARDO RANCHO BERNARDO	Residential Residential	1055.00 640.00	50.00 48.00	52750.0 30720.0	949.50 552.96	3		3.18 22.06	3.31 22.93	4.45 30.88	1	1	10	EB @W BERNARDO DR	3 IN INLAY	858-635-8266 to get confirmation).
45 2	55-028450	45	2 14			TECHNOLOGY DR	5	1160-14			RANCHO BERNARDO	Major	1015.00	65.00	66040.0	1188.72	3									3 IN INLAY. Pave after Traffic singal B-17156 project complete work (6/30/2019). See Item SM2	S Coordinate work with Nazie Mansury and Fernando Lasaga. To be paved after Traffic singal B-17156 project complete works. Anticipated completion of Traffic signal project is 6/30/2019. Verify that PR001319 SDG&E work is completed (09/30/2019 anticipated end of work contact Natalia Marsman 858-636-6854 to get confirmation).
A6 2	SS-028443	A6				VIA DEL CAMPO	5	1169-H4	4			Major	763.00	65.00	49595.0	892.71	3		1.82	1.89	2.55	1	1	10	SB @VIA FRONTERA	3 IN INLAY See item SM3	
																										3 IN INLAY - Replace 30 If curb and gutter and 120 sf Sidewalk Not of intersection with Technology Pl. See item SM3	th
A7 2	SS-028444	A7		/EST BERNARDO DR /EST BERNARDO DR	TECHNOLOGY DR WEST BERNARDO CT	VIA FRONTERA RANCHO BERNARDO RD	5	1169-H4		YES	RANCHO BERNARDO RANCHO BERNARDO	Major Maior	695.00 1405.00	65.00	45175.0 91325.0	813.15 1643.85	3		0.91	0.95	1.27 23.25	2	2	10	NB @VIA FRONTERA NB @W BERNARDO CT	3 IN INLAY - See item SM3. Caltrans permit required	
-Mo 2								109-12														- É				3 IN INLAY - at 16725 see item T1. Replace 13 lf curb and gutter and	
A9 2 A10 3	SS-028449 SS-004214	A9 A10		VEST BERNARDO DR IG SPRINGS WY	VIA DEL CAMPO TURTLEBACK RD	WEST BERNARDO CT Cul de Sac	5	1169-J3 1169-J4	3 4 Tuesday		RANCHO BERNARDO RANCHO BERNARDO	Major Residential	4140.00 140.00	65.00 30.00	269100.0 4200.0	4843.80 50.40	3		32.73	34.02	45.82	1	1	10	NB @VIA DEL CAMPO	60 sf sidewalk.See item SM3 2 IN INLAY	
A11 3 A12 3		A11	3 BI	IG SPRINGS WY	LOFTY TL DR	MEADOW FLOWER PL Cul de Sac	5	1169-J5	5 Tuesday	NO	RANCHO BERNARDO RANCHO BERNARDO	Residential Residential	750.00	36.00	27000.0	324.00 157.92	2		5.82 206.36		8.15		1			2 IN INLAY 2 IN INLAY	
A13 3	SS-004216	A13	3 BI	IG SPRINGS WY	BIG SPRINGS WY MEADOW FLOWER PL	Cul de Sac TURTLEBACK RD	5	1169-J5	5 Tuesday	NO	RANCHO BERNARDO	Residential Residential	470.00 900.00	28.00 33.00	13160.0 29700.0	356.40	2		30.91	32.13	288.91 43.27	1	1			2 IN INLAY 2 IN INLAY	
	SS-013745 SS-013746	A14	4 H	ORADO RD	BERNARDO OAKS DR RAMADA DR	FELICE DR BERNARDO OAKS DR		1170-B4	4 Tuesday	NO	RANCHO BERNARDO RANCHO BERNARDO	Residential Residential	245.00 785.00	34.00 34.00	8330.0 26690.0	99.96 320.28	2			18.27						2 IN INLAY 2 IN INLAY	
A16 4	SS-013742	A16	4 H	ORADO RD	HISPANO DR	RAMADA DR	5	1170-B4	4 Tuesday	NO	RANCHO BERNARDO	Residential Residential	227.00	35.00	7945.0	95.34	2									2 IN INLAY	
A17 4	SS-013739 SS-013738				ROCA DR SAMBROSA PI	SAMBROSA PL GABARDA RD	5		3 Tuesday 3 Tuesday		RANCHO BERNARDO RANCHO BERNARDO	Residential Residential	210.00 350.00	34.00 34.00	7140.0 11900.0	85.68 142.80	2									2 IN INLAY 2 IN INLAY	
A19 4	SS-023957	A19	4 SA	AMBROSA PL	HORADO RD	Cul de Sac	5	1170-C3	3 Tuesday	NO	RANCHO BERNARDO	Residential	280.00	28.00	7840.0	94.08	2									2 IN INLAY	
A20 4	SS-013740 SS-024354				SARAPE DR SENDA RD	ROCA DR PIPO RD	5		3 Tuesday 4 Tuesday		RANCHO BERNARDO RANCHO BERNARDO	Residential Residential	226.00 324.00	34.00 34.00	7684.0	92.21 132.19	2					1	1			2 IN INLAY 2 IN INLAY	
A22 4	SS-024353	A22	4 SA	ARAPE DR	PIPO RD	HORADO RD	÷	1170-C4	4 Tuesday	NO	RANCHO BERNARDO	Residential	625.00	34.00	21250.0	255.00	2									2 IN INLAY	
A23 4 A24 4				ORADO RD ORADO RD	HORADO CT SENDA PL	SARAPE DR HORADO CT	5		4 Tuesday 4 Tuesday		RANCHO BERNARDO RANCHO BERNARDO	Residential Residential	414.00 225.00	34.00 34.00	14076.0 7650.0	168.91 91.80	2									2 IN INLAY 2 IN INLAY	
A25 4	SS-021865	A25	4 PI	IPO RD	SARAPE DR	ROCA DR	5	1170-C4	4 Tuesday	NO	RANCHO BERNARDO	Residential	505.00	30.00	15150.0	181.80	2									2 IN INLAY	
A26 4 A27 4	SS-024771 SS-013737				HORADO RD HORADO RD	Cul de Sac Cul de Sac	5				RANCHO BERNARDO RANCHO BERNARDO	Residential Residential	150.00 296.00	30.00 28.00	4500.0 8288.0	54.00 99.46	2									2 IN INLAY 2 IN INLAY	
A28 4	SS-013744	A28	4 H	ORADO RD	FELICE DR	SENDA PL	5	1170-C4	4 Tuesday	NO	RANCHO BERNARDO	Residential	230.00	36.00	8280.0	99.36	2									2 IN INLAY	
	SS-024355 SS-023956				MANTILLA RD Cul de Sac	SENDA RD SAMANTHA AV					RANCHO BERNARDO RANCHO PENASQUITOS	Residential Residential	280.00 380.00	34.00 28.00	9520.0 10640.0	114.24 127.68	2		4.15	4.32	5.81					2 IN INLAY 2 IN INLAY	
	SS-023955				SAMANTHA AV	Cul de Sac					RANCHO PENASQUITOS	Residential	150.00	28.00	4200.0	50.40	2			0.63	0.85					2 IN INLAY	
A32 7	SS-004337	A32	7 BI	LACK MTN RD	FALL RIVER WY	CARMEL MTN RD	5	1189-D4	4 Tuesday	YES	RANCHO PENASQUITOS	Prime	675.00	78.00	52650.0	947.70	3		9.09	9.45	12.73		1			3 IN Inlay. At 13450 Sawtooth St at SE corner intersection Black Mountain Rd and Fall River Wy see item T28. See item SM4	
A33 8	SS-025962	A33	8 SL	URCO DR	SANTA ARMINTA AV	TORRELL WY	6	1209-B1	1 Tuesday	NO	MIRA MESA	Residential	307.00	36.00	11052.0	132.62	2									2 IN INLAY See item SM5. Pave after SDG&E anticipated end 07/01/2019	Contact: Louis B. Davis at 858-636-6931 to verify that SDG&E work is completed (07/01/2019 anticipated end of work)
A34 8	SS-025961	A34	8 SL	URCO DR	ZAPATA AV	CALLE PINO	6	1209-B1	1 Tuesday	NO	MIRA MESA	Residential	855.00	34.00	29070.0	348.84	2		4.85	5.04	6.79					2 IN INLAY Pave after SDG&E anticipated end 07/01/2019	Contact: Louis B. Davis at 858-636-6931 to verify that SDG&E work is completed (07/01/2019 anticipated end of work)
A35 8	SS-025960	A35	8 SL	URCO DR	CALLE PINO	SANTA ARMINTA AV	6	1209-B1	1 Tuesday	NO	MIRA MESA	Residential	256.00	34.00	8704.0	104.45	2									2 IN INLAY. See item SM5 Pave after SDG&E anticipated end 07/01/2019	Contact: Louis B. Davis at 858-636-6931 to verify that SDG&E work is completed (07/01/2019 anticipated end of work)
A36 8 A37 9	SS-026787 SS-005519				ZAPATA AV DEDO PL	CALLE PINO SANTA ARMINTA AV	6		2 Tuesday 1 Tuesday			Residential Residential	776.00 445.00	32.00 32.00	24832.0 14240.0	297.98 170.88	2		16.67	17.33	23.33					2 IN INLAY Pave after SDG&E anticipated end 07/01/2019 2 IN INLAY	Contact: Louis B. Davis at 858-636-6931 to verify that SDG&E work is completed (07/01/2019 anticipated end of work)
A38 9	SS-005518	A38	9 C/	ALLE DEL HUMO	AVNDA DEL GATO Cul de Sac	DEDO PL CALLE DEL HUMO	6	1209-B1	1 Tuesday 1 Tuesday	NO	MIRA MESA	Residential Residential	206.00 134.00	32.00 45.00	6592.0	79.10 72.36	2			17.33	23.33 6.36					2 IN INLAY 2 IN INLAY	
A40 10	SS-011540	A40 1	10 FF	ROBISHER ST	REAGAN RD	FROBISHER CR	6	1209-C4	4 Tuesday	NO	MIRA MESA	Residential	132.00	32.00	4224.0	50.69	2		16.73	17.39	23.42					2 IN INLAY	
	SS-011541 SS-011539				FROBISHER CR FROBISHER ST	WESTONHILL DR Cul de Sac			4 Tuesday 4 Tuesday			Residential Residential	677.00 142.00	32.00 45.00	21664.0 6390.0	259.97 76.68	2		82.85	86.12	115.99	$ \neg $		+		2 IN INLAY 2 IN INLAY	
A43 11	SS-021551	A43 1	11 PE	EGASUS AV	DELPHINUS WY	PENTICTON WY	6	1209-D2	2 Tuesday	NO	MIRA MESA	Residential	260.00	38.00	9880.0	118.56	2		3.88		5.43					2 IN INLAY	
	SS-021550 SS-008196				PENTICTON WY PENTICTON WY	CAPRICORN WY CAPRICORN WY			2 Tuesday 2 Tuesday			Residential Residential	1056.00 1021.00	38.00 34.00	40128.0 34714.0		2			86.88 58.97	117.01 79.42			+		2 IN INLAY 2 IN INLAY	
	SS-021552				LIBRA DR	DELPHINUS WY			2 Tuesday			Residential	265.00	37.00	9805.0	117.66	2				1.36					2 IN INLAY	
A48 11	SS-021553	A48 1	11_ PE	EGASUS AV	GEMINI AV	LIBRA DR	6	1209-D	3 Tuesday	NO	MIRA MESA	Prime	405.00	38.00	15390.0	184.68	2									2 IN INLAY	
					ERMA RD	AFFINITY CT		1209-F3				Major	690.00				3		27.36	28.44	38.31		2		19 S/B @ MIRA MESA BL, 14 N/B @ ERMA	3 IN INLAY NIGHT WORK	
A50 12	SS-024553			CRIPPS RANCH BL	MIRA MESA BL	ERMA RD	5	1209-F3	3	YES	SCRIPPS MIRAMAR RANCH	Major	920.00	75.00	69000.0	1242.00	3		3.03	3.15	4.24		1	33	19 S/B @ MIKA MESA BL, 14 N/B @ ERMA RD	3 IN INLAY	
	SS-006296 SS-006297				STEUER WY Cul de Sac	Cul de Sac STEUER WY						Residential Residential	400.00 920.00		13600.0 31280.0		2	╞──┤			7.89	-1	1	+		2 IN INLAY 2 IN INLAY	
	SS-006297 SS-014504				JAMESTOWN WY	Cul de Sac					CLAIREMONT MESA	kesidentiai Local	920.00	34.00	31280.0	375.36 391.68	2				15.23	1	3			2 IN INLAY 2 IN INLAY -	
	_1		Γ															I T	T	T		1				2-IN INLAY. At 5111 see item T2 . Replace PCC concrete panel 5x8 f	
A54 14	SS-014503			AMESTOWN RD	CONSTITUTION RD	REBEL RD	6				CLAIREMONT MESA	Local	240.00	34.00	8160.0	97.92	2		5.91	6.14	8.27					from parkway. Replace 45 ft of Curb and Gutter at 5111 -	
					JAMESTOWN CT REBEL RD	JAMESTOWN WY MILLWOOD RD						Local Local	248.00 253.00	34.00 34.00	8432.0 8602.0	101.18 103.22	2	├	1.94	2.02	2.72	$\left - \right $		<u> </u>		2 IN INLAY 2 IN INLAY	
A57 14	SS-014501	A57 1	14 JA	AMESTOWN RD	MILLWOOD RD	JAMESTOWN CT	6	1228-F7	7 Wednesday	NO	CLAIREMONT MESA	Local	364.00	34.00	12376.0	148.51	2				4.67					2 IN INLAY	
	SS-014505 SS-007959				Cul de Sac ARLENE CT	JAMESTOWN RD Cul de Sac						Local Residential	309.00 140.00	30.00 30.00	9270.0 4200.0	111.24 50.40	2			50.65 6.11	68.22 8.23			+		2 IN INLAY - at 4521 see item T3 2 IN INLAY	
A60 15	SS-007958			ORK PL	DIANE AV	ARLENE CT	6				CLAIREMONT MESA	Residential	204.00	34.00	6936.0	83.23	2		3.15	3.28	4.41					2 IN INLAY - At 4833 see item T23. Replace 81 lf curb and gutter an 124 sf sidewalk (pending 1 replacement at South side, 56 sf DW, 15 CandG and 56 sf SW)	
A61 15	SS-008802	A61 1	15 D/	AWNE ST	LEHRER DR	ARLENE ST		1228-G	7 Wednesday	NO	CLAIREMONT MESA	Residential	307.00	33.00	10131.0	121.57	2		2.12	3.20	-7.74					2 IN INLAY	
	SS-008801 SS-002736				ARLENE ST ARLENE ST	Cul de Sac Cul de Sac	6	1228-G	7 Wednesday 7 Wednesday	NO NO	CLAIREMONT MESA CLAIREMONT MESA	Residential Residential	165.00 548.00	34.00 29.00	5610.0 15892.0	67.32 190.70	2					1	1	+		2 IN INLAY - at 5141 see item T24 2 INCHES INLAY	+
	SS-002739			RLENE ST	ARLENE CT	DAWNE ST					CLAIREMONT MESA	Residential	685.00	28.00	19180.0	230.16	2		6.67	6.93	9.33					2 IN INLAY. At 4851 Cork pl on Arlene St side see item T4	
A65 16	SS-022992	A65 1	16 RE		end of the street at 5636 (West side)	LIMERICK AV	6		6 Wednesday		CLAIREMONT MESA	Residential	254.00	35.00	8890.0	106.68	2		3.03	3.15	4.24					2 IN INLAY - at 5628 see item T25. Replace 188 sf sidewalk and 30 H curb and gutter.	
	SS-016426	A66 1		MERICK CT	LIMERICK AV	Cul de Sac		1228-H	7 Wednesday	NO		Residential	620.00	27.00	16740.0	200.88	2		3.64	3.78	5.09	1	1			2 IN INLAY	
A68 17	SS-002334 SS-012805	A68 1	17 GI	UINCHO RD	Cul de Sac ANTIGUA BL	AMARO DR HERMANOS RD	7	1229-G	7 Friday	NO	TIERRASANTA	Residential Residential	294.00 277.00	30.00 31.00	8820.0 8587.0	105.84 103.04	2		0.85	6.30 0.88						2 IN INLAY. 2 IN INLAY	
A69 17	SS-015480	A69 1	17 LA	A DUENA WY	AMARO DR	GUINCHO RD	7	1229-G	7 Friday	NO	TIERRASANTA	Residential	511.00	34.00	17374.0	208.49	2	I T	9.09	9.45	12.73				I	2 IN INLAY.	

	Item Street Group	SAPIE	D Item	Street Group	Street Name	Cross Street 1	Cross Street 2	Council District			Night Work		Functional Classification	Street Length (FT)	Street Width (FT)	Surveyed Cold Mill Street Area (SF)	Asphalt Concrete - Inlay (Tons)	COLD MILL DEPTH (IN)	Speed Hump Remove & Replace	Excavation ((CY)	Asphalt Concrete - Base (Tons)	Crushed Miscellanous Base (tons)		Inlet Det Protection - Lo WPCP (EA) Repl	ctor op Traffic Detector Loop Replacemen	TASK Comments Coord	lination
N N	170 47	66.042							42220.1	uz est.			Produced .	122.00	24.00		470.50	((LF)		(10113)		(LA)	ent	(EA)		
N N																		2		0.18	0.19	0.25	1	1			
N N N N N N																		2									
	A74 17	SS-0133	377 A74	17 H	HERMANOS RD	GUINCHO RD	EL CABO CT	7	1229-H	H7 Friday	NO	TIERRASANTA		351.00	33.00	11583.0	139.00	2								2 IN INLAY	
																		2									
																										2 IN INLAY - At 4658 see item T8. Replace 13 If curb and gutter and	
N N	A77 18 A78 18							6					Residential Residential					2		31.85	33.11	44.59					
1 1	A79 18	SS-0152	298 A79	18 K	KLEEFELD AV			6	1248-E	E1 Wednesday								2		12.48	12.98		2	2			
N N	A80 18	55-0154	297 A80	18 K	KLEEFELD AV	SUSQUEHANNA PL	BANNOCK AV	ь	1248-t	-E1 Wednesday	NU	CLAIREMONT MESA	Kesidentiai	689.00	38.00	26182.0	314.18	2		3.94	4.10	5.52					
								6										2		3.79	3.94	5.30					
10 10 10 10 10 <td></td> <td>2</td> <td></td> <td>75.39</td> <td>78.37</td> <td>105.55</td> <td></td> <td></td> <td></td> <td>2 IN INLAY. At 4173 see item T10</td> <td></td>																		2		75.39	78.37	105.55				2 IN INLAY. At 4173 see item T10	
	A84 18	SS-0287	795 A84	18 V	WILLAMETTE AV	ROLFE RD	KLEEFELD AV	6	1248-6	E1 Wednesday	NO	CLAIREMONT MESA	Residential	1215.00	36.00	43740.0	524.88	2		11.52	11.97	16.12	2	2		2 IN INLAY - at 4104 and 4111 see item 111. Replace 60 If curb and gutter	
N N	405 10	CC 0107	210 405	10	NALA NAL YAOV	CINDV CT	MANUCT	6	1240 0	52 Wednesday	NO		Desidential	435.00	38.00	11000.0	142.00			0.49	0.50	0.69					
II II III IIIIIIIIIIIIIIIIIIIIIIIIIIIIIIIIIIII	A85 18	00 0-01						6										2									
																		2		8.01	9.26	12.47					
N N	A89 18	SS-0153	302 A89	18 K	KLEEFELD AV	Cul de Sac	VALLEJO AV	6	1248-F	-F1 Wednesday	NO (CLAIREMONT MESA	Residential	175.00	35.00	6125.0	73.50	2					1	1		2 IN INLAY	
D D	A90 18	SS-0239	958 A90	18 S	SAMOSET AV	KLEEFELD AV	Cul de Sac	6	1248-F	-F1 Wednesday	NO	CLAIREMONT MESA	Residential	202.00	31.00	6262.0	75.14	2					1	1			
N N	A91 19	SS-0170	047 A91	19 L	LYRIC LN	BELLVALE AV	LIMERICK AV	6	1248-H	H2 Wednesday	NO	CLAIREMONT MESA	Residential	236.00	40.00	9440.0	113.28	2		5.82	6.05	8.15				AV. At 4601 see item T5	
																										CURB&GUTTER and 60 sf sidewalk at 4509 . 36 LF C&G and 84 sf	
1 1	A92 19	SS-0170	048 A92	19 L	LYRIC LN	BOWDEN AV	BELLVALE AV	6	1248-H	H2 Wednesday	NO (CLAIREMONT MESA	Residential	293.00	40.00	11720.0	140.64	2		5.33	5.54	7.47					
B B																										TREE. 14 LF C and G at 4503, 14 C and G A/F 4503 -At 4503 and 4509	
N N		SS-0170 SS-0170	050 A93 049 A94	19 L 19 L	LYRIC LN LYRIC LN			6					Residential Residential			9520.0 12800.0		2		2.42 3.24	2.52 3.37	3.39 4.54					
A A B A	A95 19	SS-0268	814 A95	19 T	TRIANA ST	SOUTHAMPTON ST	CHESHIRE ST	6	1248-0	G1 Wednesday	NO (CLAIREMONT MESA	Residential	248.00	36.00	8928.0	107.14	2									
N N	A96 19	SS-0268	813 A96	19 T	TRIANA ST	ALMAYO AV	SOUTHAMPTON ST	6	1248-0	G1 Wednesday	NO	CLAIREMONT MESA	Residential	364.00	33.00	12012.0	144.14	2		2.18	2.27	3.05				gutter	
III III III III IIII IIIIIIIIIIIIIIIIIIIIIIIIIIIIIIIIIIII	A97 19	SS-0268	816 A97	19 T	TRIANA ST	DERRICK DR	ALLENHURST PL	6	1248-0	G1 Wednesday	NO	CLAIREMONT MESA	Prime	253.00	37.00	9361.0	168.50	3		47.55	49.42	66.56				3 IN INLAY . Notify the school prior to start work and coordinate	
10 10 10 10 10 <td>A98 19</td> <td>\$5-0021</td> <td>171 498</td> <td>19 4</td> <td>ΔΙ ΜΑΥΟ CT</td> <td>Cul de Sac</td> <td>ΔΙ ΜΔΥΟ ΔΥ</td> <td>6</td> <td>1748-0</td> <td>G1 Wednesday</td> <td>NO</td> <td>CLAIREMONT MESA</td> <td>Residential</td> <td>349.00</td> <td>28.00</td> <td>9772.0</td> <td>117.26</td> <td>2</td> <td></td> <td>5.45</td> <td>5.67</td> <td>7 64</td> <td>1</td> <td>1</td> <td></td> <td>2 IN INLAY - At 4926 and 4934 see item T13. Replace 54 lf curb and</td> <td></td>	A98 19	\$5-0021	171 498	19 4	ΔΙ ΜΑΥΟ CT	Cul de Sac	ΔΙ ΜΔΥΟ ΔΥ	6	1748-0	G1 Wednesday	NO	CLAIREMONT MESA	Residential	349.00	28.00	9772.0	117.26	2		5.45	5.67	7 64	1	1		2 IN INLAY - At 4926 and 4934 see item T13. Replace 54 lf curb and	
A A B	A99 19	SS-0268	815 A99	19 T	TRIANA ST			6			NO (Residential	238.00				3						-			
Add Add <td>A100 19</td> <td>SS-0268</td> <td>818 A100</td> <td>19 T</td> <td>TRIANA ST</td> <td>SEAFORD PL</td> <td>ANDALUSIA AV</td> <td>6</td> <td>1248-</td> <td>H1 Wednesday</td> <td>NO</td> <td>CLAIREMONT MESA</td> <td>Prime</td> <td>234.00</td> <td>40.00</td> <td>9360.0</td> <td>168.48</td> <td>3</td> <td></td> <td></td> <td></td> <td></td> <td></td> <td></td> <td></td> <td>3 IN INLAY See item SMb . Notify the school prior to start work and coordinate</td> <td></td>	A100 19	SS-0268	818 A100	19 T	TRIANA ST	SEAFORD PL	ANDALUSIA AV	6	1248-	H1 Wednesday	NO	CLAIREMONT MESA	Prime	234.00	40.00	9360.0	168.48	3								3 IN INLAY See item SMb . Notify the school prior to start work and coordinate	
1 1	A101 19	SS-0268	819 A101	19 T	TRIANA ST	ANDALUSIA AV	LIMERICK AV	6	1248-	H1 Wednesday	NO	CLAIREMONT MESA	Prime	250.00	39.00	9750.0	175.50	3									
N N	4102 10	55.026	017 0100	10 7	TRIANIA CT			6	1240.1	111 Wednesday	NO		Deime	245.00	20.00	0555.0	171.00			12.27	12.00	10.50				2 IN INLAY, Matthe the school action to start work and apprehimits	
A A A A A A A	A102 19 A103 19							6					Residential			5555.0		2		13.27	13.80	10.56					
A A A A A A A	A104 19	SS-0021	169 A104	19 A	ALMAYO AV	ALMAYO CT	TRIANA ST	6	1248-0	G1 Wednesday	NO	CLAIREMONT MESA	Residential	183.00	40.00	7320.0	87.84	2		8.36	8.69	11.71				2 IN INLAY - at E side 4958 see item T16. Replace 21 lf curb and gutter	
N N	A105 19	SS-0021	170 A105	19 A	ALMAYO AV	Cul de Sac	ALMAYO CT	6	1248-0	G2 Wednesday	NO	CLAIREMONT MESA	Residential	280.00	28.00	7840.0	94.08	2		0.76	0.79	1.06				2 IN INLAY	
																										. See item SM8 Contact Torger Torgersen (NA	
0 0	A106 20	SS-0061	123 A106	20 C	CANNINGTON DR	LIEBEL CT	KESLING ST	6	1248-J	-J1 Wednesday	NO (CLAIREMONT MESA	Residential	1276.00	38.00	48488.0	581.86	2		5.58	5.80	7.81	1	1		conflict with Miramar pipeline	relocation project.
N N	4107 20	55 0061	122 4107	20	CANNUNGTON DR	HANNON CT		c	1249	11 Wodnorday	NO		Pacidantial	805.00	28.00	24010.0	409 13			0.48	0.50	0.69	1	1			
m m	A107 20	33-0001	133 A107	20 0	CANNINGTON DR	HANNON CI	LIEBEL CI	0	1240'	-J1 Weunesuay	NO		Residential	855.00	38.00	34010.0	400.12	2		0.48	0.30	0.08	1	-			elocation project.
L L	A108 20	SS-0061	124 A108	20 0	CANNINGTON DR	PRINTWOOD WY	HANNON CT	6	1248-J	-J1 Wednesday	NO	CLAIREMONT MESA	Residential	232.00	38.00	8816.0	105.79	2					2	2			
H B	4100 20	55 0001	125 4100	20				6	1240	12 Wednesday	NO		Desidential	220.00	38.00	8740.0	104.99				6.02	0.33				2 IN INLAY Notify the school prior to start work and coordinate. See	
H B B AMAGE MF B AMAGE MF C Description Control C C C C C C Description <	A109 20							0										2		0.07	0.95	9.33				2 IN INLAY Notify the school prior to start work and coordinate . See	Storiz before root pruning
10 10 10 20 20010000000000000000000000000000000000	A110 20	SS-0061	126 A110	20 C	CANNINGTON DR	CHEAMES WY	CLEEVE WY	6	1248-J	-J2 Wednesday	NO (CLAIREMONT MESA	Residential	248.00	38.00	9424.0	113.09	2									
All All <td>A111 20</td> <td>SS-0061</td> <td>127 A111</td> <td>20 0</td> <td>CANNINGTON DR</td> <td>ARUNDEL PL</td> <td>CHEAMES WY</td> <td>6</td> <td>1248-J</td> <td>-J2 Wednesday</td> <td>NO</td> <td>CLAIREMONT MESA</td> <td>Residential</td> <td>250.00</td> <td>38.00</td> <td>9500.0</td> <td>114.00</td> <td>2</td> <td></td> <td></td> <td></td> <td></td> <td></td> <td></td> <td></td> <td>items SM11 and SM12</td> <td></td>	A111 20	SS-0061	127 A111	20 0	CANNINGTON DR	ARUNDEL PL	CHEAMES WY	6	1248-J	-J2 Wednesday	NO	CLAIREMONT MESA	Residential	250.00	38.00	9500.0	114.00	2								items SM11 and SM12	
All B Sold Model Model<	A112 20	SS-0061	128 A112	20 0	CANNINGTON DR	FOYLE WY	ARUNDEL PL	6	1248-J	-J2 Wednesday	NO	CLAIREMONT MESA	Residential	335.00	38.00	12730.0	152.76	2		2.42	2.52	3.39	1	1		items SM12 and SM13	
No.16 2 Status 2 <td>A113 20</td> <td>55-00F1</td> <td>129 4113</td> <td>20</td> <td>CANNINGTON DR</td> <td>CHANDLER DR</td> <td>FOYLE WY</td> <td>6</td> <td>17/12</td> <td>-12 Wednesday</td> <td>NO</td> <td>CLAIREMONT MESA</td> <td>Residential</td> <td>220.00</td> <td>38.00</td> <td>8360.0</td> <td>100.32</td> <td>2</td> <td> T</td> <td></td> <td>T</td> <td></td> <td>1</td> <td>1</td> <td></td> <td></td> <td></td>	A113 20	55-00F1	129 4113	20	CANNINGTON DR	CHANDLER DR	FOYLE WY	6	17/12	-12 Wednesday	NO	CLAIREMONT MESA	Residential	220.00	38.00	8360.0	100.32	2	T		T		1	1			
Alis 3 5	A114 20	SS-0061	130 A114	20 C	CANNINGTON DR	CASTLETON DR	CHANDLER DR		1248-J	-J2 Wednesday	NO (CLAIREMONT MESA	Residential	250.00	38.00	9500.0	114.00	2					-	-		2 IN INLAY	
AIT 0 Standard III Standard III Standard III Standard IIII Standard IIIIIIIIIIIIIIIIIIIIIIIIIIIIIIIIIII																		2	\vdash	3.21	3.34	4.50			SB @CHARING ST		
ALTIS 21 SACURS X18 21 SACURS X18 21 SACURS X18 X18 X18 X18 X1	A117 20	SS-0061	132 A117	20 C	CANNINGTON DR	BALBOA AV	BEADNELL WY	6	1248-J	-J2 Wednesday	NO (CLAIREMONT MESA	Residential	225.00	38.00	8550.0	102.60						_		SB @BALBOA AV	2 IN INLAY	
AL20 21 SOL306 JAC I MARCOURTON RINA MARCOURTON RINA MARCOURTON RINA MARCOURTON RINA MARCOURTON VIANAAA C 2148-40 SSL000 JAC JAC JAC JAC <th< td=""><td>A119 21</td><td>SS-0130</td><td>065 A119</td><td>21 H</td><td>HARCOURT DR</td><td>LARRABEE AV</td><td>RONDA AV</td><td>7</td><td>1249-F</td><td>-F6 Friday</td><td>NO</td><td>SERRA MESA</td><td></td><td></td><td></td><td></td><td>130.56</td><td></td><td></td><td></td><td></td><td></td><td>2</td><td>2</td><td></td><td>2 IN INLAY</td><td></td></th<>	A119 21	SS-0130	065 A119	21 H	HARCOURT DR	LARRABEE AV	RONDA AV	7	1249-F	-F6 Friday	NO	SERRA MESA					130.56						2	2		2 IN INLAY	
A212 21. SOUTOR PORLAY PORLAY PORLAY PORLAY														582.00	32.00		223.49	2									
AL22 2.1 9.50306 A.23 2.1 HARCOURT DR GOODWICK T ODEL AV 7 2.857 1/did 7.100 2.850.000 1/did	A121 21	SS-0130	063 A121	21 H	HARCOURT DR	PODELL AV	YOLANDA AV	7	1249-F	-F6 Friday	NO	SERRA MESA	Residential	290.00	32.00	9280.0	111.36	2						1		2 IN INLAY	·
N N																			\vdash				1	1			
122 24 54.25 24 54.75 125 54.75 125 54.75 125 54.75 125 54.75 125 54.75 125 54.75 125 54.75 125 54.75 12																								İ		3 IN INLAY; AVOID INTERSECTION AT CLAIREMONT MESA BL. Notify	
A126 2.2 S-0243 A126 2.2 S-0700 TERRASANTA BL OPTO CT TERRASANTA BL OPTO CT ALIBRASANTA BL OPTO CT <td>A125 22</td> <td>SS-0243</td> <td>315 A125</td> <td>22 S</td> <td>SANTO RD</td> <td>PORTO CT</td> <td>CLAIREMONT MESA BL</td> <td>7</td> <td>1249-H</td> <td>H1 Friday</td> <td>NO</td> <td>TIERRASANTA</td> <td>Collector</td> <td>1250.00</td> <td>65.00</td> <td>81250.0</td> <td>1462.50</td> <td>3</td> <td></td> <td>27.27</td> <td>28.35</td> <td>38.18</td> <td>4</td> <td>4</td> <td></td> <td></td> <td></td>	A125 22	SS-0243	315 A125	22 S	SANTO RD	PORTO CT	CLAIREMONT MESA BL	7	1249-H	H1 Friday	NO	TIERRASANTA	Collector	1250.00	65.00	81250.0	1462.50	3		27.27	28.35	38.18	4	4			
A12 32 S2 02431 A12 22 SATO RD TIERRASATA BL PORTO CT 7 1249+1 Prid N0 TERRASATA Collector 982.05 32 93.9 20.16 27.15 14 PORTO CT school prior to start work and coordinate Water school prior to school prior to school prior to school pri																											oordinated conflict with AC
In In<	A126 22	SS-0243	316 A126	22 S	SANTO RD	TIERRASANTA BL	PORTO CT	7	1249-H	H2 Friday	NO	TIERRASANTA	Collector	845.00	65.00	54925.0	988.65	3	\vdash	19.39	20.16	27.15				school prior to start work and coordinate Water Group 1056 (Bereaz Pir	omari email).
A127 23 55-01224 A127 23 GLRROY ST EGIRAV FORBES V 7 125-085 Friday N0 NAVAIO Residential 256.00 34.00 70 10 10 Residential 256.00 34.00 8704.0 10 10 Residential 256.00 34.00 8704.0 104.45 2 10 10 Residential Residential Residential Residential Residential Residential 256.00 34.00 8704.0 104.45 2 10 10 10 Residential Resi																										2 IN INLAY - at 7146 remove and replace 15 LF curb and gutter. At (Anticipated end 2019 Octobe	r 28). Contact PM Neda Sharara
A128 23 S5 0122 0 A128 23 GLENROY ST COTAGE AV DUNDEE AV 7 120-85 Friday NO NAVAIO Residential 255.00 104.04 2 54.01 100-00 <td>A127 23</td> <td>SS-0123</td> <td>248 A177</td> <td>23</td> <td>GLENROY ST</td> <td>ELGIN AV</td> <td>FORBES AV</td> <td>7</td> <td>1250-6</td> <td>B5 Friday</td> <td>NO</td> <td>OLAVAN</td> <td>Residential</td> <td>256.00</td> <td>34.00</td> <td>8704.0</td> <td>104.45</td> <td>2</td> <td></td> <td></td> <td></td> <td></td> <td></td> <td></td> <td></td> <td></td> <td>za Heidari</td>	A127 23	SS-0123	248 A177	23	GLENROY ST	ELGIN AV	FORBES AV	7	1250-6	B5 Friday	NO	OLAVAN	Residential	256.00	34.00	8704.0	104.45	2									za Heidari
A12 23 S5-0122 A128 23 GLENOYST COTAGE AV DUNDEE AV 7 1250-85 Friday NO NAVAIO Residential 255.00 104.00 2 3.03 3.15 4.24 C												Í														Pave after B17187 Pipeline Re	
Pare after B17.187 Pipeline Rehab AT-1 activities are ended (Articipated end 2019 October 28). Contact PM Neads Sharara or CMS-EddWillow and Line Line Line Line Line Line Line Line																											
(Anticipated end 2019 October 28). Contact PM Neda Sharara or CMs Eddy Wibowo and Alireza Heidari	A128 23	SS-0122	250 A128	23 0	GLENROY ST	COTTAGE AV	DUNDEE AV	7	1250-E	B5 Friday	NO	NAVAJO	Residential	255.00	34.00	8670.0	104.04	2	\vdash	3.03	3.15	4.24					nab AT-1 activities are ended
																										(Anticipated end 2019 Octobe	r 28). Contact PM Neda Sharara
	A129 23	SS-0122	249 A129	23 0	GLENROY ST	DUNDEE AV	ELGIN AV	7	1250-E	-B5 Friday	NO	NAVAJO	Residential	258.00	34.00	8772.0	105.26	2		1.88	1.95	2.63				2 IN INLAY	za neluari

Item Street	SAPID	Street	Street Name	Cross Street 1	Cross Street 2	Council	TB Map	Trash Day	Night	Community Planning Area	Functional	Street Length		Surveyed Cold Mill	Asphalt Concrete - Inla	COLD	Speed Hump Remove	Excavation	Asphalt Concrete -	Crushed Miscellanous	Inlet Markers -	Inlet Protection -	Traffic Detector Loop	Traffic Detector Loop Replacement	TASK Comments	Coordination
Group	JAND	Group	Street Name	closs sheet 1	Closs Sheet 2	District	Page	Trash Day	Work	community maining Area	Classification	(FT)	(FT)	Street Area (SF)	(Tons)	DEPTH (IN)	& Replace (LF)	(CY)	Base (Tons)	Base (tons)	(EA)	WPCP (EA)		Location		coordination
																										Pave after B17187 Pipeline Rehab AT-1 activities are ended (Anticipated end 2019 October 28). Contact PM Neda Sharara
A130 23	SS-012251	A130 23	GLENROY ST	HILLSBORO ST	COTTAGE AV	7	1250-B5	Friday	NO	OLAVAN	Residential	214.00	34.00	7276.0	87.31	2		4.91	5.10	6.87					2 IN INLAY	or CMs Eddy Wibowo and Alireza Heidari
																										Pave after B17187 Pipeline Rehab AT-1 activities are ended (Anticipated end 2019 October 28). Contact PM Neda Sharara or CMs Eddy Wibowo and Alireza Heidari
		A131 23 A132 23		BRUNSWICK AV HAMILL AV	HILLSBORO ST BIRCHWOOD ST	7	1250-B5 1250-B5	Friday		OLAVAN OLAVAN	Residential Residential	410.00 228.00	34.00 34.00	13940.0 7752.0	167.28 93.02	2		6.39 2.67	6.65 2.77	8.95 3.73					2 IN INLAY 2 IN INLAY	
			HAMILL AV	GALA AV	ELDRIDGE ST	7	1250-65 1250-C5	Friday		NAVAJO	Residential	1400.00	34.00	47600.0	571.20	2			14.18	19.09	2	2			2 IN INLAY	
A134 23	SS-013768	A134 23	HORNER ST	GALEWOOD ST	Cul de Sac	7	1250-C5	Friday	NO	OLAVAN	Residential	590.00	34.00	20060.0	240.72	2		1.58	1.64	2.21	1	1			2 IN INLAY	
A135 23	SS-011762	A135 23	GALA AV	BIRCHWOOD ST	ELDRIDGE ST	7	1250-C5	Friday	NO	NAVAJO	Residential	1021.00	34.00	34714.0	416.57	2		3.82	3.97	5.35					2 IN INLAY - At 5536 and 5564 see item T20 . Replace 15 If curb and gutter and 124 sf sidewalk. Replace 40 If curb and gutter	
A136 23			HORNER ST BRUNSWICK AV	BRUNSWICK AV	GALEWOOD ST	7	1250-C6	Friday			Residential	720.00	34.00	24480.0	293.76	2		6.06	6.30	8.48					2 IN INLAY	
A137 23 A138 24			BRYNWOOD WY	GALEWOOD ST PASATIEMPO AV	HORNER ST BRYNWOOD CT	7	1250-C6 1250-D6	Friday Friday		NAVAJO NAVAJO	Residential Residential	220.00 190.00	34.00 34.00	7480.0 6460.0	89.76 77.52	2		3.03	3.15	4.24					2 IN INLAY 2 IN INLAY LIMITES at 6533/6534	
A139 24	SS-005083	A139 24	BRYNWOOD CT	Cul de Sac	BRYNWOOD WY	7	1250-D6	Friday	NO	NAVAJO	Residential	490.00	29.00	14210.0	170.52	2		10.91		15.27					2 IN INLAY	
A140 24 A141 25		A140 24 A141 25		BRYNWOOD CT Cul de Sac	DEL PASO AV CIBOLA RD	7	1250-D6 1250-D3	Friday Friday		NAVAJO NAVAJO	Residential Residential	448.00 145.00	35.00 28.00	15680.0 4060.0	188.16 48.72	2									2 IN INLAY 2 IN INLAY	
A141 25 A142 25			CIBOLA CI	CIBOLA CT	HEMINGWAY AV	7	1250-D3 1250-D3	Friday		NAVAJO	Residential	312.00	34.00	10608.0	48.72	2	1								2 IN INLAY	
	SS-007198		CIBOLA RD	FORRESTAL RD	CIBOLA CT	7	1250-D3	Friday			Residential	575.00	34.00	19550.0	234.60	2					2	2			2 IN INLAY	
A144 25 A145 25			CIBOLA RD FORRESTAL CT	LAURELRIDGE RD FORRESTAL RD	FORRESTAL RD Cul de Sac	7	1250-D4 1250-E4				Residential Residential	250.00 212.00	34.00 28.00	8500.0 5936.0	102.00 71.23	2					2	2			2 IN INLAY 2 ININLAY	
A146 25	SS-011319	A146 25	FORRESTAL RD	OFRIA CT	CIBOLA RD	7	1250-D4	Friday	NO	NAVAJO	Residential	464.00	34.00	15776.0	189.31	2									2 IN INLAY	<u> </u>
			FORRESTAL RD	OFRIA AV	OFRIA CT	7	1250-E4	Friday			Residential	807.00	34.00	27438.0	329.26	2		0.72	0.75	1.02	1	1			2 IN INLAY	
A148 25 A149 25			FORRESTAL RD FORRESTAL RD	FORRESTAL CT PARK RIDGE BL	OFRIA AV FORRESTAL CT	7	1250-E4 1250-E4	Friday Friday		NAVAJO NAVAJO	Residential Residential	852.00 208.00	34.00 34.00	28968.0 7072.0	347.62 84.86	2	+	0.73	0.76	1.02	1	1			2 IN INLAY 2 IN INLAY	
A150 26	SS-028911	A150 26	WINDING CREEK DR	HIGH MEADOW CT	ROYAL GORGE DR	7	1250-E3	Friday		NAVAJO	Residential	156.00	34.00	5304.0	63.65	2		5.21	5.42	7.30	1	1			2 IN INLAY . Don't pave intersection at Shady Sands Rd	
			WINDING CREEK DR	BELL BLUFF AV	HIGH MEADOW CT	7	1250-E3	Friday		OLAVAN	Residential	345.00	34.00	11730.0	140.76	2			5.20	7.00					2 IN INLAY	
			WINDING CREEK DR MARYFORD DR	JACKSON DR BOBHIRD DR	BELL BLUFF AV Cul de Sac	7	1250-D3 1250-J3	Friday			Residential Residential	497.00 214.00	50.00 32.00	24850.0 6848.0	298.20 82.18	2	1	6.97	7.25	9.76		1			2 IN INLAY . See item SM15 2 IN INLAY	
A154 27	SS-004492	A154 27	BOBHIRD DR	MARYFORD DR	HIGHWOOD DR	7	1250-J3		NO	NAVAJO	Residential	294.00	38.00	11172.0	134.06	2									2 IN INLAY	
	SS-007400 SS-004493		CLIMAX CT BOBHIRD DR	Cul de Sac MAURY DR	HUDSON DR	7	1250-J4 1250-J4	Friday		NAVAJO NAVAJO	Residential Residential	165.00	45.00	7425.0	89.10	2									2 IN INLAY 2 IN INLAY	
A156 27 A157 28				ST CHARLES ST	MARYFORD DR ROSECRANS ST			Monday		MIDWAY-PACIFIC HIGHWAY		225.00 668.00	32.00 68.00	7200.0 45424.0	86.40 817.63	3					1	4	17	NWB at Rosecrans St	3 IN INLAY 3 IN INLAY. See item SM16	
																									3 IN INLAY. See item SM16	
A158 28	SS-017056 SS-003593	A158 28 A159 28	LYTTON ST	BARNETT AV LYTTON ST	SELLERS PZ TRUXTUN RD (Mendonca)	2	1268-D6	Monday Monday		MIDWAY-PACIFIC HIGHWAY MIDWAY-PACIFIC HIGHWAY	Collector	380.00 913.00	68.00 74.00	25840.0 67562.0	465.12 1216.12	3	-	5.76 0.48	5.99	8.06	1	1	6	entry WB @ TRUXTUN RD.	3 IN INLAY. See item SM16	
		A155 28		PELELIU WY	TUSCALOOSA ST					MIDWAY-PACIFIC HIGHWAY		600.00	63.00	37800.0		3		5.52							3 IN INLAY. See item SM16	
		A161 28		MENDONCA DR	PELELIU WY	2	1268-E6				Major	539.00	58.00	31262.0	562.72	3		6.85	7.12	9.59					3 IN INLAY. See item SM16	
A162 28	SS-020949 SS-020937		PACIFIC HY SB OFF RA PACIFIC HY NB OFF RA	PACIFIC HY PACIFIC HY	BARNETT AV BARNETT AV	2	1268-F6 1268-F6	Monday Monday		MIDWAY-PACIFIC HIGHWAY MIDWAY-PACIFIC HIGHWAY	Collector Maior	530.00 300.00	12.00 25.00	6360.0 7500.0	114.48	3	+				+		7	7 @ CATALINA	3 IN INLAY 3 IN INLAY	
A164 28					PACIFIC HY NB OFF RA	2		Monday		MIDWAY-PACIFIC HIGHWAY	Major	145.00	45.00	6525.0	117.45	3					1	1			3 IN INLAY. Pave only westbound lanes	
																								15 WB @ HENDERSON AV; 6 EB @	3 IN INLAY. See item SM16. Pave after 7/25/2019 per coordination with Private Utilities project (Mobilitie small cells wireless poles installation project)	Resurface after S 12015 have completed at intersection with Midway Dr (contact Roberto Vejar-Parra or Jing Debeliso) and Pave after 7/25/2019 per coordination with R. Lee (714) 757-
A165 28	SS-003591	A165 28	BARNETT AV	HENDERSON AV	MIDWAY DR	2	1268-F6	Wednesday	YES	MIDWAY-PACIFIC HIGHWAY	Major	1435.00	73.00	104755.0	1885.59	3		4.12	4.28	5.77	4	4	21	MIDWAY DR	3 IN INLAY. See item SM16	1005 (Mobilitie small cells wireless poles installation project) Resurface after S 12015 have completed at intersection with
A166 28	SS-003588	A166 28	BARNETT AV	MIDWAY DR	JESSOP LN	2	1268-F6	Monday	YES	MIDWAY-PACIFIC HIGHWAY	Major	404.00	99.00	39996.0	719.93	3							9	WB @ MIDWAY DR.		Midway Dr (contact Roberto Vejar-Parra or Jing Debeliso)
	SS-003590	A167 28	BARNETT AV	JESSOP LN	PACIFIC HY SB ON RA	2	1268-F6	Monday	YES	MIDWAY-PACIFIC HIGHWAY		413.00	80.00	33040.0	594.72	3		13.33				2			3 IN INLAY. See item SM16	
			EAST WESTINGHOUSE ST EAST WESTINGHOUSE ST		LINBROOK DR	7	1268-J1 1268-J1	Wednesday Wednesday			Residential Residential	887.00 145.00	30.00 30.00	26610.0 4350.0	319.32 52.20	2	-		98.31 3.28		1	1			2 IN INLAY Mid block cross gutter at 1782 2 IN INLAY	
			EAST WESTINGHOUSE ST		VOLTA CT	7	1268-J1 1268-J2	Wednesday			Residential	278.00	30.00	4350.0 8340.0	100.08	2		3.13	3.20	4.41					2 IN INLAY 2 IN INLAY	
A173 31 A174 31			VANCOUVER AV	MAPLE ST	Cul de Sac	3	1269-G7	Thursday			Local	208.00	28.00	5824.0	69.89	2		0.73		1.02	1	1			2 IN INLAY.	
A1/4 31	55-02/424	A1/4 31	VANCOUVERAV	KALMIA ST	MAPLE ST	3	1269-67	Thursday	NÜ	GREATER NORTH PARK	Local	597.00	27.00	16119.0	193.43	2		51.82	33.08	44.55					2 IN INLAY. Remove and replace cross gutter at Maple St. 2 IN INLAY. Limits of resurfacing are from Kalmia St to st. numb. 2377.	
A175 31	SS-027425	A175 31	VANCOUVER AV	2377/2373 Vancouver AV	KALMIA ST	3	1289-G1	Thursday	NO	GREATER NORTH PARK	Local	118.00	27.00	3186.0	38.23	2									Remove and replace cross gutter at Kalmia St.	
A178 33	\$\$-031611	A178 33	UNIVERSITY (FTG) AV	58TH ST	60TH ST	٩	1270-C5		VES	EASTERN AREA	Residential	2145.00	18.00	38610.0	463.32	,		44.55	46.31	62.36					2 IN INLAY. CROSS GUTTER at 58TH ST. 20 FT Curb and gutter at 60th St. At 5990 University AV frontage see item T26	Contact City Arborist Brian Widener before to remove tree as per item T26 in order to notify Parks Authority the removal and new plant
		A170 33		ALHAMBRA ST	OSPREY ST	2		Monday			Residential	270.00		7830.0		2									2 IN INLAY	
				00000514 67	CD ANGED CT						n and a set of		20.55			-									2 IN INLAY. At 4603 Granger St on Froude St side see item T21.	
A180 34 A181 34		A180 34 A181 34		OSPREY ST GRANGER ST	GRANGER ST TIVOLI ST	2		Monday Monday		PENINSULA PENINSULA	Residential Residential	266.00 268.00	29.00 29.00	7714.0 7772.0	92.57 93.26	2	+	4.85	5.04	6.79	+				2 IN INLAY	
A181 34 A182 34 A183 34	SS-011631	A182 34	FROUDE ST	ADAIR ST	POINT LOMA AV	2	1287-J1	Monday	NO	OCEAN BEACH	Residential	260.00	34.00	8840.0	106.08	2			5.67						2 IN INLAY	
A183 34 A184 35	SS-011632	A183 34	FROUDE ST	TIVOLI ST	ADAIR ST ROSA LINDA ST			Monday			Residential	264.00	29.00	7656.0		_	_		2.52		╞──Ҭ				2 IN INLAY	
A184 35 A185 35				DEL SOL BL Cul de Sac	MARZO ST			Thursday Thursday			Residential Residential	210.00 240.00	32.00 30.00	6720.0 7200.0	80.64 86.40	2			5.67 0.50						2 IN INLAY. See item SM17 2 IN INLAY	
																1									2 IN INLAY Pave only the first 100 ft south of the intersection with	
A186 35 A187 35		A186 35		ROSA LINDA ST MARZO ST	ARRUZA ST DEL SUR BL			Thursday Thursday		OTAY MESA-NESTOR OTAY MESA-NESTOR	Residential Residential	100.00 410.00	32.00 34.00	3200.0 13940.0	38.40 167.28	2	-	3.88	4.03 3.65	5.43 4.92	1	1			Rosa Linda St. 2 IN INLAY	
A10, 33	55-001001			MAILEO 31	SEC SON DE	•	100001	. Hursday		STATISTICS IN THE STOR	nesidenadi	410.00	54.00	13340.0	107.20	1 ²	1	5.52	5.05	4.72						
A188 35	SS-002827	A188 35	ARRUZA ST	DEL SUR BL	PIEDRA ST	8		Thursday		OTAY MESA-NESTOR	Residential	1076.00	37.00	39812.0	477.74	2	111	69.39		97.15					2 IN INLAY. SPEED HUMPS AT 3650 AND 3707 AND 3759 ARRUZA.	
A189 35 A190 35	SS-017732	A189 35 A190 35	MARZO ST MARZO ST	AGOSTO ST DEL SUR BL	DEL SUR BL PIEDRA ST						Residential Residential	580.00 1178.00	32.00 34.00	18560.0 40052.0			_		0.63	0.85	1	1			2 IN INLAY. ADJUST 1 WATER VALVE 2 IN INLAY	
A191 35	SS-008363	A191 35	CTE LAS TONADAS	VIA LAS TONADAS	Cul de Sac	8	1350-E3	Thursday	NO	SAN YSIDRO	Residential	232.00	28.00	6496.0		2		1.94	2.02	2.72					2 IN INLAY	
			VIA LAS TONADAS	CTE LAS TONADAS	VISTA (SB) LN			Thursday			Residential	240.00	32.00	7680.0	92.16	2			9.14						2 IN INLAY	
A193 35	55-U2//86	A193 32	VIA LAS TONADAS	Cul de Sac	CTE LAS TONADAS	8	1350-E3	Thursday	NÜ	SAIN (200KU	Residential	253.00	26.00	6578.0	78.94	2	1	9.09	9.45	12.73				I	2 IN INLAY	1
											Totals	89,636		3,669,996	53,08	2	111	1,615	1,678	2,260	64	76	231			

APPENDIX L

ESTIMATED CONCRETE CONSTRUCTION QUANTITIES

Item	Area	Street Name	Cross Street 1	Traffic singal location		PCC Curb Ramp NW (Type)	PCC Curb Ramp SE (Type)	PCC Curb Ramp SW (Type)	Relocate Pedestria n Push Button (EA)	New Pedestria n Push Button (EA)	New Pedestria n Push Button Post (EA)	Curb Ramp Count	Pedestrian Barricade (EA)	PCC Cross Gutter (SF)	PCC Spandrel (SF)	PCC Bus Pad (SF)	PCC Residential Driveway (SF)	Historical Contractor Date Stamps and Historical Impressions(EA)	Replace Curb and	Remove and Replace Existing Sidewalk (SF)	Meto Boxe (FA
C1	1	VIA FRONTERA	Cul de Sac	NO														- 1			1
C2	1	VIA ESPRILLO	VIA FRONTERA	NO	А		C1					2									
C3	1	VIA FRONTERA	WEST BERNARDO DR	YES		А		C2	3	1	2	2									
C4	1	VIA DEL CAMPO	VIA ESPRILLO	NO		C2	C1					2									
65				1/50		62		64				2									
C5 C6		VIA DEL CAMPO WEST BERNARDO DR	WEST BERNARDO DR BERNARDO CENTER DR	YES	C2	C2		C1	2	2	3	3	1								+
	2																				
C7	2	WEST BERNARDO DR	TECHNOLOGY DR	NO		C2		А				2	1			2400			30	195	
C8		WEST BERNARDO DR	GEORGE COOKE EXPRESS DR	YES									-			2100				100	+
C9		WEST BERNARDO DR	WEST BERNARDO CT	YES		C2						1	1						13	60	
C10 C11		WEST BERNARDO DR BIG SPRINGS WY	RANCHO BERNARDO RD Cul de Sac	YES NO																	
C11 C12		BIG SPRINGS WY	TURTLEBACK RD	NO	C2	C2	C2	C2				4		2170	1182						
C12		BIG SPRINGS WY	MEADOW FLOWER PL	NO	B	C2	B	C2				4		21/0	1102						
C14		BIG SPRINGS WY	LOFTY TL DR	NO	-	C2	В	C2				3		1300	500						1
C15	4	HORADO RD	HISPANO DR	NO																	
C16	4	HORADO RD	RAMADA DR	NO	C1	C1		C1				3									
C17	4	HORADO RD	BERNARDO OAKS DR	NO										680	880						<u> </u>
C18	4	HORADO RD	FELICE DR	NO	C1	C1	C1	C1				4		680	880						
C19 C20	4	HORADO RD HORADO RD	SENDA PL HORADO CT	NO NO	C1	C1	C1					3		280							+
C20	4	HORADO RD	SARAPE DR	NO		C1	C1	C1				3		340	600						+
C22	4	HORADO RD	ROCA DR	NO	C1	C1	C1	C1				4		680	1122						+
C23	4	HORADO RD	SAMBROSO PL	NO	C1	C1	C1					3		270	500						1
C24	4	HORADO RD	GABARDA RD	NO	C1	C1		C1				3		310	520						
C25		SARAPE DR	PIPO RD	NO	C1		C1	C1				3		270	510						
C26		SARAPE DR	SENDA RD	NO	C1	C1	C1	C1				4									
C27 C28		SARAPE DR PIPO RD	MANTILLA RD ROCA DR	NO NO	C1	C1 C1	C1 C1	C1 C1				4		320 280	560 580						
C28 C29		SENDA PL	Cul de Sac	NO			CI					3		280	560						+
C30	4	HORADO CT	Cul de Sac	NO																	+
C31		SAMBROSO PL	Cul de Sac	NO																	1
C32		SAMANTHA CT	Cul de Sac	NO																	
C33		SAMANTHA CT	SAMANTHA AV	NO	A/C2	А	C1	C1				4		455	545			2			
C34	6	SAMANTHA CT	Cul de Sac	NO																	
C35		BLACK MTN RD	FALL RIVER WY	NO	A	C1	A	C1				4		370	560				10	50	
C36		BLACK MTN RD	CARMEL MOUNTAIN RD	YES								2		220	500						+
<u>C37</u>		SURCO DR	TORRELL WY	NO	В		A	A				3		330	560						
C38		SURCO DR	SANTA ARMINTA AV	NO	C1	A	C2	A				4		320	610						
C39		SURCO DR	CALLE PINO	NO	C1	C1	-	C1				3		240	200						1
C40 C41		SURCO DR TREBOL ST	ZAPATA AV ZAPATA AV	NO NO	C1 C1	C1 C1	B C1	C1				4		340 330	360 460						1
C41 C42		TREBOL ST	CALLE PINO	NO	В		C1 C1	C1				3		330	460						+
UT2		DEDO PL	Cul de Sac	NO								5		540	-,,,,,,,,,,,,,,,,,,,,,,,,,,,,,,,,,,,,,,						+
C43	9												-								+
C43 C44		CALLE DEL HUMO	SANTA ARMINTA AV	NO		C1	C1					2			520						1

Meter Boxes (EA)	TASK COMMENT
	Push buttons to be located by contractor per MUTCD/ADA
	Push buttons to be located by contractor per MUTCD/ADA. Replace existing
	Pedestrian Barricades if Disturbed
	To be paved after Traffic singal B-17156 project complete works. Anticipated completion of Traffic signal project is 6/30/2019. At intersection with Technology Pl 2 Bus pads and 5'x15' ADA boarding pad. See design for the curb ramps. Replace 30 If curb and gutter and 120 sf Sidewalk North of intersection with Technology Pl (remove from scope if work performed by other)
	At NW 2 Street light pull boxes to be re-graded. At 16725 See tree work T1 Replace 13 If curb and gutter and 60 sf sidewalk. Replace 1 pedestrian barricade after curb ramp construction
	Sprandels shall to be doweled into ex curb ramps
	SW and NW spandrels shall to be doweled into ex curb ramp
	Replace NW curb ramp with sidewalk. Keep the stop sign at the existing location. Relocate limit lines, and "STOP" pavement legends considering that the limit lines need to be located at least 24 inches behind the curb ramp wings. Provide five feet of red curb past all wings of the new curb ramps.
	Don't relocate the street name signs at SE PCR. Install a new pole and relocate the stop sign before the proposed curb ramp. Relocate the stop signs, limit lines, and "STOP" pavement legends considering that the limit lines need to be located at least 24 inches behind the curb ramp wings. Provide five feet of red curb past all wings of the new curb ramps.
1	At NE water meter box cover to be re-graded
1	At SE water meter box cover to be re-graded
1	At SE water meter box cover to be re-graded
	SW and SE spandrels shall be doweled into ex curb ramp

ltem	Area	Street Name	Cross Street 1	Traffic singal location		PCC Curb Ramp NW (Type)		PCC Curb Ramp SW (Type)	Relocate Pedestria n Push Button (EA)	New Pedestria n Push Button (EA)	New Pedestria n Push Button Post (EA)	Curb Ramp Count	Pedestrian Barricade (EA)	PCC Cross Gutter (SF)	PCC Spandrel (SF)	PCC Bus Pad (SF)	PCC Residential Driveway (SF)	Historical Contractor Date Stamps and Historical Impressions(EA)	Replace Curb and	Remove and Replace Existing Sidewalk (SF)	Met Boxe (EA
C46		CALLE DEL HUMO	AVNDA DEL GATO	NO			C1	C1				2									
C47		FROBISHER ST	REAGAN RD ("MARAUDER DR")	NO	C2	В	C2	В				4		330	485						<u> </u>
C48		FROBISHER ST	FROBISHER CR	NO	C1		C1	C1				3		270	510			1			
C49		FROBISHER ST	WESTONHILL DR	NO		C1	C1	C1				3									──
C50 C51		FROBISHER ST PEGASUS AV	Cul de Sac CAPRICORN WY	NO NO	C2	A	A	C2				4		760	1000						
C51		PEGASUS AV	PENTICTON WY	NO	C2	C1	A	C1				2		700	1000						
C53		PEGASUS AV	DELPHINUS WY	NO			В					1									<u> </u>
C54	11	PEGASUS AV	LIBRA DR	NO		C1	C1	C1				3									
C55	11	PEGASUS AV	GEMINI AV	NO	C2	C2						2		520	500			2			
C56		CRATER DR	CAPRICORN WY	NO	В		Α	Α				3									
C57		CRATER DR	PENTICTON WY	NO	C1	C1	C1					3			230						<u> </u>
C58	-	CANIS LN	LIBRA DR	NO	C2	C2		C1				3		330	500						<u> </u>
C59		CANIS LN	BOOTES ST	NO	A/C2	C1	C1	C1				3	2	1250	500						──
C60 C61		SCRIPPS RANCH BL SCRIPPS RANCH BL	AFFINITY CT ERMA RD	NO YES	A/C2 C2	A/C2 C2	C2					2	2	1350	500						├───
01	12	JUNIFFS NAIVUT BL		TES	C2	12	02					5									
C62	12	SCRIPPS RANCH BL	MIRA MESA BL	YES	в	A/C2			2	1	2	2	0								1
C63		CARILLON CT	STEUER WY	NO		A/C2	В	A/C2				3									
C64	13	CARILLON CT	Cul de Sac	NO																	
																					1
C65		JAMESTOWN RD	CONSTITUTION RD	NO		C2	B	C2				3		220	520				45	40	<u> </u>
C66 C67		JAMESTOWN RD JAMESTOWN RD	REBEL RD MILLWOOD RD	NO NO		B	C2 C2	C2 A				3		330 330	520 450						<u> </u>
C67		JAMESTOWN RD	JAMESTOWN CT	NO	В	A	12	C1				3		550	450						
C69		JAMESTOWN RD	JAMESTOWN CT	NO	B			C2				2		280	350						
C70		JAMESTOWN RD	Cul de Sac	NO										200	000						
C71	14	JAMESTOWN CT	Cul de Sac	NO																	
C72	14	JAMESTOWN WY	Cul de Sac	NO																	
																					1
C73 C74		CORK PL CORK PL		NO	A		A	B				3		620	1120		72		93	180	──
C74 C75		CORK PL	ARLENE CT Cul de Sac	NO NO	A	A	A	A				4		620	1120						
C76		DAWNE ST	LEHRER DR	NO		A						1		330	650						
C77		DAWNE ST	ARLENE ST	NO		A	A	A				3		000	000		100			264	
C78	15	DAWNE ST	end of the street at 5158	NO																	
C79		ARLENE ST	ARLENE CT	NO																	
C80	15	ARLENE CT	Cul de Sac	NO																	<u> </u>
			end of the street at 5636 (West																		1
C81 C82		REGINA AV REGINA AV	side) LIMERICK AV	NO NO															30	430	<u> </u>
C82		LIMERICK CT	LIMERICK AV	NO																	<u> </u>
C84		LIMERICK CT	Cul de Sac	NO																	
C85		AMARO CT	Cul de Sac	NO																	
C86	17	AMARO CT	AMARO DR	NO																	
C87		LA DUENA WY	GUINCHO RD	NO		C1		C1				2		330	545						
C88		LA DUENA WY	AMARO DR	NO																	<u> </u>
C89		GUINCHO RD	ANTIGUA BL	NO																	
C90		GUINCHO RD	GUINCHO PL	NO																	──
C91 C92		TORTUGA RD TORTUGA RD	ANTIGUA BL HERMANOS CT	NO NO		<u> </u>				<u> </u>			+	620		+					<u> </u>
C92 C93		TORTUGA RD	AVENIDA SANCHEZ	NO	-									020							<u> </u>
C94		HERMANOS RD	GUINCHO RD	NO	C1	C2	C1					3		330	530						<u> </u>
C95		HERMANOS RD	EL CABO CT	NO	C1	C1	1	C1	1	1		3	1	270	555	1					<u> </u>
C96	-	HERMANOS CT	Cul de Sac	NO																	
C97		KLEEFELD AV	CLAIREMONT MESA BL (FRNTG.)	NO																	
C98		KLEEFELD AV	ALLEY	NO																	<u> </u>
		KLEEFELD AV	BANNOCK AV	NO	C2	C2	C2	A				4		400	590						<u> </u>
C99	18	KLEEFELD AV				1	1	1	1	1			1		1	1	1	1	i i	1	1
							-														1
C100	18	KLEEFELD AV	SUSQUEHANNA PL	NO	D		В	Δ				1		310	290				20	160	<u> </u>
	18		SUSQUEHANNA PL WILLAMETTE AV	NO NO	В	A	В	A				1 3		310	290				20 13	160 200	<u> </u>
C100	18	KLEEFELD AV			В	A	В	A						310	290						
C100	18 18 18	KLEEFELD AV			B C2	A C2	B	A C2						310 580	290						

Aeter Boxes (EA)	TASK COMMENT
	At SW corner meters to be relocated
	Push buttons to be located by contractor per MUTCD/ADA. At NW 2 Caltrans count station covers to be re-graded
	At 5111 see item T2 . Replace PCC concrete panel 5x8 ft from parkway. Replace 45 ft of Curb and Gutter at 5111
	at 4521 see item T3
	In front at 4833 (north side) see item T23 and replace 81 If curb and gutter and
	124 sf sidewalk.
	at 5628 see item T25. Replace 188 + 242 sf sidewalk and 30 lf curb and gutter.
	Cross gutter and spandrels at Bannock to be redone per SDG 157
	Cross gutter and spandrels at Susquehanna to be done per SDG 157. New
	spandrels shall be doweled into the existing curb ramps
	At 4658 see item T8. Replace 13 lf curb and gutter and 200 sf sidewalk
	At 4404 Samoset Av notify the owner prior to start work: saw cut hand prints and place it on the homeowners lawn if feasible . Replace cross gutter in kind

ltem	Area	Street Name	Cross Street 1	Traffic singal location	PCC Curb Ramp NE (Type)		PCC Curb Ramp SE (Type)	1	Relocate Pedestria n Push Button (EA)	New Pedestria n Push Button (EA)	New Pedestria n Push Button Post (EA)	Curb Ramp Count	Pedestrian Barricade (EA)	1	PCC Spandrel (SF)	PCC Bus Pad (SF)	PCC Residential Driveway (SF)	Historical Contractor Date Stamps and Historical Impressions(EA)	Remove and Replace Curb and Gutter (LF)	Remove and Replace Existing Sidewalk (SF)	Meter Boxes (EA)	TASK COMMENT
C104	18	KLEEFELD AV	VALLEJO AV	NO	В	C2		C2				3									1	At NE water meter box cover to be re-graded
C105	18	KLEEFELD AV	Cul de Sac	NO																		
C106		SAMOSET AV	Cul de Sac	NO																		
C107	18	SAMOSET AV	SAGINAW AV	NO																		
C100	10						61					3					120		27	200		At 4320 and 4336 see item T9. At 4320 replace 16 lf curb and gutter and 60 sf
C108 C109		TECUMSEH WY SUSQUEHANNA PL	SAGINAW AV BANNOCK AV	NO NO	A	A	C1					3					126		37 10	268 80		brick tiled hardscape.
C109		WILLAMETTE AV	ROLFE RD	NO															60	80		at 4104 and 4111 see item T11. Replace 60 lf curb and gutter
0110	10																					At 4519 and 4545 see item T12. Replace 42 lf Curb and gutter and 320 sf
C111	18	MIAMI WY	CINDY ST	NO															42	320		sidewalk
C112	18	MIAMI CT	MIAMI WY	NO			А					1		300	140							
C113	18	MIAMI CT	Cul de Sac	NO																		
C114		ALMAYO CT	Cul de Sac	NO															54			At 4926 and 4934 see item T13. Replace 54 If curb and gutter
C115		ALMAYO CT	ALMAYO AV	NO			C2					1							21			at E side 4958 Almayo Ct see item T16. Replace 21 lf curb and gutter
C116		TRIANA ST	ALMAYO AV	NO															21			at N side 4685 Almayo Av see item T15. Replace 21 lf curb and gutter.
C117 C118		TRIANA ST TRIANA ST	SOUTHAMPTON ST CHESHIRE ST	NO NO		C2 C2						1										
C118 C119		TRIANA ST TRIANA ST	DERRICK DR	NO	C2	C2 C2						1										
C119 C120		TRIANA ST	ALLENHURST PL	NO	1.12	1.12						2		450								
C120		TRIANA ST	SEAFORD PL	NO										430								
C122		TRIANA ST	ANDALUSIA AV	NO	A	A		C1				3										For the SW corner relocate the school patrol yellow limit line 55' back (to West side). Relocate the stop signs, limit lines, and "STOP" pavement legends considering that the limit lines need to be located at least 24 inches behind the curb ramp wings. Provide five feet of red curb past all wings of the new curb ramps.
C123	19	TRIANA ST	LIMERICK AV	NO	A	A	A	A				4		380	490							
C124	19	TRIANA ST	DOLVA DR	NO	В	A	В	А				4		380	500							Relocate the stop signs, limit lines, and "STOP" pavement legends considering that the limit lines need to be located at least 24 inches behind the curb ramp wings. Provide five feet of red curb past all wings of the new curb ramps At 4573 1 Brisbane box tree root pruning/barrier installation and 15% crown reduction. RB depth 24 IN and length to match the repair removed. XGUTTER at
C125	19	LYRIC LN	CHATEAU DR	NO										370					65	144		CHATEAU. 15 LF CURB&GUTTER and 60 sf sidewalk at 4509 . 36 LF C&G and 84 sf sidewalk at 4503, 14 C and G A/F 4503
C126	19	LYRIC LN	CANOSA AV	NO		C2	C2	C2				3		1080	475							SPANDREL @ CANOSA
C127		LYRIC LN	BOWDEN AV	NO	C2	C2	A/C2	A/C2				4		680	1060							At 4573 see item T6. X-GUTTER at BOWDEN AV
C128		LYRIC LN	BELLVALE AV	NO	A/C2	C2	A/C2	A/C2				4		330	545							At 4601 see item T5
C129 C130		LYRIC LN	LIMERICK AV	NO	A	A	A	А				4		370	460				15	120		Spandrels shall be doweled into the ex curb ramp Replace the old curb ramp on NE side with sidewalk. Remove existing "STOP" sign and "All-Way" plaque from the streetlight pole and install on a new pole in the sidewalk behind the new curb ramp. Relocate the limit line at least 4 feet away from the closest crosswalk bar per SDM-116 and "STOP" pavement legend before the curb ramp as well. The limit line has to be located at least 24 inches behind the curb ramp wing. Provide five feet of red curb past all wings of the new.
C131	20	CANNINGTON DR	LIEBEL CT	NO		C2		C2				2		1700	540							
C132	20	CANNINGTON DR	HANNON CT	NO	C2	C1	C2	A/C2				4		540	950				60	80		at 4775 see item T17 . Replace 60 lf curb and gutter and 80 sf sidewalk
C133	20	CANNINGTON DR	PRINTWOOD WY	NO	C1	C1						2							80	680		Install yellow continental crosswalk for the North and South legs. Relocate the stop signs, limit lines, and "STOP" pavement legends considering that the limit lines need to be located at least 24 inches behind the curb ramp wings. Provide five feet of red curb past all wings of the new curb ramps. The limit lines for the stop signs shall be at least 4 feet away from the closest crosswalk bar per SDM-116.
C134	20	CANNINGTON DR	CLEEVE WY	NO	А	В	А	В				4										Between Printwood Wy and Cleeve Wy remove and replace 680 sf sidewalk and 150 lf curb and gutter.See item T18 Relocate the stop signs, limit lines, and "STOP" pavement legends considering that the limit lines need to be located at least 24 inches behind the curb ramp wings. Provide five feet of red curb past all wings of the new curb ramps. See tree work Remove existing crosswalks on the north and south legs. Install school crosswalk
C135	20	CANNINGTON DR	CHEAMES WY	NO	A/C2	В	A/C2	В				4		280	510							on the East leg. Relocate stop sign, limit line, and "STOP" pavement legend considering that the limit line has to be located at least 24 inches behind the curb ramp wing. Provide five feet of red curb past all wings of the new curb ramps.

ltem	Area	Street Name	Cross Street 1	Traffic singal location		PCC Curb Ramp NW (Type)	PCC Curb Ramp SE (Type)	1	Relocate Pedestria n Push Button (EA)		New Pedestria n Push Button Post (EA)	Curb Ramp Count	Pedestrian Barricade (EA)	PCC Cross Gutter (SF)	PCC Spandrel (SF)	PCC Bus Pad (SF)	PCC Residential Driveway (SF)	Historical Contractor Date Stamps and Historical Impressions(EA)	Replace Curb and	Remove and Replace Existing Sidewalk (SF)	Meta Boxe (EA
																		2			
C136	20	CANNINGTON DR	ARUNDEL PL	NO	C2	В	C2	В				4		340	510			1			
C137		CANNINGTON DR	FOYLE WY	NO	C2	В	C2	В				4		280	420						
C138		CANNINGTON DR	CHANDLER DR	NO	A	62	A					2		220	500			2			
C139 C140		CANNINGTON DR CANNINGTON DR	CASTLETON DR CHARING ST	NO NO	C2 A	C2 A	C2 A	A				3		330 340	500 440			2			
C140		CANNINGTON DR	ALLEY	NO										340	440						
C142	20	CANNINGTON DR	BEADNELL WY	NO	C1	C1	C1	C1				4									
C143		CANNINGTON DR	BALBOA AV	YES																	
C144		HARCOURT DR	BANTAM AV	NO	.	<u> </u>	A/C2	C2				2									
C145 C146	-	HARCOURT DR HARCOURT DR	RONDA AV LARRABEE AV	NO NO	A	A B	A A/C2	A B				4		520 340	400 550			3			
C140		HARCOURT DR	YOLANDA	NO	A	В	C2	C2				4		340		1					
C148			PODELL AV	NO	C1		C1	C1				3		0.0							
C149		HARCOURT DR	GOODWICK CT	NO																	
C150		GOODWICK CT	Cul de Sac	NO																	
C151		SANTO RD	CLAREMONT MESA BL	YES		62								220	200						
C152	22	SANTO RD	DRIVEWAY	NO		C2		C2				2		330	260						
C153	22	SANTO RD	PORTO CT	YES	A	C2	А	А				4		650	320						
C154	22	SANTO RD	SCHOOL DRIVEWAY			А		А				2		350	250						
C155	-	SANTO RD	TIERRASANTA BL	YES																	
C156		SANTO RD	AERO DR																		
C157 C158		SANTO RD SANTO RD	GURNARD ST CORPORAL DR																		
C158	-	SANTO RD	SCULPIN ST																		
C160		SANTO RD	PATRIOT ST																		
C161	22	SANTO RD	end of the street (South side)																		
																		3			1
C162	23	GLENROY ST	FORBES AV	NO	C2	C2	A	A				4		330	500	1			30		
C163		GLENROY ST	ELGIN AV	NO	C2		A	A				3		330	490			2			
C164		GLENROY ST GLENROY ST	DUNDEE AV COTTAGE AV	NO NO	C2 B	C2 B	A	A				4		340	450			4			1
C165		GLENROY ST	HILLSBORO ST	NO	C2	A	В					3						4			1
C167		GLENROY ST	BRUNSWICK AV	NO	62	~	C2	C2				2		340	460						
C168		GALA AV	HAMILL AV	NO	А		А					2		340				3			
C169	23	GALA AV	BIRCHWOOD ST	NO		C2	C2	C2				3		380	500			4			
C170	22			NO		67		62				2		220	250			2		124	
C170 C171		GALA AV GALEWOOD ST	ELDRIDGE ST HORNER ST	NO NO	C2 C2	C2 C2		C2 C2				3		320	250			4	55	124	1
		HORNER ST	BRUNSWICK AV	NO								5									-
C172	23				1	İ				1									İ		
C172 C173		BRUNSWICK AV	GALEWOOD ST	NO																	
C173 C174	23 24	BRUNSWICK AV BRYNWOOD WY	PASATIEMPO AV	NO																	
C173 C174 C175	23 24 24	BRUNSWICK AV BRYNWOOD WY BRYNWOOD WY	PASATIEMPO AV BRYNWOOD CT	NO NO		C1		C1				2		280	600						
C173 C174 C175 C176	23 24 24 24 24	BRUNSWICK AV BRYNWOOD WY BRYNWOOD WY BRYNWOOD WY	PASATIEMPO AV BRYNWOOD CT DEL PASO AV	NO NO NO		C1		C1				2		280	600						
C173 C174 C175 C176 C177	23 24 24 24 24 24	BRUNSWICK AV BRYNWOOD WY BRYNWOOD WY BRYNWOOD WY BRYNWOOD CT	PASATIEMPO AV BRYNWOOD CT DEL PASO AV Cul de Sac	NO NO NO NO		C1		C1				2		280	600						
C173 C174 C175 C176 C177 C178	23 24 24 24 24 24 25	BRUNSWICK AV BRYNWOOD WY BRYNWOOD WY BRYNWOOD WY BRYNWOOD CT CIBOLA CT	PASATIEMPO AV BRYNWOOD CT DEL PASO AV Cul de Sac Cul de Sac	NO NO NO NO				C1 C1				2		280	600						
C173 C174 C175 C176 C177	23 24 24 24 24 24 25 25 25	BRUNSWICK AV BRYNWOOD WY BRYNWOOD WY BRYNWOOD WY BRYNWOOD CT	PASATIEMPO AV BRYNWOOD CT DEL PASO AV Cul de Sac	NO NO NO NO	C1 C1	C1 C1								280							
C173 C174 C175 C176 C177 C178 C179	23 24 24 24 24 25 25 25 25 25	BRUNSWICK AV BRYNWOOD WY BRYNWOOD WY BRYNWOOD CT CIBOLA CT CIBOLA RD CIBOLA RD CIBOLA RD	PASATIEMPO AV BRYNWOOD CT DEL PASO AV Cul de Sac Cul de Sac HEMINGWAY AVE	NONONONONONONONO	1		C1 C1	C1				3			550						1
C173 C174 C175 C176 C177 C178 C179 C180 C181 C182	23 24 24 24 25 25 25 25 25 25 25 25	BRUNSWICK AV BRYNWOOD WY BRYNWOOD WY BRYNWOOD CT CIBOLA CT CIBOLA RD CIBOLA RD CIBOLA RD CIBOLA RD	PASATIEMPO AV BRYNWOOD CT DEL PASO AV Cul de Sac Cul de Sac HEMINGWAY AVE CIBOLA CT FORRESTAL RD LAURELRIDGE RD	NONONONONONONONONONO	C1 C1	C1 C1		C1 C1				3 3 3		270 340	550 510						1
C173 C174 C175 C176 C177 C178 C179 C180 C181 C182 C183	23 24 24 24 25 25 25 25 25 25 25 25 25	BRUNSWICK AV BRYNWOOD WY BRYNWOOD WY BRYNWOOD CT CIBOLA CT CIBOLA RD CIBOLA RD CIBOLA RD CIBOLA RD FORRESTAL RD	PASATIEMPO AV BRYNWOOD CT DEL PASO AV Cul de Sac Cul de Sac HEMINGWAY AVE CIBOLA CT FORRESTAL RD LAURELRIDGE RD OFRIA CT	NO NO NO NO NO NO NO NO NO NO NO NO NO	C1	C1		C1				3		270 340 260	550 510 520			1			1
C173 C174 C175 C176 C177 C178 C179 C180 C181 C182 C183 C184	23 24 24 24 25 25 25 25 25 25 25 25 25 25	BRUNSWICK AV BRYNWOOD WY BRYNWOOD WY BRYNWOOD CT CIBOLA CT CIBOLA RD CIBOLA RD CIBOLA RD CIBOLA RD CIBOLA RD FORRESTAL RD FORRESTAL RD	PASATIEMPO AV BRYNWOOD CT DEL PASO AV Cul de Sac Cul de Sac HEMINGWAY AVE CIBOLA CT FORRESTAL RD LAURELRIDGE RD OFRIA CT OFRIA AV	NO NO NO NO NO NO NO NO NO NO NO NO NO NO	C1 C1 C1	C1 C1 C1	C1	C1 C1				3 3 3 3		270 340 260 330	550 510 520			1			1
C173 C174 C175 C176 C177 C178 C179 C180 C181 C182 C183	23 24 24 24 25 25 25 25 25 25 25 25 25 25 25 25 25	BRUNSWICK AV BRYNWOOD WY BRYNWOOD WY BRYNWOOD CT CIBOLA CT CIBOLA RD CIBOLA RD CIBOLA RD CIBOLA RD FORRESTAL RD	PASATIEMPO AV BRYNWOOD CT DEL PASO AV Cul de Sac Cul de Sac HEMINGWAY AVE CIBOLA CT FORRESTAL RD LAURELRIDGE RD OFRIA CT	NO NO NO NO NO NO NO NO NO NO NO NO NO	C1 C1	C1 C1		C1 C1				3 3 3		270 340 260	550 510 520 450			1			1

Meter Boxes (EA)	TASK COMMENT
	Relocate stop sign, limit line, and "STOP" pavement legend considering that the limit line has to be located at least 24 inches behind the curb ramp wing. Provide five feet of red curb past all wings of the new curb ramps.
	Relocate the existing stop sign on a new pole in front of the SDG&E pole. Relocate stop sign, limit line, and "STOP" pavement legend considering that the limit line has to be located at least 24 inches behind the curb ramp wing. Provide five feet of red curb past all wings of the new curb ramps.
	Litility will have an all faur corrects to be regraded. Natify the school prior to
	Utility pull boxes on all four corners to be re-graded. Notify the school prior to start work and coordinate
	Notify the school prior to start work and coordinate
1	At NE water meter cover to be re-graded. At 7146 remove and replace 15 LF curb and gutter. At 7126 see item T19. Replace 15 lf curb and gutter
1	At NW water meter cover to be re-graded
1	At NW water meter cover to be re-graded
	Spandrels shall be doweled into ex curb ramps
	spanareis shan be doweled into ex curb failips
	At 5536 and 5564 see item T20. Replace 15 If curb and gutter and 124 sf sidewalk. Replace 40 If curb and gutter
1	At SW water meter cover to be re-graded
1	At NW water meter cover to be re-graded

Item	Area	Street Name	Cross Street 1	Traffic singal location	1	PCC Curb Ramp NW (Type)	1	PCC Curb Ramp SW (Type)	1	New Pedestria n Push Button (EA)	New Pedestria n Push Button Post (EA)	Curb Ramp Count	Pedestrian Barricade (EA)	PCC Cross Gutter (SF)	PCC Spandrel (SF)	PCC Bus Pad (SF)	PCC Residential Driveway (SF)	Historical Contractor Date Stamps and Historical Impressions(EA)	Remove and Replace Curb and Gutter (LF)	Remove and Replace Existing Sidewalk (SF)	Met Box (EA
C188		WINDING CREEK DR	JACKSON DR	NO		C1						1									
C189 C190		WINDING CREEK DR WINDING CREEK DR	BELL BLUFF AV HIGH MEADOW CT	NO NO	C2		C2	C2				1 2		270	480						
C190		WINDING CREEK DR	SHADY SANDS RD	NO	C2		C2					2		270	400						
C192		MARYFORD DR	Cul de Sac	NO																	<u> </u>
C193		BOBHIRD DR	HIGHWOOD DR	NO	C2	C2	C2	C2				4		380	500						
C194	27	BOBHIRD DR	MARYFORD DR	NO	А	Α		В				3		280	500						
C195		BOBHIRD DR	MAURY DR	NO	A	A/C2	A	A/C2				4		680	980						
C196		CLIMAX CT	Cul de Sac	NO		64		64				2		200	720						
C197 C198		CLIMAX CT LYTTON ST	HUDSON DR SAINT CHARLES AV	NO NO	В	C1		C1				3		280	720						1
C198		BARNETT AV	LYTTON ST	YES																	
C200 C201 C202	28 28	BARNETT AV BARNETT AV BARNETT AV	TRUXTON RD ALLEY LITTLE DR	YES NO NO			A	A				2			480				20		
C203		BARNETT AV	MENDONCA DR	NO																	
C204		BARNETT AV	PELELIU WY	NO																	
C205 C206		BARNETT AV BARNETT AV	HENDERSON AV WHEELIE UNIVERSITY	YES NO																	
C200		BARNETT AV	MIDWAY DRIVE (SMALL ISLAND)	YES																	
C208		BARNETT AV	MIDWAY DRIVE (ISLAND)	YES																	
C209	28	BARNETT AV	MIDWAY DR	YES																	
C210	28	BARNETT AV	JESSOP LN	NO																	
C211		BARNETT AV	CLOSED ENTRANCE TO BASE	NO																	
C212 C213		BARNETT AV	PACIFIC HY SB ON RA	NO NO																	<u> </u>
C213		BARNETT AV PACIFIC HY SB OFF RA	PACIFIC HY NB OFF RA PACIFIC HY	NO																	
C215		PACIFIC HY NB OFF RA	PACIFIC HY	NO																	<u> </u>
C216		EAST WESTINGHOUSE ST	WESTINGHOUSE ST (N)	NO																	
C217	29	EAST WESTINGHOUSE ST	LINBROOK DR	NO	C1		C1					2		300	360						
C218		EAST WESTINGHOUSE ST	VOLTA CT	NO	C1	C1	C1	C1				4		300							
C219		EAST WESTINGHOUSE ST	WESTINGHOUSE ST (S)	NO																	
C220 C221		VANCOUVER AV VANCOUVER AV	2377/2373 Vancouver AV MAPLE ST	NO NO																	
C222		VANCOUVER AV	KALMIA ST	NO	C1	C1		C1				3		450					200		
		COLLIER AV	AUSTIN DR	NO		-															
C224	32	COLLIER AV	ATLANTA DR	NO																	
C225		COLLIER AV	54TH ST	NO																	<u> </u>
C226		UNIVERSITY (FTG) AV	58TH ST	NO	64	C1		C1				2							20		<u> </u>
C227 C228		UNIVERSITY (FTG) AV FROUDE ST	60TH ST ALHAMBRA ST	NO NO	C1	C1						2							20		
C220		FROUDE ST	ALLEY	NO																	
C230		FROUDE ST	OSPREY ST	NO																	
C231		FROUDE ST	ALLEY	NO																	
C232		FROUDE ST	GRANGER ST	NO															20	160	
C233		FROUDE ST	ALLEY	NO																	─
C234		FROUDE ST	TIVOLI ST ALLEY	NO									-								
C235 C236		FROUDE ST FROUDE ST	ALLEY ADAIR ST	NO NO									-								
C230		FROUDE ST	ALLEY	NO									1								+
C238		FROUDE ST	POINT LOMA AV	NO																	
C239	35	AGOSTO ST	Cul de Sac	NO																	
C240		AGOSTO ST	MARZO ST	NO			C1	C1		<u> </u>		2	ļ	ļ							\square
C241		AGOSTO ST	DEL SUR BL	NO																	
C242		MARZO ST MARZO ST	DEL SUR BL PIEDRA ST	NO NO		C1	C1	C1				3									
C243 C244		DEL SOL LN	ROSA LINDA ST	NO	C1	C1 C1	C1 C1	C1 C1				3	-	320	520						
0277														320	520						1
			DEL SOL BL	NO	C1	C1	А	I	1	1		3	1	1		I				1	1 1
C245 C246		ARRUZA ST	PIEDRA ST	NU	U	- C1						5									

Meter Boxes (EA)	TASK COMMENT
	Relocate the stop sign, limit line, and "STOP" pavement legend considering that the limit lines need to be located at least 24 inches behind the curb ramp wings
1	Relocate water meter box at NE corner
	Panels in the proximity of the two curb ramp to be poured monolitically with the panels/spandrels. Loops shall to be cut on top of the concrete panel
	Mid block cross gutter at 1782. 20' transition to match cross slope
	Remove and replace cross gutter at Kalmia St
1	Install STOP pavement marking legend for northbound Del Sol Ln at 8 feet back from the STOP bar. At SE traffic lights box cover to be re-graded

ltem	Area	Street Name	Cross Street 1			1	PCC Curb Ramp SE (Type)	Ramp SW	n Push	Pedestria	 Curb Ramp Count	Pedestrian Barricade (EA)	PCC Cross Gutter (SF)	PCC Spandrel (SF)	PCC Bus Pad (SF)	PCC Residential Driveway (SF)	Historical Contractor Date Stamps and Historical Impressions(EA)	Replace Curb and	Sidowalk	Meter Boxes (EA)	TASK COMMENT
C247	35 (CTE LAS TONADAS	VIA LAS TONADAS	NO	C2		C2	C1			3		280	480			4				
C248	35	/IA LAS TONADAS	VISTA LN	NO									330	620							Cross gutter to be done. Spandrels need to be done and shall to be doweled into existing ramps
C249	35 \	/IA LAS TONADAS	Cul de Sac	NO																	
C250	35 \	/IA LAS TONADAS	VISTA (SB) LN	NO				C1			1										

 89
 104
 91
 96
 7
 4
 7
 380
 5
 37645
 44509
 2400
 298
 46 1064 3705 11

APPENDIX M

TREE ESTIMATED QUANTITIES

Item	Segment ID	TREE FLOC	Street Name	Cross Street 1	Cross Street 2	Address	Tree Root pruning/tree trimming & Barrier Installed	Small Tree Removal & Disposal (<24" Trunk Diameter)	Large Tree Removal & Disposal (>=24" trunk diameter)	New Tree Planting (EA)	Tree Scope of work
T1	SS-028449	TR-RW-0131170	WEST BERNARDO DR	VIA DEL CAMPO	WEST BERNARDO CT	16678 W Bernardo Dr	1			0	at 16725 W Bernardo Dr for 1 Pine tree root pruning/barrier installation and 15% crown reduction. RB depth 24 IN and length to match the repair.
T2	SS-014503	TR-RW-0062974	JAMESTOWN RD	CONSTITUTION RD	REBEL RD	5111 Jamestown Rd		1		1	At 5111 remove Ash tree and new plant Raywood Ash tree (15 Gal)
Т3	SS-014505	TR-RW-0062993	JAMESTOWN WY	BEGIN	JAMESTOWN RD	4521 Jameston Wy		1		1	At 4521 remove Ash tree and new plant Raywood Ash tree (15 Gal)
T4	SS-002739		ARLENE ST	ARLENE CT	DAWNE ST	house at 4851 Cork Pl	1			0	4851 Cork pl on Arlene St side for 1 Pine tree root pruning/barrier installation and crown reduction for street clearance. RB depth 18 IN and length 50 IN.
T5	SS-017047	TR-RW-0066111	LYRIC LN	BELLVALE AV	LIMERICK AV	4601 Lyric Ln		1		1	At 4601 remove Brisbane Box tree and new plant New Zealand X-Mass tree (15 Gal)
Т6	SS-017048	TR-RW-0066110	LYRIC LN	BOWDEN AV	BELLVALE AV	4573 Lyric Ln	1			0	At 4573 Brisbane box tree root pruning/barrier installation and 15% crown reduction. RB depth 24 IN and length to match the repair
Т7	SS-017050	TR-RW-0066109 TR-RW-0066108	LYRIC LN	CHATEAU DR	CANOSA AV	4503 and 4509 Lyric Ln	2				At 4503 and 4509 2 Brisbane Box trees root pruning/barrier installation and 15% crown reduction. RB depth 24 IN and length to match the repair
Т8	SS-015299	TR-RW-0061101	KLEEFELD AV	SAMOSET AV	WILLAMETTE AV	house at 4275 Willamette Av		2			At 4658 remove 2 Brisbane Box trees and new plant 2 New Zealand X-Mass trees (15 Gal)
Т9	SS-026238	TR-RW-0061034 TR-RW-0061036	TECUMSEH WY	SAGINAW AV	KLEEFELD AV	4320 and 4336 Tecumseh Wy	2				At 4320 and 4336 2 Jacaranda trees root pruning/barrier installation and 15% crown reduction. RB depth 24 IN and length to match the repair
T10	SS-003540		BANNOCK AV	SUSQUEHANNA PL	KLEEFELD AV	4173 Bannock Ave	1	1		0	At 4173 Bannock AV root prune pepper tree and install root barrier 15 IN lenght and 24 IN depth. Remove 10 ft tall King Palm adiacent pepper tree
T11	SS-028795	TR-RW-0060907 TR-RW-0060933	WILLAMETTE AV	ROLFE RD	KLEEFELD AV	4104 and 4111 Willamette Av			2		at 4104 and 4111 remove 2 Ash trees and new plant 2 Raywood Ash (15 Gal)
T12	SS-018218	TR-RW-0061095	ΜΙΑΜΙ ΨΥ	CINDY ST	ΜΙΑΜΙ CT	4545 and 4519 Miami Wy		2		2	At 4519 and 4545 remove 2 Acaranda trees and new plant 2 Gold Medallion trees (15 Gal)
T13	SS-002171	TR-RW-0065245 TR-RW-0065246	ALMAYO CT	BEGIN	ALMAYO AV	4926 and 4934 Almayo Ct		2		2	Remove 2 Bottle Brush trees at 4926 and 4934 and new plant 2 New Zealand X-Mass trees
T14	SS-026820		TRIANA ST	LIMERICK AV	DOLIVA DR	5350 Triana St	1	1		1	At 5350 root prune Ficus tree and install root barrier 25 IN lenght and 18 IN depth. At same address remove 20 IN Ficus in City ROW
T15	SS-026813	TR-RW-0065254	TRIANA ST	ALMAYO AV	SOUTHAMPTON ST	N side 4685 Almayo Av			1	1	at N side 4685 Almayo Av remove 1 Brazilian Pepper tree and new plant New Zealand X-Mass tree (15 Gal)
T16	SS-002169	TR-RW-0065244	ALMAYO AV	ALMAYO CT	TRIANA ST	E side 4958 Almayo Ct		1		1	at E side 4958 Almayo Ct remove 1 Bottle Brush tree and new plant New Zealand X-Mass tree (15 Gal)
T17	SS-006133	TR-RW-0062148	CANNINGTON DR	HANNON CT	LIEBEL CT		2				at 4775 for 2 Carobe trees root pruning and barrier installation and 15% crown reduction. RB depth 24 IN and length to match the repair

Item	Segment ID	TREE FLOC	Street Name	Cross Street 1	Cross Street 2	Address	Tree Root pruning/tree trimming & Barrier Installed	Small Tree Removal & Disposal (<24" Trunk Diameter)	Large Tree Removal & Disposal (>=24" trunk diameter)	New Tree Planting (EA)	Tree Scope of work
T18	SS-006125		CANNINGTON DR	CLEEVE WY	PRINTWOOD WY	Previously removed because in construction with Sidewalk Replacement Group 1603 but 20190402 added again to AC 1702 . See MD's email for arborist reccomendation	2	3		3	At 6351 remove 3 of 5 trees (South: the Sweet Gum Liquidambar in front of 6418 Cleeve Wy) and root prune 2 sides and barrier installation and 15% crown reduction for 2 of 5 trees (North: the Malaleuca in front of 6351 Printwood Wy) per City arborist Christine Stontz reccomendation. Contact Christine Stontz to be present during the root pruning of the two trees that need to be kept.
T19	SS-012248	TR-RW-0026106	GLENROY ST	ELGIN AV	FORBES AV		1			0	At 7126 Brisbane Box tree root pruning and barrier installation and 15% crown reduction. RB depth 24 IN and length to match the repair
T20	SS-011762	TR-RW-0026137	GALA AV	BIRCHWOOD ST	ELDRIDGE ST		1		1	1	Remove 1 Sweet Gum Liquidambar tree at 5536 and new plant 1 Honk Kong Orchid (15 Gal). At 5564 for 1 Honk Kong Orchid tree root pruning and barrier installation and 15% crown reduction. RB depth 24 IN and length to match the repair
T21	SS-011634	TR-RW-0208654	FROUDE ST	OSPREY ST	GRANGER ST		1			0	At 4603 Granger St on Froude St side root prune Pine tree and install root barrier 20 IN length and 18 IN depth
T22	SS-027756	TR-RW-0118121	VIA FRONTERA	BEGIN	VIA ESPRILLO	10966 Via Frontera	1			I 0	Pine tree at 10966 root pruning/barrier installation and 15% crown reduction. RB depth 24 IN and length to match the repair
T23	SS-007958	TR-RW-0062794 TR-RW-0062793 TR-RW-0062792 TR-RW-0062772	CORK PL	DIANE AVE	ARLENE CT	4833 Cork Pl		4		4	At 4833 remove 4 Sweet Gum Liquidambar trees and new plant 4 Brisbane box trees (15 Gal) - 3 if drivewY NOT INCLUDED
T24	SS-008801	TR-RW-0062785	DAWNE ST	ARLENE ST	END	5141 Dawne st			1		at 5141 Dawne St remove 1 Pine tree and new plant 1 Brisbane Box tree (15 Gal)
T25	SS-022992	TR-RW-0061617	REGINA AV	BEGIN	LIMERICK AV	5628/5629 Regina Av			2	2	at 5628 remove 2 Pepper Trees and new plant 2 Gold Medallion (15 Gal)
T26	SS-031611		ØNIVERSITY (FTG) AV	60ТН ST	58TH St	5990 University Av (FTG)			1	1	At 5990 University AV frontage - 40 ft SW from intersection with 60TH ST remove 26 IN Carob tree and new plant Flamegold tree (15 Gal). Contact City Arborist Brian Widener before to remove tree in order to notify Parks Authority the removal and new plant
T27	SS-009791	TR-RW-0075679	EAST WESTINGHOUSE ST	VOLTA CT	LINBROOK DR	in front of 1857 E Westinghouse St	1			0	50 ft South from 1868 Westinghouse St root prune a Stone Pine and install root barrier 20 IN length and 18 IN depth
T28	SS-004337		BLACK MTN RD	FALL RIVER WY	CARMEL MTN RD	in front of 1857 E Westinghouse St	1			0	At 13450 Sawtooth St at SE corner intersection Black Mountain Rd and Fall River Wy root prune private tree and install RB 18 IN depth and length to match repair

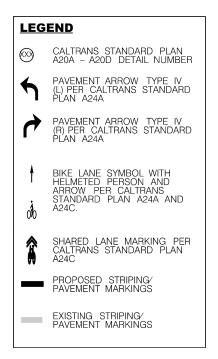
Quantity Total

APPENDIX N

STRIPING MODIFICATIONS

Item	Segment ID	Street Name	Cross Street / Limits	TASK COMMENT
SM1	SS-027697	VIA DEL CAMPO	VIA ESPRILLO	See striping modification plan
SM2	SS-028450	WEST BERNARDO DR	TECHNOLOGY DR	See striping modification plan and traffic signal plan
SM3	SS-028444 SS-028443 SS-028449 SS-028442	WEST BERNARDO DR	from Rancho Bernardo Rd to Bernardo Center Dr	See striping modification plan
SM4	SS-004337	BLACK MTN RD	FALL RIVER WY	Keep the stop sign at the existing location. Relocate limit lines, and "STOP" pavement legends considering that the limit lines need to be located at least 24 inches behind the curb ramp wings. Provide five feet of red curb past all wings of the new curb ramps.
SM5	SS-025962 SS-025960	SURCO DR	SANTA ARMINTA AV	Don't relocate the street name signs at SE PCR. Install a new pole and relocate the stop sign before the proposed curb ramp. Relocate the stop signs, limit lines, and "STOP" pavement legends considering that the limit lines need to be located at least 24 inches behind the curb ramp wings. Provide five feet of red curb past all wings of the new curb ramps.
SM6	SS-026318 SS-026319	TRIANA ST	ANDALUSIA AV	For the SW corner relocate the school patrol yellow limit line 55' back (to West side). Relocate the stop signs, limit lines, and "STOP" pavement legends considering that the limit lines need to be located at least 24 inches behind the curb ramp wings. Provide five feet of red curb past all wings of the new curb ramps.
SM7	SS-026820	TRIANA ST	DOLVA DR	Relocate the stop signs, limit lines, and "STOP" pavement legends considering that the limit lines need to be located at least 24 inches behind the curb ramp wings. Provide five feet of red curb past all wings of the new curb ramps
SM8	SS-006123	CANNINGTON DR	MT ABERNATHY AV	Replace the old curb ramp on NE side with sidewalk. Remove existing "STOP" sign and "All-Way" plaque from the streetlight pole and install on a new pole in the sidewalk behind the new curb ramp. Relocate the limit line at least 4 feet away from the closest crosswalk bar per SDM-116 and "STOP" pavement legend before the curb ramp as well. The limit line has to be located at least 24 inches behind the curb ramp wing. Provide five feet of red curb past all wings of the new.
SM9	SS-006124 SS-006125	CANNINGTON DR	PRINTWOOD WY	Install yellow continental crosswalk for the North and South legs. Relocate the stop signs, limit lines, and "STOP" pavement legends considering that the limit lines need to be located at least 24 inches behind the curb ramp wings. Provide five feet of red curb past all wings of the new curb ramps. The limit lines for the stop signs shall be at least 4 feet away from the closest crosswalk bar per SDM-116.
SM10	SS-006125 SS-006126	CANNINGTON DR	CLEEVE WY	Between Printwood Wy and Cleeve Wy remove and replace 680 sf sidewalk and 150 lf curb and gutter.See item T18 Relocate the stop signs, limit lines, and "STOP" pavement legends considering that the limit lines need to be located at least 24 inches behind the curb ramp wings. Provide five feet of red curb past all wings of the new curb ramps. See tree work

Item	Segment ID	Street Name	Cross Street / Limits	TASK COMMENT
SM11	SS-006126 SS-006127	CANNINGTON DR	CHEAMES WY	Remove existing crosswalks on the north and south legs. Install school crosswalk on the East leg. Relocate stop sign, limit line, and "STOP" pavement legend considering that the limit line has to be located at least 24 inches behind the curb ramp wing. Provide five feet of red curb past all wings of the new curb ramps.
SM12	SS-006127 SS-006128	CANNINGTON DR	ARUNDEL PL	Relocate stop sign, limit line, and "STOP" pavement legend considering that the limit line has to be located at least 24 inches behind the curb ramp wing. Provide five feet of red curb past all wings of the new curb ramps.
SM13	SS-006128 SS-006129	CANNINGTON DR	FOYLE WY	Relocate the existing stop sign on a new pole in front of the SDG&E pole. Relocate stop sign, limit line, and "STOP" pavement legend considering that the limit line has to be located at least 24 inches behind the curb ramp wing. Provide five feet of red curb past all wings of the new curb ramps.
SM14	SS-024315 SS-024316	SANTO RD	from CLAREMONT MESA BL to TIERRASANTA BL	See striping modification plan
SM15	SS-028913	WINDING CREEK DR	JACKSON DR	Relocate the stop sign, limit line, and "STOP" pavement legend considering that the limit lines need to be located at least 24 inches behind the curb ramp wings
SM16	SS-017055 SS-017056 SS-003593 SS-003589 SS-003592 SS-003591 SS-003588 SS-003590	LYTTON ST AND BARNETT AV	from ROSECRAN ST TO PACIFIC HIGHWAY RAMPS	See striping modification plan
SM17		DEL SOL LN	DEL SOL BL	Install STOP pavement marking legend for northbound Del Sol Ln at 8 feet back from the STOP bar.



SANTO RD STRIPING IMPROVEMENT

WORK TO BE DONE THE IMPROVEMENTS CONSIST OF THE FOLLOWING WORK TO BE DONE ACCORDING TO THESE PLANS AND THE STANDARD SPECIFICATIONS AND THE STANDARD DRAWINGS OF THE CITY OF SAN DIEGO.

STRIPING AND SIGNING GENERAL NOTES

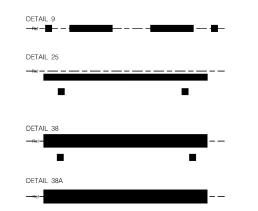
- 1. IT SHALL BE THE RESPONSBILTIY OF THE CONTRACTOR TO VERIFY ALL EXISTING CONDITIONS AND RIGHT OF WAY PRIOR TC CONSTRUCTION.
- 2. ALL WORK SHALL CONFORM TO THE MOST RECENT ADOPTED EDITION OF THE FOLLOWING MANUALS:

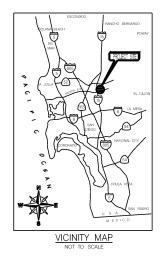
of the following his	110/1201	
DOCUMENT NO.	EDITION	DESCRIPTION
PWPI070116-01	2018	STANDARD SPECIFICATIONS FOR PUBLIC WORKS CONSTRUCTION (THE "GREENBOOK")
PWPI070116-02	2018	CITY OF SAN DIEGO STANDARD SPECIFICATIONS FOR PUBLIC WORKS CONSTRUCTION (THE "WHITEBOOK")
PWPI092816-05	2018	CALIFORNIA DEPARTMENT OF TRANSPORTATION (CALTRANS) STANDARD SPECIFICATIONS
PWPI092816-06	2018	CALTRANS STANDARDS PLANS
PWPI092816-07	2014 REV. 3	CALIFORNIA MANUAL ON UNIFORM TRAFFIC CONTROL DEVICES (CA MUTCD)

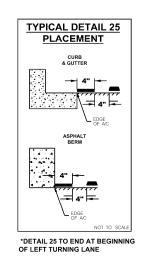
- 3. ALL SIGNING AND STRIPING IS SUBJECT TO THE APPROVAL OF THE CITY ENGINEER PRIOR TO INSTALLATION AND/OR REMOVAL.
- 4. THE CONTRACTOR SHALL REMOVE ALL CONFLICTING STRIPING, PAVEMENT MARKINGS AND LEGENDS. ANY DEBRIS SHALL BE PROMPLTY REMOVED BY THE CONTRACTOR.
- 5. ALL RAISED MEDIAN NOSES SHALL BE PAINTED AS DIRECTED.
- 6. STRIPED CROSSWALKS SHALL HAVE INSIDE DIMENSIONS OF 10 FEET UNLESS INDICATED OTHERWISE.
- 7. PEDESTRIAN CROSSWALKS, LIMIT LINES, PAVEMENT ARROWS, AND PAVEMENT LEGENDS SHALL BE INSTALLED UTILIZING THERMOPLASTIC MARKING MATERIAL UNLESS OTHERWISE NOTED.
- 8. A MINIMUM OF 2' BLACK PAINT BORDER SHALL BE APPLIED TO ALL TRAFFIC STRIPING, MARKINGS, AND LEGENDS ON CONCRETE PAVEMENT.
- 9. THE CONTRACTOR SHALL NOTIFY THE CITY TRAFFIC ENGINEER AT (858) 495-4741 A MINIMUM OF FIVE (5) WORKING DAYS PRIOR TO AND UPON COMPLETION OF STRIPING AND SIGNING.
- 10. ORTHOGRAPHIC PHOTOS SHOWN IN THE BACKGROUND ARE FOR REFERENCE ONLY AND MAY NOT REFLECT EXISTING CONDITIONS.

STRIPING DETAILS

LANE WIDTH DIMENSIONS ARE DEFINED AS CENTER OF STRIPE TO FACE OF CURBMEDIAN (WHERE PRESENT) OR CENTER OF STRIPE TO CENTER OF STRIPE UNLESS OTHERWISE NOTED. THE REFERENCE LINE OF THE SPECIFIC STRIPING DETAILS ARE SHOWN BELOW (NOT TO SCALE):







S	Н	F	F	I	Ν	D	E,	X
_					-			-

SHEET NO.	DISCIPLINE CODE	TITLE	LIMI
-	G-I	COVER SHEET	
1	T-I	TRAFFIC PLANS	TIERRASANTA BLVD TO
2	T-2	TRAFFIC PLANS	PORTO CT TO CLAIREI

DISCIPLINE CODE

G GENERAL

T TRAFFIC CONTROL

STREET CLASSIFICATION

STREET NAME: SANTO ROAD STREET CLASSIFICATION: COLLECTOR

The City of **SAN DIEG**

Transportation & Storm Water



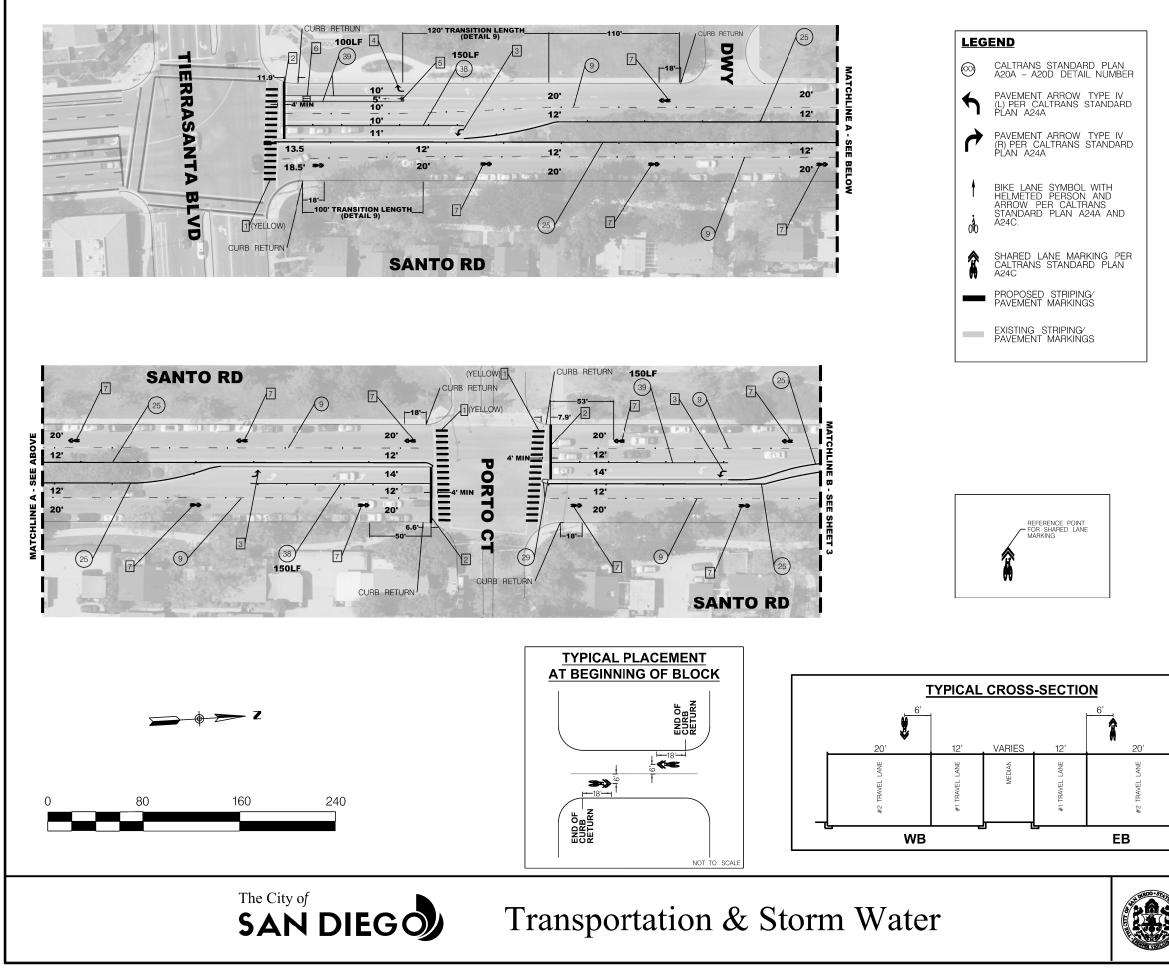
OF CAUTOMM

pw:\\CSDSDCTPWISE01.AD.SANNET.GOV:ProjectWise\Documents\TSW\TEO\Multi-Modal\Santo Rd\SantoRd_Master_Striping.dgn Sheet 1 62r2019 9:50:39 AM Asphalt Resurfacing Group 1702

CONSTRUCTION NOTES

		TRANSPORTATION AND STORM WATER DEPT. SEVER N/A SHEET 1 OF 3 SHEETS WES N/A W05 CMALD PORNAN
		SANTO RD BETWEEN CLAIREMONT MESA BLVD AND TIERRASANTA BLVD
		STRIPING AND SIGNAGE PLAN FOR:
	O CLAIREMONT M MONT MESA BLV	
LIM	ITS	
		6' FROM THE LEFT TRAVEL LANE AT 140' INTERVALS OR AS SHOWN PER PLAN.
	7	INSTALL THERMOPLASTIC SHARED LANE MARKINGS PER CALTRANS STANDARD PLAN A24C, CENTERED
	6	INSTALL TYPE Q BICYCLE DETECTOR LOOP, AND DETECTOR LEAD-IN CABLE (DLC) FOR EVERY NEW BICYCLE LOOP DETECTOR TO THE CONTROLLER CABINET, PER CALTRANS STANDARD PLAN ES-5B. AT 44' IN ADVANCE OF LIMIT LINE. CONTRACTOR TO ENSURE ALL NECESSARY WORK IS COMPLETED TO MAKE NEW LOOP(S) OPERATIONAL.
	5	INSTALL BIKE LANE SYMBOL WITH HELMETED PERSON AND ARROW PER CALTRANS STANDARD PLAN A24A, AND A24C, AT 300' INTERVALS TYPICAL OR AS SHOWN PER PLAN.
	4	INSTALL PAVEMENT ARROW TYPE IV (R) PER CALTRANS STANDARD PLAN A24A, CENTERED IN TRAVEL LANE.
	3	INSTALL PAVEMENT ARROW TYPE IV (L) PER CALTRANS STANDARD PLAN A24A, CENTERED IN TRAVEL LANE.
	2	INSTALL PAVEMENT MARKING LIMIT LINE PER CALTRANS STANDARD PLAN A24E, AS SHOWN PER PLAN.
		THE STRIPING AND MARKINGS SHOULD BE A MINIMUM OF 4' FROM CONTINENTAL CROSSWALK. ONLY STRIPE CONTINENTAL CROSSWALKS WITHIN RESURFACING LIMITS. RESIDENT ENGINEER TO APPROVE CROSSWALK STRIPING PATTERN IN FIELD PRIOR TO INSTALLATION.

ATE COMPLETE

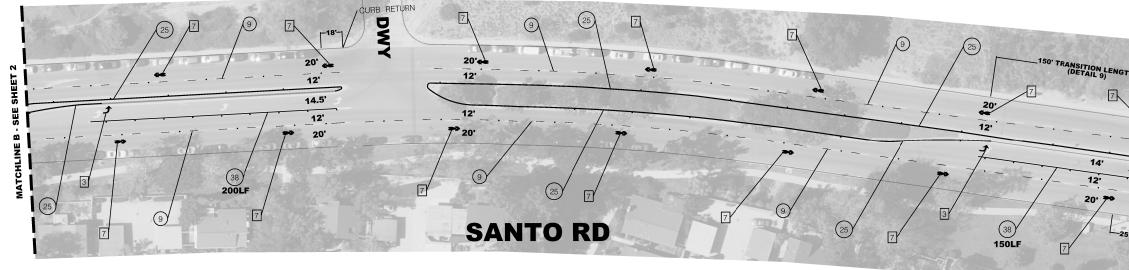


Asphalt Resurfacing Group 1702

CONSTRUCTION NOTES (THIS SHEET)

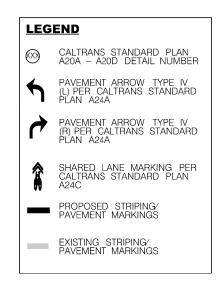
- INSTALL CONTINENTAL CROSSWALK PER CITY OF SAN DIEGO STANDARD PLAN SDM-116. ALL OF THE STRIPING AND MARKINGS SHOULD BE A MINIMUM OF 4' FROM CONTINENTAL CROSSWALK. ONLY STRIPE CONTINENTAL CROSSWALKS WITHIN RESURFACING LIMITS. RESIDENT ENGINEER TO APPROVE CROSSWALK STRIPING PATTERN IN FIELD PRIOR TO INSTALLATION.
- 2 INSTALL PAVEMENT MARKING LIMIT LINE PER CALTRANS STANDARD PLAN A24E, AS SHOWN PER PLAN.
- INSTALL PAVEMENT ARROW TYPE IV (L) PER CALTRANS STANDARD PLAN A24A, CENTERED IN TRAVEL LANE.
- INSTALL PAVEMENT ARROW TYPE IV (R) PER
CALTRANS STANDARD PLAN A24A, CENTERED IN
TRAVEL LANE.
- INSTALL BIKE LANE SYMBOL WITH HELMETED PERSON AND ARROW PER CALTRANS STANDARD PLAN A24A, AND A24C, AT 300' INTERVALS TYPICAL OR AS SHOWN PER PLAN.
- INSTALL TYPE Q BICYCLE DETECTOR LOOP, AND DETECTOR LEAD-IN CABLE (DLC) FOR EVERY NEW BICYCLE LOOP DETECTOR TO THE CONTROLLER CABINET, PER CALTRANS STANDARD PLAN ES-5B. AT 44' IN ADVANCE OF LIMIT LINE. CONTRACTOR TO ENSURE ALL NECESSARY WORK IS COMPLETED TO MAKE NEW LOOP(S) OPERATIONAL.
- INSTALL THERMOPLASTIC SHARED LANE MARKINGS PER CALTRANS STANDARD PLAN A24C, CENTERED 6' FROM THE LEFT TRAVEL LANE AT 140' INTERVALS OR AS SHOWN PER PLAN.

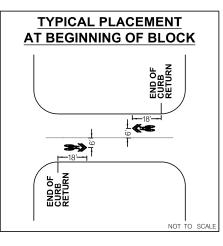
				T–1
			ANTO R	_
<u>_</u>		TRANSPORTATION AND	EGO, CALIFORNIA D STORM WATER DEPT. F 3 SHEETS AM/9 DATE	WATER WBS SEWER N/A BUENTED BY DONALD PORNAN PROJECT MANAGER
S CUTION	10000000000000000000000000000000000000		APPRIVED DATE FILMED 62/2019	CCS83 COORDINATE

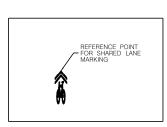


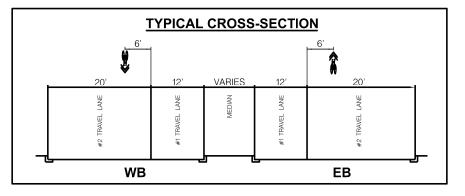
CONSTRUCTION NOTES (THIS SHEET)

- INSTALL CONTINENTAL CROSSWALK PER CITY OF SAN DIEGO STANDARD PLAN SDM-116. ALL OF THE STRIPING AND MARKINGS SHOULD BE A MINIMUM OF 4'FROM CONTINENTAL CROSSWALK. ONLY STRIPE CONTINENTAL CROSSWALKS WITHIN RESURFACING LIMITS. RESIDENT ENGINEER TO APPROVE CROSSWALK STRIPING PATTERN IN FIELD PRIOR TO INSTALLATION.
- 2 INSTALL PAVEMENT MARKING LIMIT LINE PER CALTRANS STANDARD PLAN A24E, AS SHOWN PER PLAN.
- INSTALL PAVEMENT ARROW TYPE IV (L) PER CALTRANS STANDARD PLAN A24A, CENTERED IN TRAVEL LANE.
- INSTALL PAVEMENT ARROW TYPE IV (R) PER
CALTRANS STANDARD PLAN A24A, CENTERED IN
TRAVEL LANE.
- INSTALL THERMOPLASTIC SHARED LANE MARKINGS PER CALTRANS STANDARD PLAN A24C, CENTERED 6' FROM THE LEFT TRAVEL LANE AT 140' INTERVALS OR AS SHOWN PER PLAN.










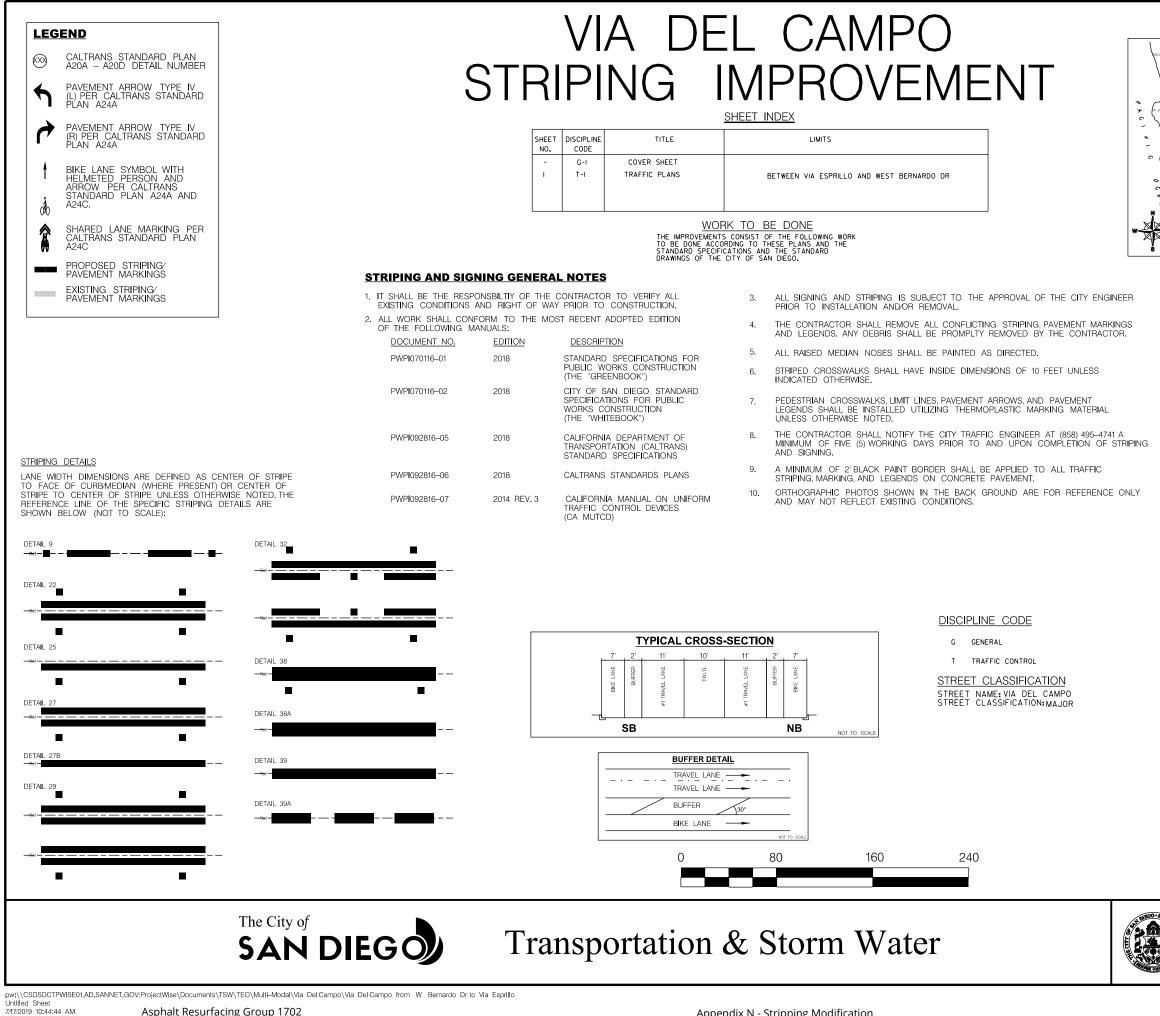


Transportation & Storm Water



Asphalt Resurfacing Group 1702

Appendix N - Stripping Modification



Appendix N - Stripping Modification

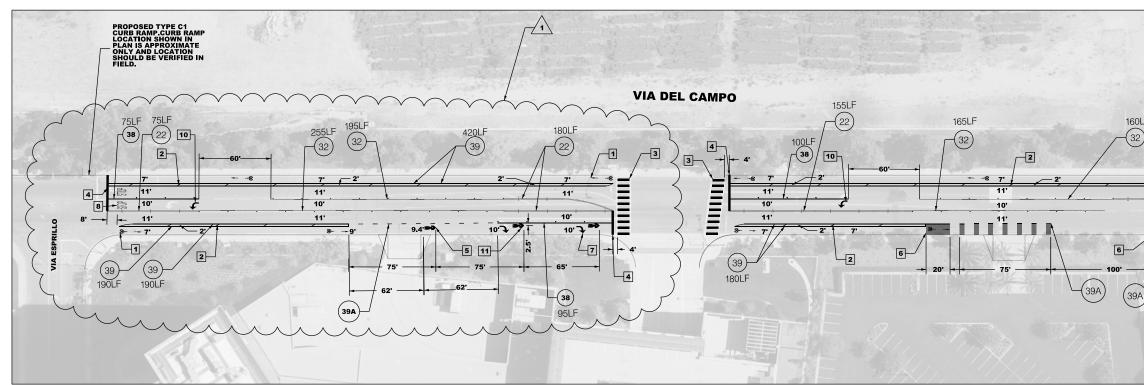


CONSTRUCTION NOTES

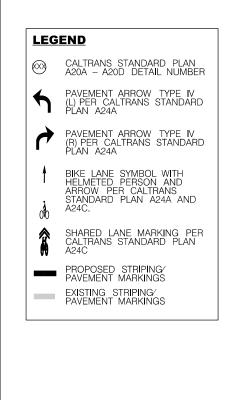
- INSTALL BIKE LANE SYMBOL WITH HELMETED PERSON 1 AND ARROW PER CALTRANS STANDARD PLAN A24A, AND A24C, AT 300' INTERVALS TYPICAL OR AS INDICATED IN PLAN.
- INSTALL 6" WHITE DIAGONAL CROSS HATCHING 2 THERMOPLASITC 125 MIL STRIPE ANGLED AT 30 DEGREES AND AT 40' INTERVALS SEE BUFFER DETAIL.
- INSTALL CONTINENTAL CROSSWALK PER CITY 3 OF SAN DIEGO STANDARD PLAN SDM-116. ALL OF THE STRIPING AND MARKINGS SHOULD BE A MINIMUM OF 4' FROM CONTINENTAL CROSSWALK. ONLY STRIPE CONTINENTAL CROSSWALKS WITHIN RESURFACING LIMITS. RESIDENT ENGINEER TO APPROVE CROSSWALK STRIPING PATTERN IN FIELD PRIOR TO INSTALLATION.
- 4 INSTALL 12" SOLID WHITE THERMOPLASTIC LINE.
- INSTALL SHARED LANE MARKINGS PER CALTRANS STANDARD PLAN A24C, CENTERED IN TRAVEL LANE, 5 AS SHOWN ON THE PLAN.
- INSTALL GREEN PAINT (ENNIS FLINT PRODUCT 6 CODE 183, PRODUCT COLOR 34108 OR APPROVED EQUAL) 2 COATS, AND RETROREFLECTIVE BEADS FOR EACH COAT GREEN PAINT SHOULD NOT BE PLACED IN GUTTER PANS WHERE PRESENT.
- INSTALL PAVEMENT ARROW TYPE IV (R) PER CALTRANS STANDARD PLAN A24A 7
- INSTALL PAVEMENT MARKING WORD 'STOP' PER CALTANS STANDARD PLAN A24D, AS SHOWN PER PLAN. 8
- INSTALL TYPE Q BICYCLE DETECTOR LOOP, AND DETECTOR LEAD-IN CABLE (DLC) FOR EVERY NEW BICYCLE LOOP DETECTOR TO THE CONTROLLER 9 CABINET, PER CALTRANS STANDARD PLAN ES-5B. AT 44' IN ADVANCE OF LIMIT LINE OR AS INDICATED IN PLAN. CONTRACTOR TO ENSURE ALL NECESSARY WORK IS COMPLETED TO MAKE NEW LOOP(S) OPERATIONAL.
- 10 INSTALL PAVEMENT ARROW TYPE IV (L) PER CALTRANS STANDARD PLAN A24A

	\U						
	STRIPING AND SIGNAGE PLAN FOR:						
		VIA DEL CAMPO BETWEEN WEST BERNARDO DR AND VIA ESPRILLO					
		CITY OF SAN DIEGO, CALIFORNIA TRANSPORTATION AND STORM WATER DEPT. SHEET 1 OF 2 SHEETS WINDOWS AND A SHEETS			WATER WBS SEWER WBS SUMMITTED TO: DONALD PORNAN PROJECT MANAGER		
	ини ини ини ини ини ини ини ини ини ини	DESCRIPTION	BY	APPROVED	DATE	FILMED	CHECKED BY: ALLIJASIM
		ORIGINAL	AJ		4/26/2019		PROJECT ENGINEER
		REVISION 🕂	AJ		7/11/2019		N/A
							CCS27 COORDINATE
							N/A
C C LL C LL C							CCS83 COORDINATE
~		CONTRACTOR DATE STARTED					
		INSPECTOR DATE COMPLETED					

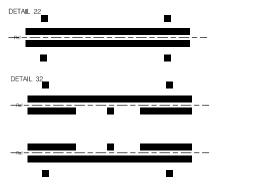
 G_{-1}



STRIPING DETAILS



LANE WIDTH DIMENSIONS ARE DEFINED AS CENTER OF STRIPE TO FACE OF CURBMEDIAN (WHERE PRESENT) OR CENTER OF STRIPE TO CENTER OF STRIPE UNLESS OTHERWISE NOTED. THE REFERENCE LINE OF THE SPECIFIC STRIPING DETAILS ARE SHOWN BELOW (NOT TO SCALE):





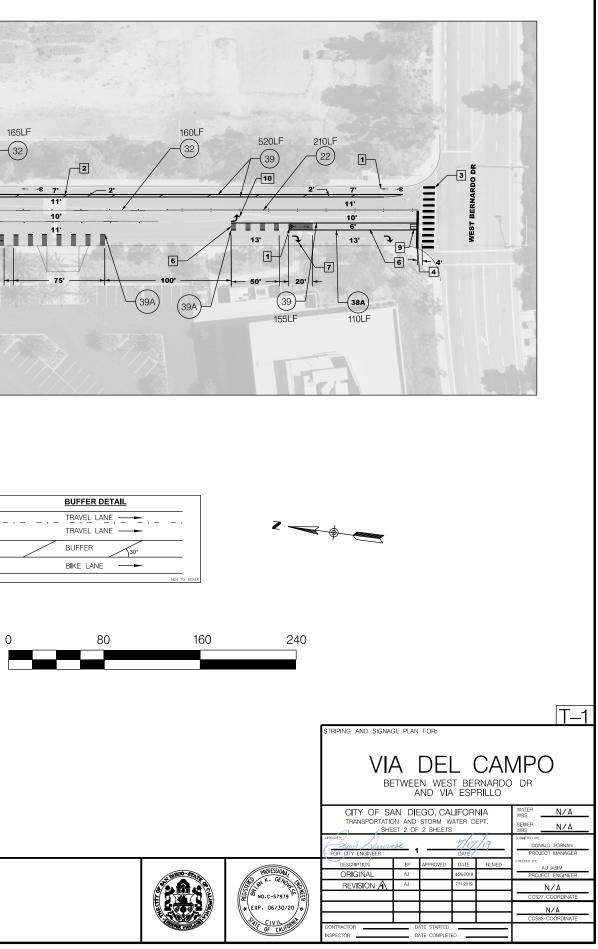




CONSTRUCTION NOTES (THIS SHEET)

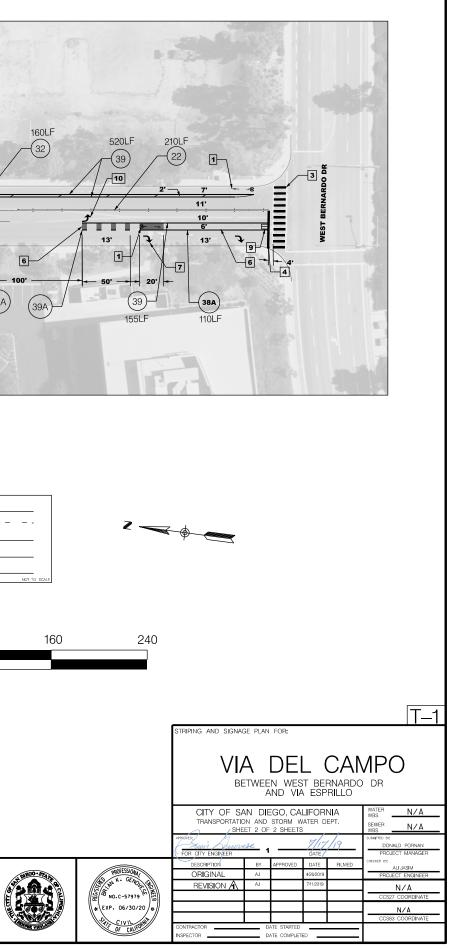
- INSTALL BIKE LANE SYMBOL WITH HELMETED PERSON AND ARROW PER CALTRANS STANDARD PLAN A24A, AND A24C, AT 300' INTERVALS TYPICAL OR AS INDICATED IN PLAN.
- INSTALL 6" WHITE DIAGONAL CROSS HATCHING THERMOPLASITC 125 MIL. STRIPE, ANGLED AT 30 DEGREES AND AT 40' INTERVALS. SEE BUFFER DETAIL. 2
- INSTALL CONTINENTAL CROSSWALK PER CITY 3 OF SAN DIEGO STANDARD PLAN SDM-116. ALL OF THE STRIPING AND MARKINGS SHOULD BE A MINIMUM OF 4' FROM CONTINENTAL CROSSWALK. ONLY STRIPE CONTINENTAL CROSSWALKS WITHIN RESURFACING LIMITS. RESIDENT ENGINEER TO APPROVE CROSSWALK STRIPING PATTERN IN FIELD PRIOR TO INSTALLATION.
- INSTALL 12" SOLID WHITE THERMOPLASTIC LINE. 4
- INSTALL SHARED LANE MARKINGS PER CALTRANS 5 STANDARD PLAN A24C, CENTERED IN TRAVEL LANE, AS SHOWN ON THE PLAN.
- INSTALL GREEN PAINT (ENNIS FLINT PRODUCT CODE 183, PRODUCT COLOR 34108 OR APPROVED EQUAL), 2 COATS, AND RETROREFLECTIVE BEADS FOR EACH COAT. 6 GREEN PAINT SHOULD NOT BE PLACED IN GUTTER PANS WHERE PRESENT.
- INSTALL PAVEMENT ARROW TYPE IV (R) PER CALTRANS STANDARD PLAN A24A 7
- INSTALL PAVEMENT MARKING WORD 'STOP' PER CALTANS STANDARD PLAN A24D, AS 8 SHOWN PER PLAN.
- INSTALL TYPE Q BICYCLE DETECTOR LOOP AND DETECTOR LEAD-IN CABLE (DLC) FOR EVERY NEW BICYCLE LOOP DETECTOR TO THE CONTROLLER CABINET, PER CALTRANS STANDARD PLAN ES-5B. AT 44' IN ADVANCE OF LIMIT LINE OR AS INDICATED IN PLAN CONTRACTOR TO ENSURE ALL NECESSARY WORK IS COMPLETED TO MAKE NEW LOOP(S) OPERATIONAL.
- 10 INSTALL PAVEMENT ARROW TYPE IV (L) PER CALTRANS STANDARD PLAN A24A

TRAVEL LANE -----TRAVEL LANE -----BUFFER BIKE LANE -----





Transportation & Storm Water



pw:\/CSDSDCTPWISE01.AD.SANNET.GOV:ProjectWise\Documents\TSW\TEO\Multi-Modal\Via Del Campo\Via Del Campo from W Bernardo Dr to Via Esprillo Untitled Sheet 7/17/2019 11:26:56 AM Asphalt Resurfacing Group 1702

Appendix N - Stripping Modification

141 | Page

W. BERNARDO DRIVE STRIPING IMPROVEMENT

SHEET INDEX

SHEET NO.	DISCIPLINE CODE	TITLE	LMATS
1	G-I	COVER SHEET	
2	T-1	TRAFFIC PLANS	BERNARDO CENTER DRIVE TO TECHNOLOGY DRIVE
3	T-2	TRAFFIC PLANS	TECHNOLOGY DRIVE TO VIA DEL CAMPO
4	T-3	TRAFFIC PLANS	VIA DEL CAMPO TO GEORGE COOKE EXPRESS DRIVE
5	T-4	TRAFFIC PLANS	GEORGE COOKE EXPRESS DRIVE TO W BERMARDO CENTE
6	T-5	TRAFFIC PLANS	W BERNARDO CENTER TO RANCHO BERNARDO ROAD

WORK TO BE DONE THE APPROVEMENTS CONSIST OF THE FOLLOWING WORK TO BE DONE ACCORDING TO THESE PLANS AND THE STANDARD SPECIFICATIONS AND THE STANDARD DRAWINGS OF THE CITY OF SAN DECO.

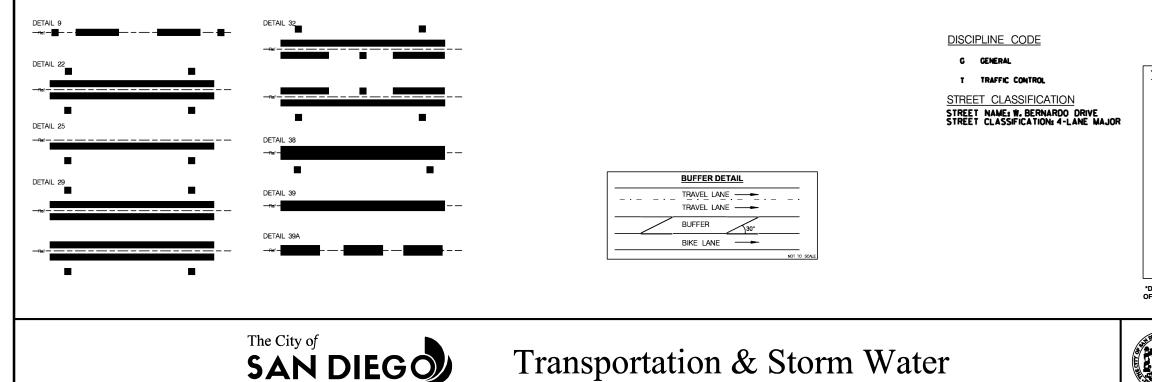
6

STRIPING AND SIGNING GENERAL NOTES

- 1. IT SHALL BE THE RESPONSBILTIY OF THE CONTRACTOR TO VERIFY ALL EXISTING CONDITIONS AND RIGHT OF WAY PRIOR TO CONSTRUCTION.
- 2. ALL WORK SHALL CONFORM TO THE MOST RECENT ADOPTED EDITION OF THE FOLLOWING MANUALS:

DOCUMENT NO.	EDITION	DESCRIPTION
PWPI070116-01	2018	STANDARD SPECIFICATIONS FOR PUBLIC WORKS CONSTRUCTION (THE "GREENBOOK")
PWPI070116-02	2018	CITY OF SAN DIEGO STANDARD SPECIFICATIONS FOR PUBLIC WORKS CONSTRUCTION (THE "WHITEBOOK")
PWPI092816-05	2018	CALIFORNIA DEPARTMENT OF TRANSPORTATION (CALTRANS) STANDARD SPECIFICATIONS
PWPI092816-06	2018	CALTRANS STANDARDS PLANS
PWPI092816-07	2014 REV. 3	CALIFORNIA MANUAL ON UNIFORM TRAFFIC CONTROL DEVICES (CA MUTCD)

- 3. ALL SIGNING AND STRIPING IS SUBJECT TO THE APPROVAL OF THE CITY ENGINEER PRIOR TO INSTALLATION AND/OR REMOVAL.
- THE CONTRACTOR SHALL REMOVE ALL CONFLICTING STRIPING, PAVEMENT MARKINGS AND LEGENDS. ANY DEBRIS SHALL BE PROMPLTY REMOVED BY THE CONTRACTOR.
- 5. SIGN POSTS SHALL BE INSTALLED WITH SQUARE PERFORATED STEEL TUBING WITH A BREAKAWAY BASE PER CITY OF SAN DIEGO STANDARD DRAWING M-45.
- ALL RAISED MEDIAN NOSES SHALL BE PAINTED AS DIRECTED.
- 7. ALL SIGNS SHOWN ON THE STRIPING AND SIGNING PLANS SHALL BE NEW SIGNS PROVIDED AND INSTALLED BY THE CONTRACTOR OR CITY OF SAN DIEGO STREET DIVISION AS INDICATED ON PLANS, EXCEPT FOR THE EXISTING SIGNS, SPECIFICALLY INDICATED TO BE RELOCATED OR TO REMAIN. ALL SIGNS NOT INDICATED ON PLANS SHALL REMAIN IN PLACE.
- 8. STRIPED CROSSWALKS SHALL HAVE INSIDE DIMENSIONS OF 10 FEET UNLESS INDICATED OTHERWISE.
- 9. ALL LIMIT LINES, CROSSWALK LINES, PAVEMENT LEGENDS AND ARROWS SHALL BE THEROMOPLASTIC.
- 10. THE CONTRACTOR SHALL NOTIFY THE CITY TRAFFIC ENGINEER AT (858) 495-4741 A MINIMUM OF FIVE (5) WORKING DAYS PRIOR TO AND UPON COMPLETION OF STRIPING AND SIGNING.



END CALTRANS STANDARD PLAN A20A - A20D DETAIL NUMBER PAVEMENT ARROW TYPE IV (L) PER CALTRANS STANDARD PLAN A24A PAVEMENT ARROW TYPE IV (R) PER CALTRANS STANDARD PLAN A24A BIKE LANE SYMBOL WITH

BIKE LANE SYMBOL WITH HELMETED PERSON AND ARROW PER CALTRANS STANDARD PLAN A24A AND A24C. PROPOSED STRIPING/ PAVEMENT MARKINGS




LEGEND

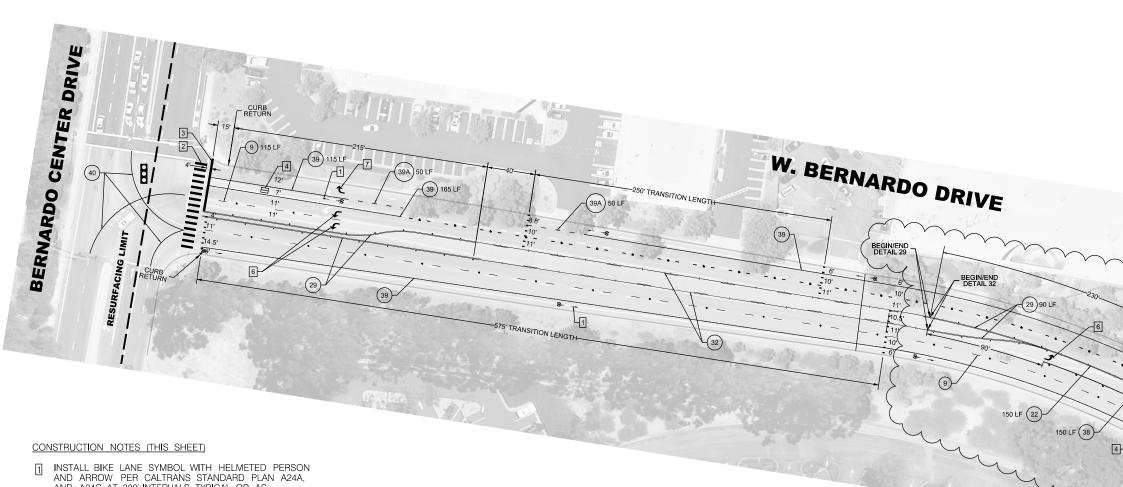
 \otimes

LANE WIDTH DIMENSIONS ARE DEFINED AS CENTER OF STRIPE TO FACE OF CURBMEDIAN (WHERE PRESENT) OR CENTER OF STRIPE TO CENTER OF STRIPE UNLESS OTHERWISE NOTED. THE REFERENCE LINE OF THE SPECIFIC STRIPING DETAILS ARE SHOWN BELOW (NOT TO SCALE):

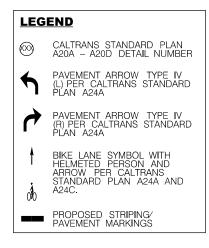
CONSTRUCTION NOTES (THIS SHEET)

- INSTALL BIKE LANE SYMBOL WITH HELMETED PERSON AND ARROW PER CALTRANS STANDARD PLAN A24A, AND A24C, AT 300' INTERVALS TYPICAL OR AS INDICATED IN PLAN.
- 2 INSTALL 6" WHITE DIAGONAL CROSS HATCHING THERMOPLASITC 125 MIL. STRIPE, ANGLED AT 30 DEGREES AND AT 40' INTERVALS. SEE BUFFER DETAIL.
- INSTALL CONTINENTAL CROSSWALK PER CITY OF SAN DIEGO STANDARD PLAN SDM-116. ALL OF THE STRIPING AND MARKINGS SHOULD BE A MINIMUM OF 4' FROM CONTINENTAL CROSSWALK. ONLY STRIPE CONTINENTAL CROSSWALKS WITHIN RESURFACING LIMITS. RESIDENT ENGINEER TO APPROVE CROSSWALK STRIPING PATTERN IN FIELD PRIOR TO INSTALLATION.
- [4] INSTALL 12" SOLID WHITE THERMOPLASTIC LINE.
- INSTALL TYPE Q BICYCLE DETECTOR LOOP, AND DETECTOR LEAD-IN CABLE (DLC) FOR EVERY NEW BICYCLE LOOP DETECTOR TO THE CONTROLLER CABINET, PER CALTRANS STANDARD PLAN ES-5B. AT 44' IN ADVANCE OF LIMIT LINE. CONTRACTOR TO ENSURE ALL NECESSARY WORK IS COMPLETED TO MAKE NEW LOOP(S) OPERATIONAL.
- 6 INSTALL 2 COATS OF ENNIS FLINT #985206 GREEN PAINT AND RETROREFLECTIVE BEADS FOR EACH COAT, GREEN PAINT SHOULD NOT BE PLACED IN GUTTER PANS WHERE PRESENT.
- Install pavement arrow type iv (L) per caltrans
standard plan A24A, centered in travel lane.
- 8 INSTALL PAVEMENT ARROW TYPE IV (R) PER CALTRANS STANDARD PLAN A24A, CENTERED IN TRAVEL LANE.





- AND ARROW PER CALTRANS STANDARD PLAN A24. AND A24C, AT 300' INTERVALS TYPICAL OR AS INDICATED IN PLAN.
- INSTALL CONTINENTAL CROSSWALK PER CITY OF SAN DIEGO STANDARD PLAN SDM-116. ALL OF THE STRIPING AND MARKINGS SHOULD BE A MINIMUM OF 4' FROM CONTINENTAL CROSSWALK. ONLY STRIPE CONTINENTAL CROSSWALKS WITHIN RESURFACING LIMITS. RESIDENT ENGINEER TO APPROVE CROSSWALK STRIPING PATTERN IN FIELD PRIOR TO INSTALLATION.
- 3 INSTALL 12" SOLID WHITE THERMOPLASTIC LINE.
- INSTALL TYPE Q BICYCLE DETECTOR LOOP, AND DETECTOR LEAD-IN CABLE (DLC) FOR EVERY NEW BICYCLE LOOP DETECTOR TO THE CONTROLLER CABINET, PER CALTRANS STANDARD PLAN ES-5B. AT 44' IN ADVANCE OF LIMIT LINE. CONTRACTOR TO ENSURE ALL NECESSARY WORK IS COMPLETED TO MAKE NEW LOOP(S) OPERATIONAL.
- 6 INSTALL PAVEMENT ARROW TYPE IV (L) PER CALTRANS STANDARD PLAN A24A, CENTERED IN TRAVEL LANE.
- INSTALL PAVEMENT ARROW TYPE IV (R) PER CALTRANS
STANDARD PLAN A24A, CENTERED IN TRAVEL LANE.



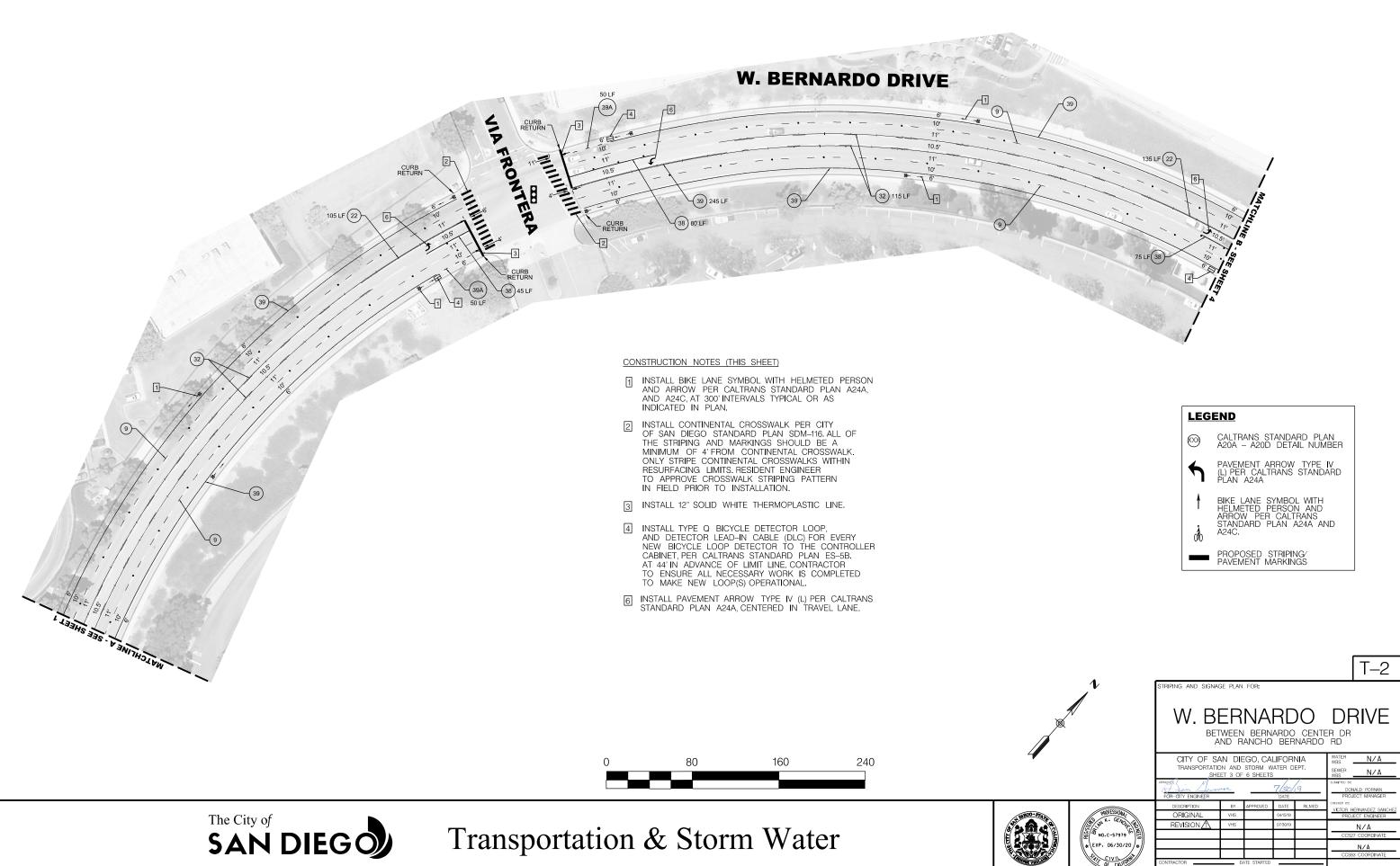




The City of **SAN DIEG**

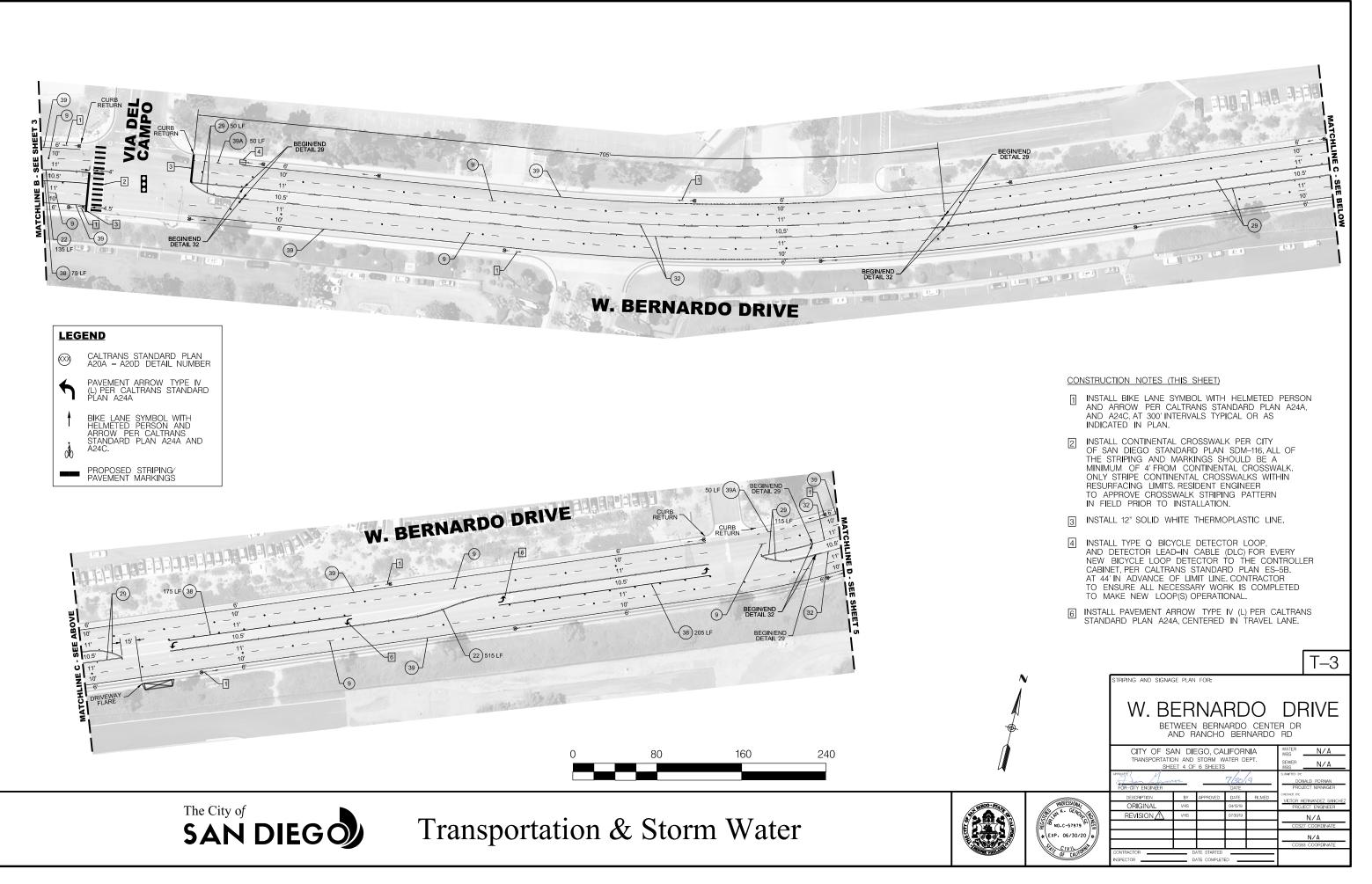
Transportation & Storm Water

	CURB (STB) (1) (1) (1) (1) (1) (1) (1) (1) (1) (1	A B B B B B B B B B B B B B B B B B B B
Ń		STRIPING AND SIGNAGE PLAN FOR:
Street Stre	(1) (1) (1) (1) (1) (1) (1) (1) (1) (1)	W. BERNARDO DRIVE BETWEEN BERNARDO CENTER DR AND RANCHO BERNARDO RD CITY OF SAN DIEGO, CALIFORNIA TRANSPORTATION AND STORM WATER DEPT. SHEET 2 OF 6 SHEETS WATER TOR-CITY ENGINER DESCRIPTION DESCRIPTION BY APPRIVED DATE DORIGINAL VHS ORIGINAL VHS DATE PROJECT ENGINEER DATE DORIGINAL VHS ORIGINAL VHS ORIGINAL VHS ORIGINAL VHS DISTOR N/A
-	OF CAUTOM	ONTRACTOR DATE STARTED INSPECTOR DATE COMPLETED



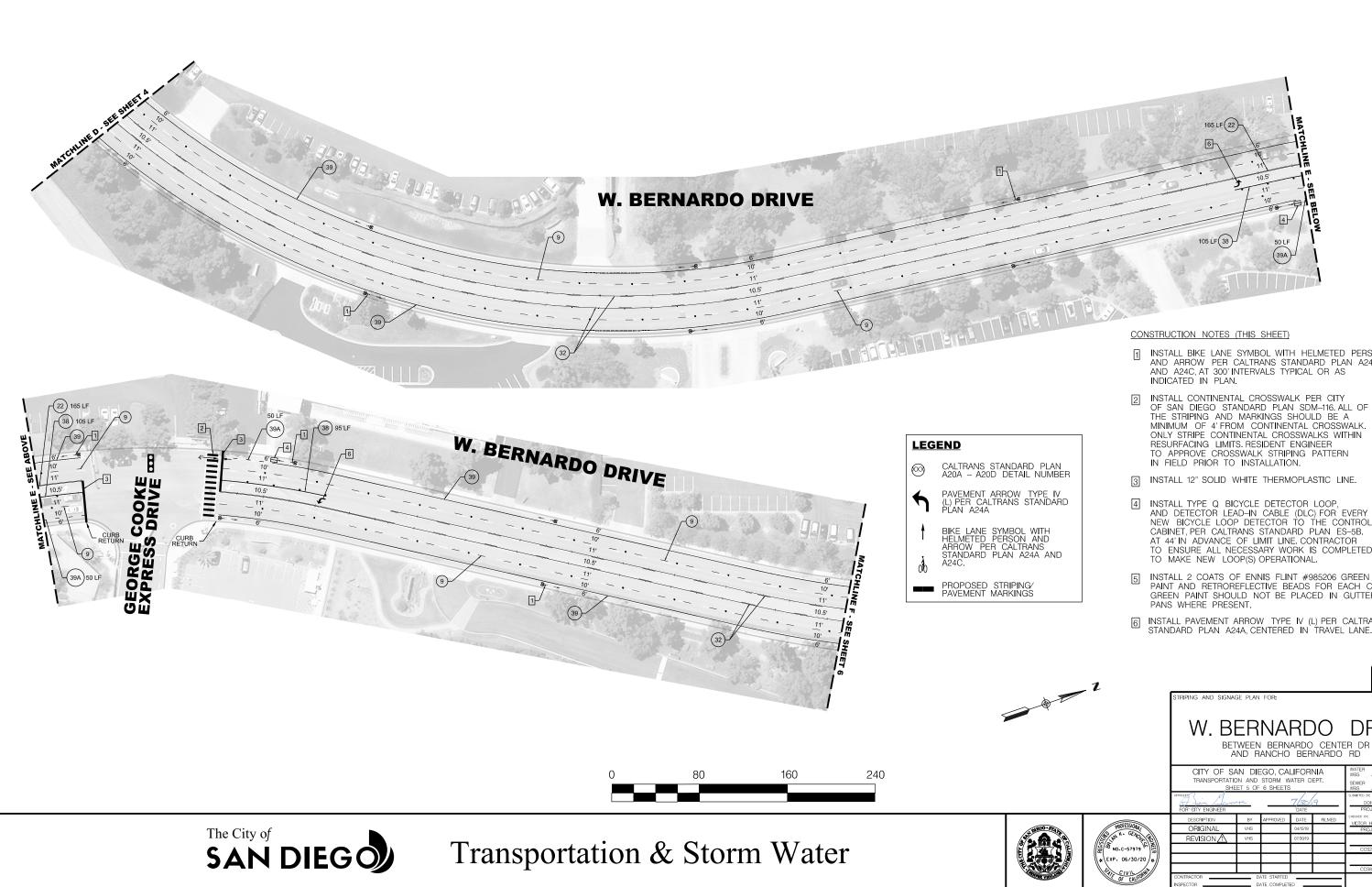
Appendix N - Stripping Modification

	•							1-2
Ø				NA 1 BERN	ARDO) O CENTE NARDO	ER DR	RIVE
			ON AND ET 3 OF		ATER D			N/A N/A
845)	PROFESSIONAL Status K. GENOLOUK	ORIGINAL REVISION	BY VHS VHS	APPROVED	DATE 04/15/19 07/30/19	FILMED		ERNANDEZ SANCHEZ ECT ENGINEER
	x EXP. 06/30/20							N/A 7 COORDINATE N/A 3 COORDINATE
	CIVIL OF CAUTOMIN	CONTRACTOR		ATE STARTED	ED		0000	COONDINATE



Appendix N - Stripping Modification

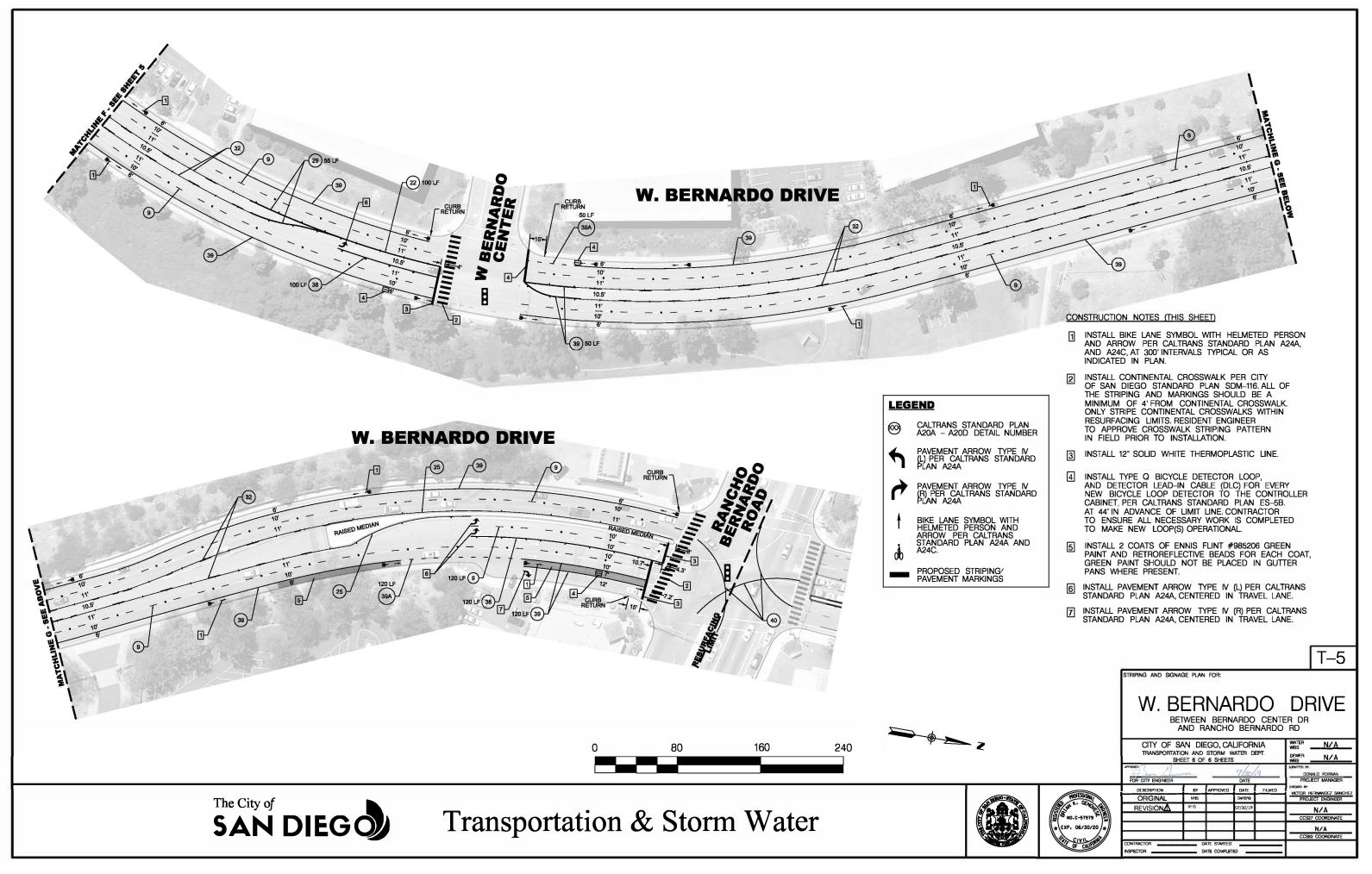
145 | Page



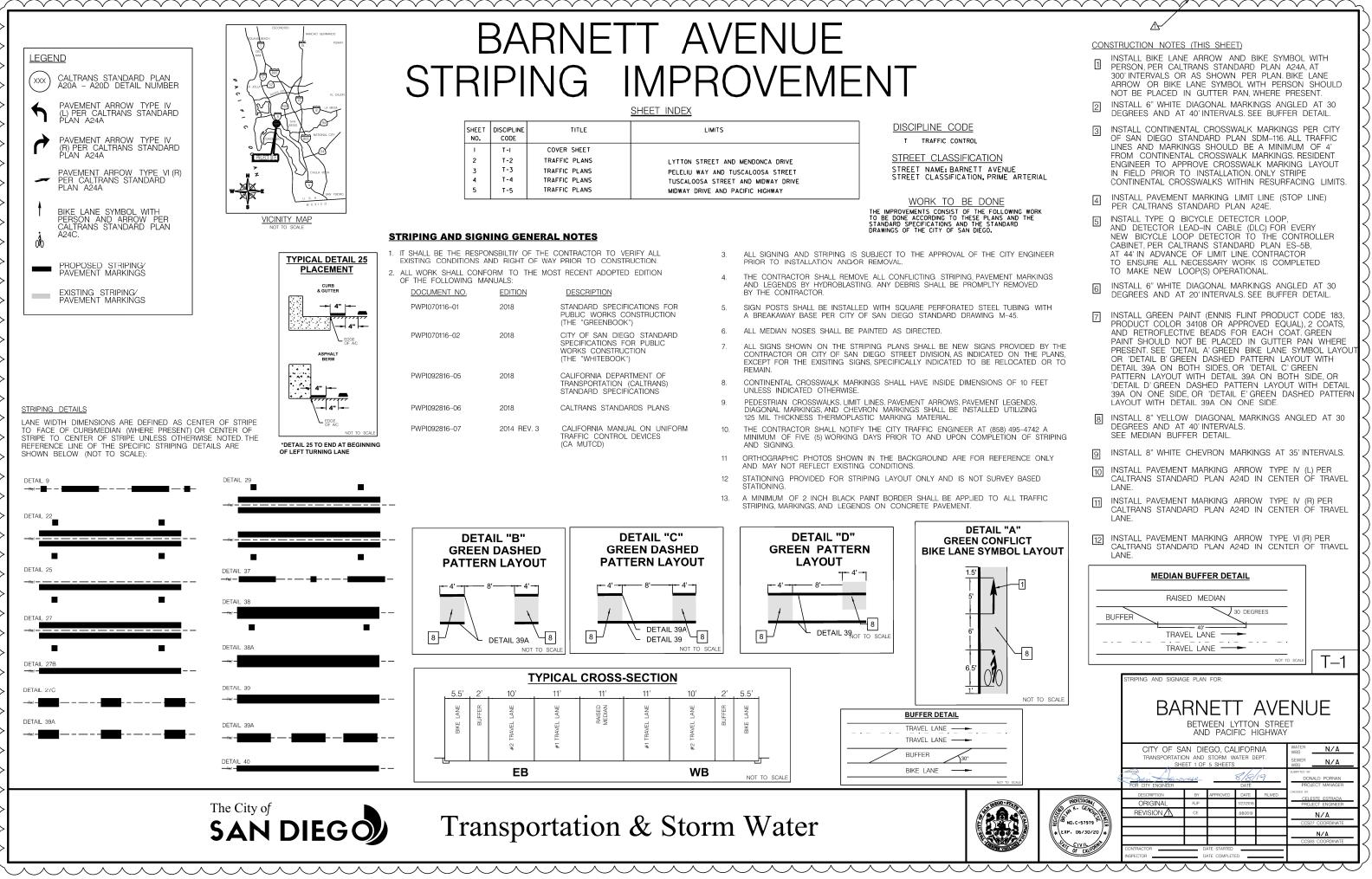
- INSTALL BIKE LANE SYMBOL WITH HELMETED PERSON AND ARROW PER CALTRANS STANDARD PLAN A24A, AND A24C, AT 300' INTERVALS TYPICAL OR AS INDICATED IN PLAN.
- ONLY STRIPE CONTINENTAL CROSSWALKS WITHIN TO APPROVE CROSSWALK STRIPING PATTERN
- INSTALL TYPE Q BICYCLE DETECTOR LOOP, AND DETECTOR LEAD-IN CABLE (DLC) FOR EVERY NEW BICYCLE LOOP DETECTOR TO THE CONTROLLER CABINET, PER CALTRANS STANDARD PLAN ES-5B. AT 44' IN ADVANCE OF LIMIT LINE. CONTRACTOR TO ENSURE ALL NECESSARY WORK IS COMPLETED TO MAKE NEW LOOP(S) OPERATIONAL.
- INSTALL 2 COATS OF ENNIS FLINT #985206 GREEN

 PAINT AND RETROREFLECTIVE BEADS FOR EACH COAT,
 GREEN PAINT SHOULD NOT BE PLACED IN GUTTER
- 6 INSTALL PAVEMENT ARROW TYPE IV (L) PER CALTRANS STANDARD PLAN A24A, CENTERED IN TRAVEL LANE.

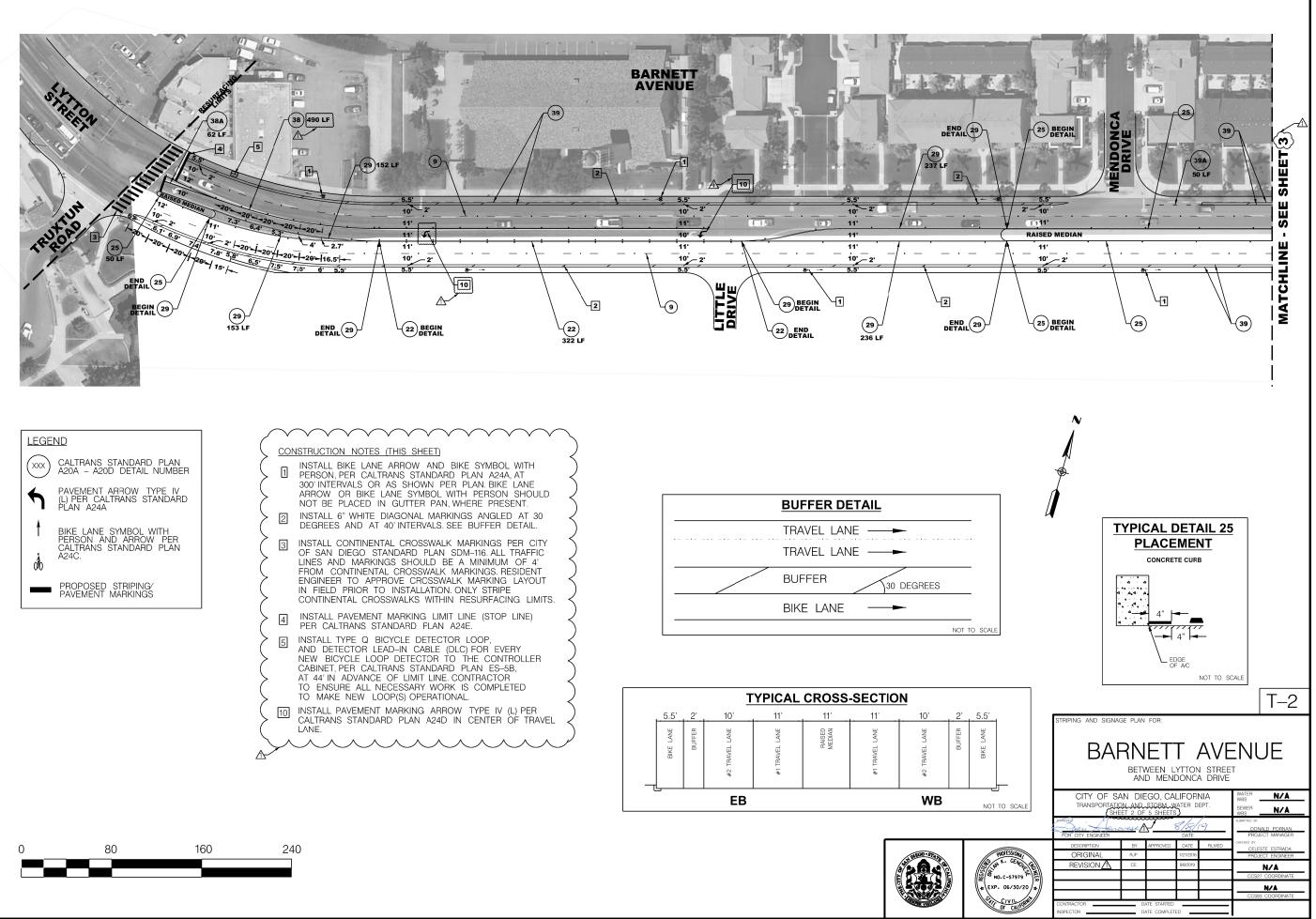
	.1							T–4
				NA 1 BERN	ARDO) () CENTE NARDO	ER DR	RIVE
		CITY OF SA TRANSPORTATIC SHE Anno Anno FOR CITY ENGINEER	ON AND ET 5 OF		ATER D			N/A N/A
	PROFESSIONAL	DESCRIPTION ORIGINAL	BY VHS	APPROVED	DATE 04/15/19	FILMED		ERNANDEZ SANCHEZ ECT ENGINEER
C CALLER AND	40 PM K. CEADA CHI	REVISION A	VHS		07/30/19		CCS2	N/A 7 COORDINATE
	* EXP. 06/30/20 *						CCSE	N/A 3 COORDINATE
~	CIVIL OF CAUTOMIN	CONTRACTOR		ATE STARTED ATE COMPLET	ED			

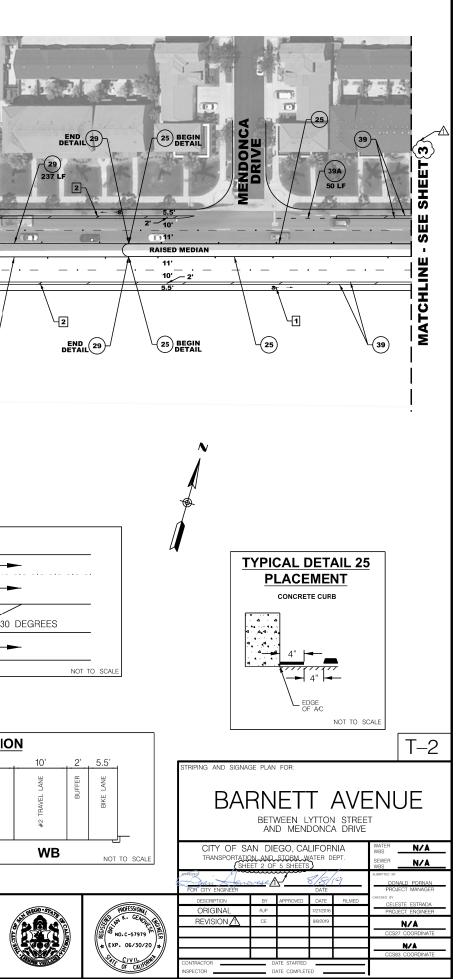


147 | Page



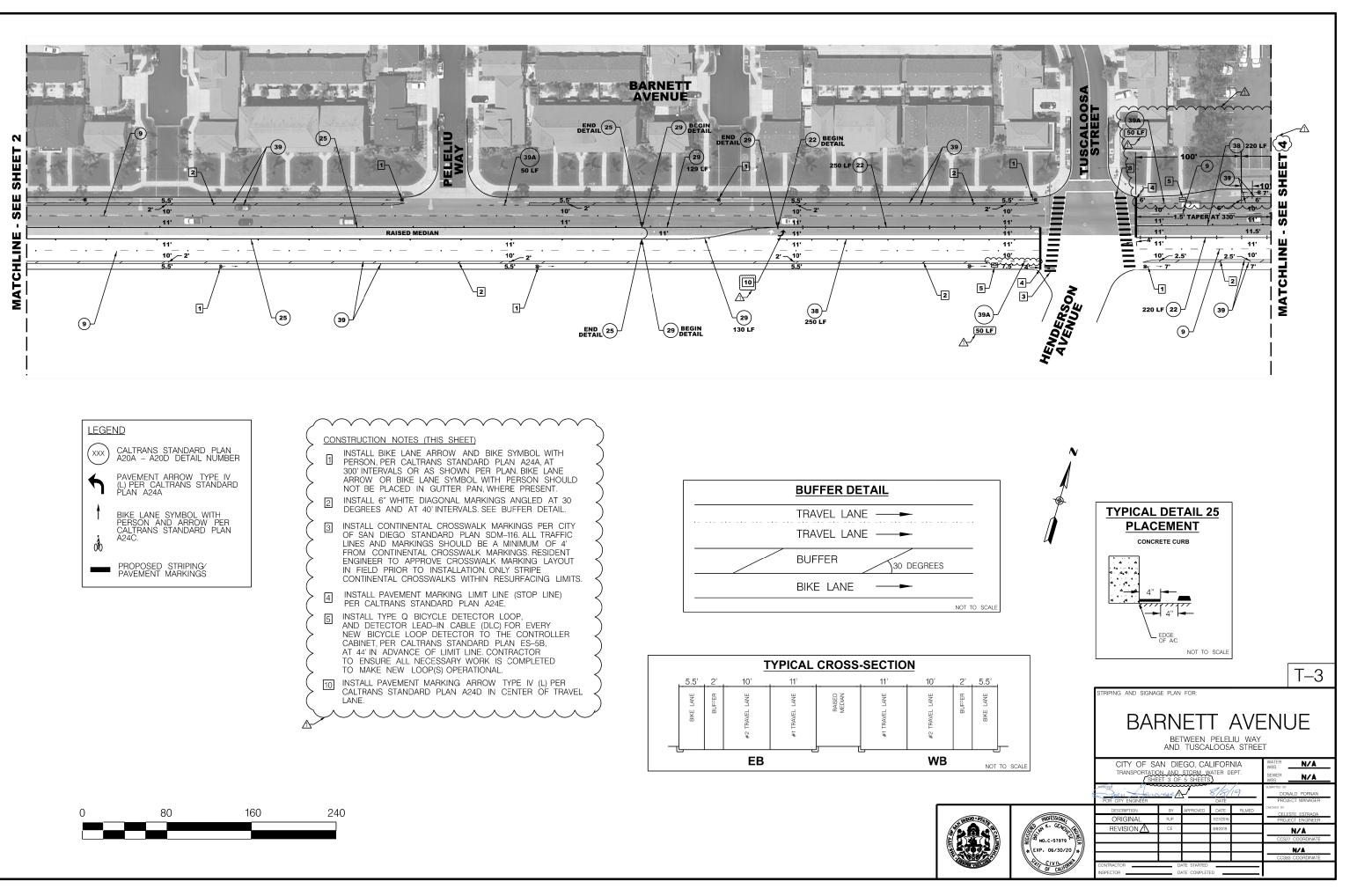
Appendix N - Stripping Modification

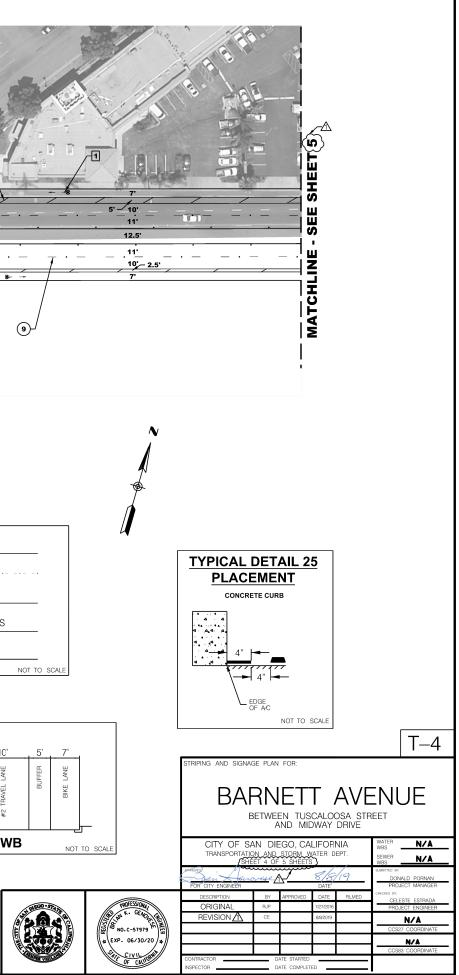


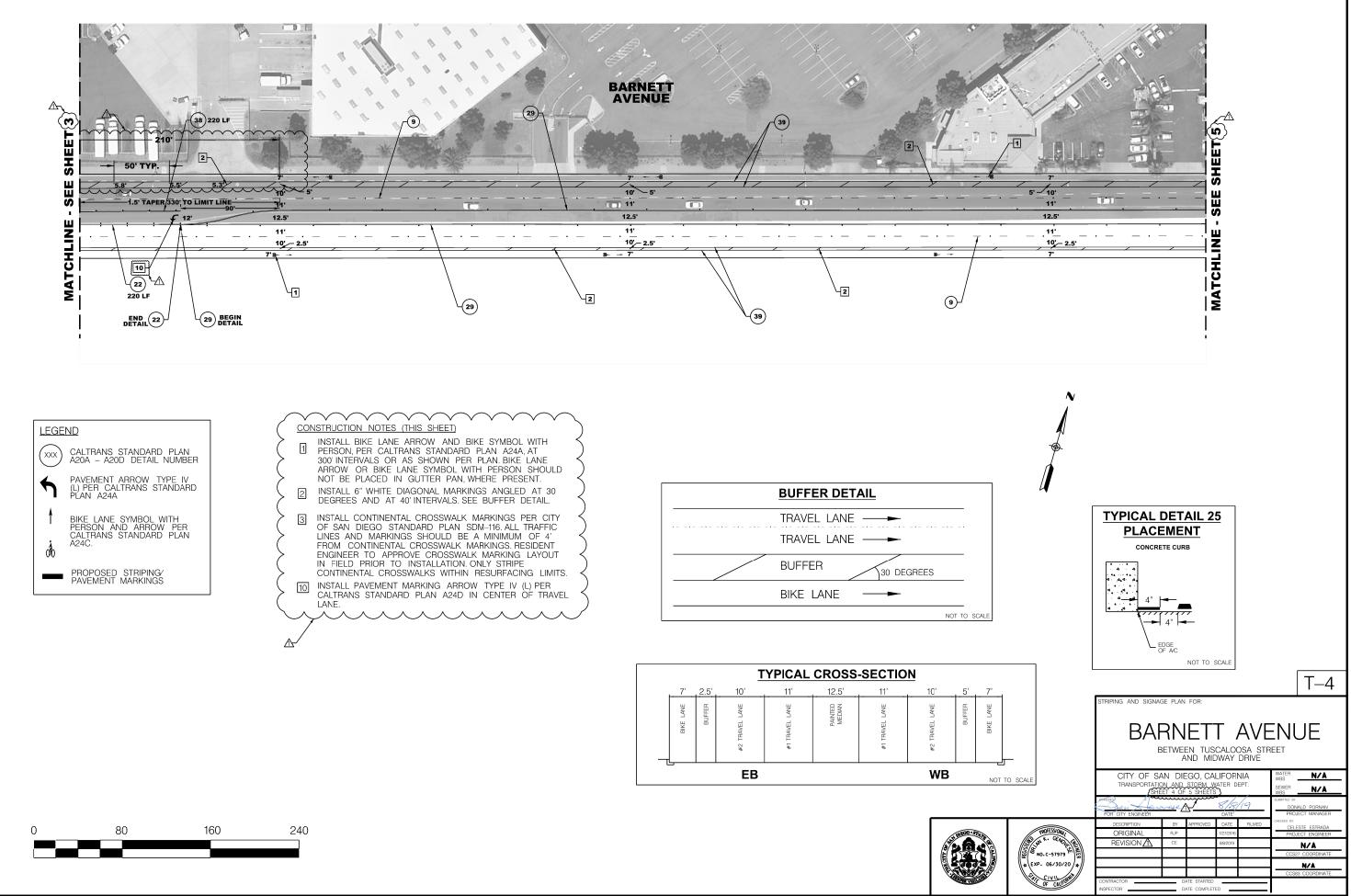


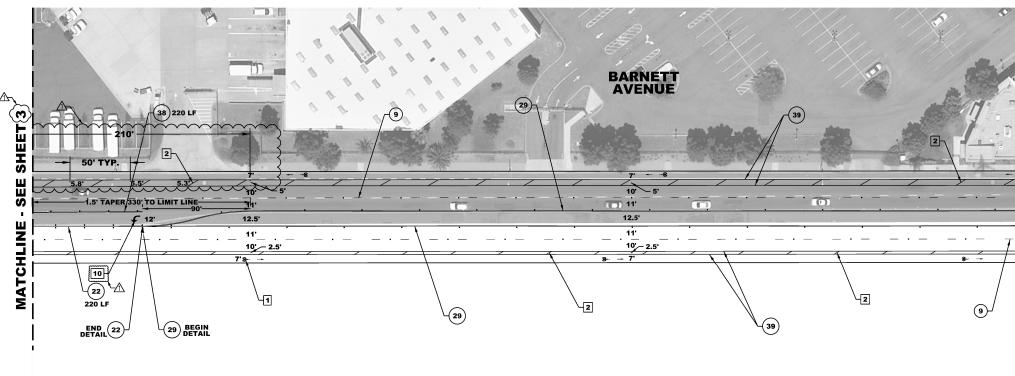
Appendix N - Stripping Modification

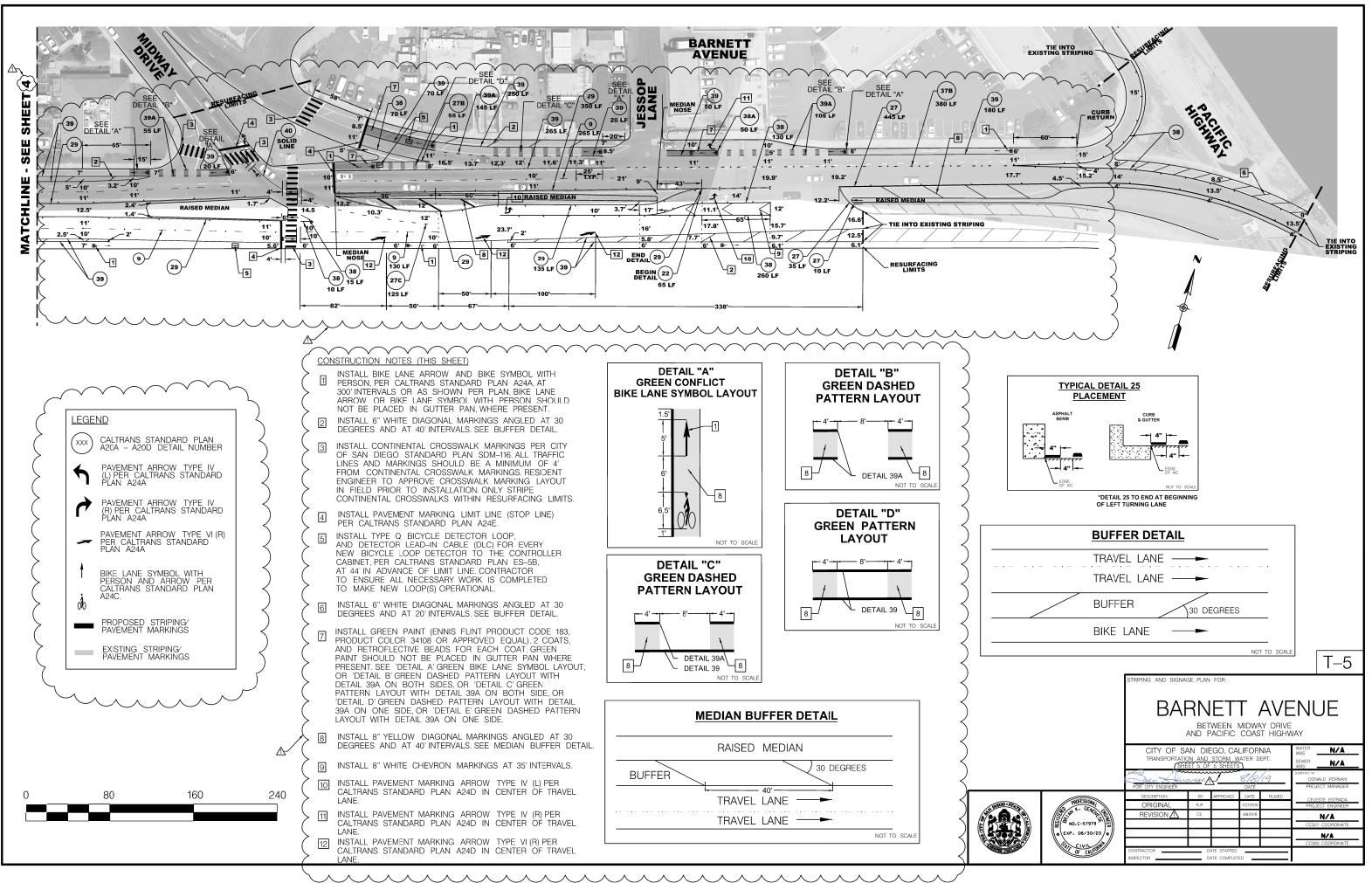
149 | Page











Appendix N - Stripping Modification

APPENDIX O

STREET MAINTENANCE SWEEP SCHEDULE

ASPHALT ITEM	AREA	Segment ID	Street Name	Cross Street 1	Cross Street 2	Council District	Thomas Bros Map Page	Sweep Schedule
A1	1	SS-027743	VIA ESPRILLO	VIA FRONTERA	VIA DEL CAMPO	5	1169-H3	Not Posted. Both Sides Mon
A2	1	SS-027697	VIA DEL CAMPO	WEST BERNARDO DR	VIA ESPRILLO	5	1169-H3	Not Posted. Both Sides Mon
A3	1	SS-027756	VIA FRONTERA	BEGIN	VIA ESPRILLO	5	1169-H4	Not Posted. Both Sides Mon
A4	1	SS-027757	VIA FRONTERA	VIA ESPRILLO	WEST BERNARDO DR	5	1169-H4	Not Posted. Both Sides Mon
A5	2	SS-028450	WEST BERNARDO DR	BERNARDO CENTER DR	TECHNOLOGY DR	5	1169-H4	Not Posted. Both Sides Mon
A6	2	SS-028443	WEST BERNARDO DR	VIA FRONTERA	VIA DEL CAMPO	5	1169-H4	Not Posted. Both Sides Mon
A7	2	SS-028444	WEST BERNARDO DR	TECHNOLOGY DR	VIA FRONTERA	5	1169-H4	Not Posted. Both Sides Mon
A8	2	SS-028442	WEST BERNARDO DR	WEST BERNARDO CT	RANCHO BERNARDO RD	5	1169-J2	Not Posted. Both Sides Mon
A9	2	SS-028449	WEST BERNARDO DR	VIA DEL CAMPO	WEST BERNARDO CT	5	1169-J3	Not Posted. Both Sides Mon
A10	3	SS-004214	BIG SPRINGS WY	TURTLEBACK RD	END	5	1169-J4	Not Posted. Both Sides Even Month 3rd Fri
A11	3	SS-004215	BIG SPRINGS WY	LOFTY TL DR	MEADOW FLOWER PL	5	1169-J5	Not Posted. Both Sides Even Month 3rd Fri
A12	3	SS-017928	MEADOW FLOWER PL	BIG SPRINGS WY	END	5	1169-J5	Not Posted. Both Sides Even Month 3rd Fri
A13	3	SS-004216	BIG SPRINGS WY	MEADOW FLOWER PL	TURTLEBACK RD	5	1169-J5	Not Posted. Both Sides Even Month 3rd Fri
A14	4	SS-013745	HORADO RD	BERNARDO OAKS DR	FELICE DR	5	1170-B4	Not Posted. Both Sides Odd Month 1st Fri
A15	4	SS-013746	HORADO RD	RAMADA DR	BERNARDO OAKS DR	5	1170-B4	Not Posted. Both Sides Odd Month 1st Fri
A16	4	SS-013742	HORADO RD	HISPANO DR	RAMADA DR	5	1170-B4	Not Posted. Both Sides Odd Month 1st Fri
A17	4	SS-013739	HORADO RD	ROCA DR	SAMBROSA PL	5	1170-C3	Not Posted. Both Sides Odd Month 1st Fri
A18	4	SS-013738	HORADO RD	SAMBROSA PL	GABARDA RD	5	1170-C3	Not Posted. Both Sides Odd Month 1st Fri
A19	4	SS-023957	SAMBROSA PL	HORADO RD	END	5	1170-C3	Not Posted. Both Sides Odd Month 1st Fri
A20	4	SS-013740	HORADO RD	SARAPE DR	ROCA DR	5	1170-C3	Not Posted. Both Sides Odd Month 1st Fri
A21	4	SS-024354	SARAPE DR	SENDA RD	PIPO RD	5	1170-C4	Not Posted. Both Sides Odd Month 1st Fri
A22	4	SS-024353	SARAPE DR	PIPO RD	HORADO RD	5	1170-C4	Not Posted. Both Sides Odd Month 1st Fri
A23	4	SS-013741	HORADO RD	HORADO CT	SARAPE DR	5	1170-C4	Not Posted. Both Sides Odd Month 1st Fri
A24	4	SS-013743	HORADO RD	SENDA PL	HORADO CT	5	1170-C4	Not Posted. Both Sides Odd Month 1st Fri
A25	4	SS-021865	PIPO RD	SARAPE DR	ROCA DR	5	1170-C4	Not Posted. Both Sides Odd Month 1st Fri
A26	4	SS-024771	SENDA PL	HORADO RD	END	5	1170-C4	Not Posted. Both Sides Odd Month 1st Fri
A27	4	SS-013737	HORADO CT	HORADO RD	END	5	1170-C4	Not Posted. Both Sides Odd Month 1st Fri
A28	4	SS-013744	HORADO RD	FELICE DR	SENDA PL	5	1170-C4	Not Posted. Both Sides Odd Month 1st Fri
A29	4	SS-024355	SARAPE DR	MANTILLA RD	SENDA RD	5	1170-C4	Not Posted. Both Sides Odd Month 1st Fri
A30	6	SS-023956	SAMANTHA CT	BEGIN	SAMANTHA AV	5	1189-D4	Not Posted. Both Sides Even Month 4th Fri
A32	7	SS-004337	BLACK MTN RD	FALL RIVER WY	CARMEL MTN RD	5	1189-D4	Not Posted. Both Sides Tue
A31	6	SS-023955	SAMANTHA CT	SAMANTHA AV	END	5	1189-D4	Not Posted. Both Sides Even Month 4th Fri
A33	8	SS-025962	SURCO DR	SANTA ARMINTA AV	TORRELL WY	6	1209-B1	Not Posted. Both Sides Even Month 1st Fri
A37	9	SS-005519	CALLE DEL HUMO	DEDO PL	SANTA ARMINTA AV	6	1209-B1	Not Posted. Both Sides Even Month 1st Fri
A34	8	SS-025961	SURCO DR	ZAPATA AV	CALLE PINO	6	1209-B1	Not Posted. Both Sides Even Month 1st Fri
A38	9	SS-005518	CALLE DEL HUMO	AVNDA DEL GATO	DEDO PL	6	1209-B1	Not Posted. Both Sides Even Month 1st Fri
A39	9	SS-008867	DEDO PL	BEGIN	CALLE DEL HUMO	6	1209-B1	Not Posted. Both Sides Even Month 1st Fri
A35	8	SS-025960	SURCO DR	CALLE PINO	SANTA ARMINTA AV	6	1209-B1	Not Posted. Both Sides Even Month 1st Fri
A38	9	SS-005518	CALLE DEL HUMO	AVNDA DEL GATO	DEDO PL	6	1209-B1	Not Posted. Both Sides Even Month 1st Fri
A36	8	SS-026787	TREBOL ST	ZAPATA AV	CALLE PINO	6	1209-B2	Not Posted. Both Sides Even Month 1st Fri
A40	10	SS-011540	FROBISHER ST	REAGAN RD	FROBISHER CR	6	1209-C4	Not Posted. Both Sides Even Month 4th Fri
A41	10	SS-011541	FROBISHER ST	FROBISHER CR	WESTONHILL DR	6	1209-C4	Not Posted. Both Sides Even Month 4th Fri
A42	10	SS-011539	FROBISHER CR	FROBISHER ST	END	6	1209-C4	Not Posted. Both Sides Even Month 4th Fri
A43	11	SS-021551	PEGASUS AV	DELPHINUS WY	PENTICTON WY	6	1209-D2	Not Posted. Both Sides Even Month 1st Fri
A44	11	SS-021550	PEGASUS AV	PENTICTON WY	CAPRICORN WY	6	1209-D2	Not Posted. Both Sides Even Month 1st Fri
A45	11	SS-008196	CRATER DR	PENTICTON WY	CAPRICORN WY	6	1209-D2	Not Posted. Both Sides Even Month 1st Fri

ASPHALT ITEM	AREA	Segment ID	Street Name	Cross Street 1	Cross Street 2	Council District	Thomas Bros Map Page	Sweep Schedule
A46	11	SS-021552	PEGASUS AV	LIBRA DR	DELPHINUS WY	6	1209-D2	Not Posted. Both Sides Even Month 1st Fri
A48	11	SS-021553	PEGASUS AV	GEMINI AV	LIBRA DR	6	1209-D3	Not Posted. Both Sides Even Month 1st Fri
A49	12	SS-024552	SCRIPPS RANCH BL	ERMA RD	AFFINITY CT	5	1209-F3	Not Posted. Both Sides Thu
A50	12	SS-024553	SCRIPPS RANCH BL	MIRA MESA BL	ERMA RD	5	1209-F3	Not Posted. Both Sides Thu
A51	13	SS-006296	CARILLON CT	STEUER WY	END	5	1209-J2	Not Posted. Both Sides Odd Month 2nd Thu
A52	13	SS-006297	CARILLON CT	BEGIN	STEUER WY	5	1210-A2	Not Posted. Both Sides Odd Month 2nd Thu
A53	14	SS-014504	JAMESTOWN RD	JAMESTOWN WY	END	6	1228-F6	Not Posted. Both Sides Even Month 3rd Thu
A54	14	SS-014503	JAMESTOWN RD	CONSTITUTION RD	REBEL RD	6	1228-F7	Not Posted. Both Sides Even Month 3rd Thu
A55		SS-014500	JAMESTOWN RD	JAMESTOWN CT	JAMESTOWN WY	6	1228-F7	Not Posted. Both Sides Even Month 3rd Thu
A56	14	SS-014502	JAMESTOWN RD	REBEL RD	MILLWOOD RD	6	1228-F7	Not Posted. Both Sides Even Month 3rd Thu
A57	14	SS-014501	JAMESTOWN RD	MILLWOOD RD	JAMESTOWN CT	6	1228-F7	Not Posted. Both Sides Even Month 3rd Thu
A58	14	SS-014505	JAMESTOWN WY	BEGIN	JAMESTOWN RD	6	1228-F7	Not Posted. Both Sides Even Month 3rd Thu
A59	15	SS-007959	CORK PL	ARLENE CT	END	6	1228-G7	Not Posted. Both Sides Even Month 3rd Thu
A61	15	SS-008802	DAWNE ST	LEHRER DR	ARLENE ST	6	1228-G7	Not Posted. Both Sides Even Month 3rd Thu
A60	15	SS-007958	CORK PL	DIANE AV	ARLENE CT	6	1228-G7	Not Posted. Both Sides Even Month 3rd Thu
A62	15	SS-008801	DAWNE ST	ARLENE ST	END	6	1228-G7	Not Posted. Both Sides Even Month 3rd Thu
A63	15	SS-002736	ARLENE CT	ARLENE ST	END	6	1228-G7	Not Posted. Both Sides Even Month 3rd Thu
A64	15	SS-002739	ARLENE ST	ARLENE CT	DAWNE ST	6	1228-G7	Not Posted. Both Sides Even Month 3rd Thu
A65	16	SS-022992	REGINA AV	BEGIN	LIMERICK AV	6	1228-H6	Not Posted. Both Sides Even Month 3rd Thu
A66	16	SS-016426	LIMERICK CT	LIMERICK AV	END	6	1228-H7	Not Posted. Both Sides Even Month 3rd Thu
A67	17	SS-002334	AMARO CT	BEGIN	AMARO DR	7	1229-G7	Not Posted. Both Sides Even Month 1st Thu
A68	17	SS-012805	GUINCHO RD	ANTIGUA BL	HERMANOS RD	7	1229-G7	Not Posted. Both Sides Even Month 1st Thu
A69	17	SS-015480	LA DUENA WY	AMARO DR	GUINCHO RD	7	1229-G7	Not Posted. Both Sides Even Month 1st Thu
A70	17	SS-012804	GUINCHO RD	HERMANOS RD	LA DUENA WY	7	1229-H7	Not Posted. Both Sides Even Month 1st Thu
A71	17	SS-012803	GUINCHO RD	LA DUENA WY	GUINCHO PL	7	1229-H7	Not Posted. Both Sides Even Month 1st Thu
A72	17	SS-026701	TORTUGA RD	ANTIGUA BL	HERMANOS CT	7	1229-H7	Not Posted. Both Sides Even Month 1st Thu
A73	17	SS-026700	TORTUGA RD	HERMANOS CT	AVNDA SANCHEZ	7	1229-H7	Not Posted. Both Sides Even Month 1st Thu
A74	17	SS-013377	HERMANOS RD	GUINCHO RD	EL CABO CT	7	1229-H7	Not Posted. Both Sides Even Month 1st Thu
A75	17	SS-013376	HERMANOS CT	HERMANOS RD	END	7	1229-H7	Not Posted. Both Sides Even Month 1st Thu
A76	17	SS-013378	HERMANOS RD	EL CABO CT	HERMANOS CT	7	1229-H7	Not Posted. Both Sides Even Month 1st Thu
A77	18	SS-015299	KLEEFELD AV	SAMOSET AV	WILLAMETTE AV	6	1248-E1	Not Posted. Both Sides Even Month 3rd Tue
A78	18	SS-015303	KLEEFELD AV	BANNOCK AV	CLAIREMONT MESA (FTG)	6	1248-E1	Not Posted. Both Sides Even Month 3rd Tue
A79	18	SS-015298	KLEEFELD AV	WILLAMETTE AV	SUSQUEHANNA PL	6	1248-E1	Not Posted. Both Sides Even Month 3rd Tue
A80	18	SS-015297	KLEEFELD AV	SUSQUEHANNA PL	BANNOCK AV	6	1248-E1	Not Posted. Both Sides Even Month 3rd Tue
A81	18	SS-026238	TECUMSEH WY	SAGINAW AV	KLEEFELD AV	6	1248-E1	Not Posted. Both Sides Even Month 3rd Tue
A82	18	SS-025976	SUSQUEHANNA PL	BANNOCK AV	KLEEFELD AV	6	1248-E1	Not Posted. Both Sides Even Month 3rd Tue
A83	18	SS-003540	BANNOCK AV	SUSQUEHANNA PL	KLEEFELD AV	6	1248-E1	Not Posted. Both Sides Even Month 3rd Tue
A84	18	SS-028795	WILLAMETTE AV	ROLFE RD	KLEEFELD AV	6	1248-E1	Not Posted. Both Sides Even Month 3rd Tue
A85	18	SS-018218	MIAMI WY	CINDY ST	ΜΙΑΜΙ CT	6	1248-E2	Not Posted. Both Sides Even Month 3rd Tue
A86	-	SS-018216	MIAMI CT	MIAMI WY	END	6	1248-E2	Not Posted. Both Sides Even Month 3rd Tue
A87	18	SS-015300	KLEEFELD AV	TECUMSEH WY	SAMOSET AV	6	1248-F1	Not Posted. Both Sides Even Month 3rd Tue
A88	18	SS-015301	KLEEFELD AV	VALLEJO AV	TECUMSEH WY	6	1248-F1	Not Posted. Both Sides Even Month 3rd Tue
A89	18	SS-015302	KLEEFELD AV	BEGIN	VALLEJO AV	6	1248-F1	Not Posted. Both Sides Even Month 3rd Tue
A90	18	SS-023958	SAMOSET AV	KLEEFELD AV	END	6	1248-F1	Not Posted. Both Sides Even Month 3rd Tue
A104	19	SS-002169	ALMAYO AV	ALMAYO CT	TRIANA ST	6	1248-G1	Not Posted. Both Sides Even Month 4th Thu
A105	19	SS-002170	ALMAYO AV	BEGIN	ALMAYO CT	6	1248-G1	Not Posted. Both Sides Even Month 4th Thu

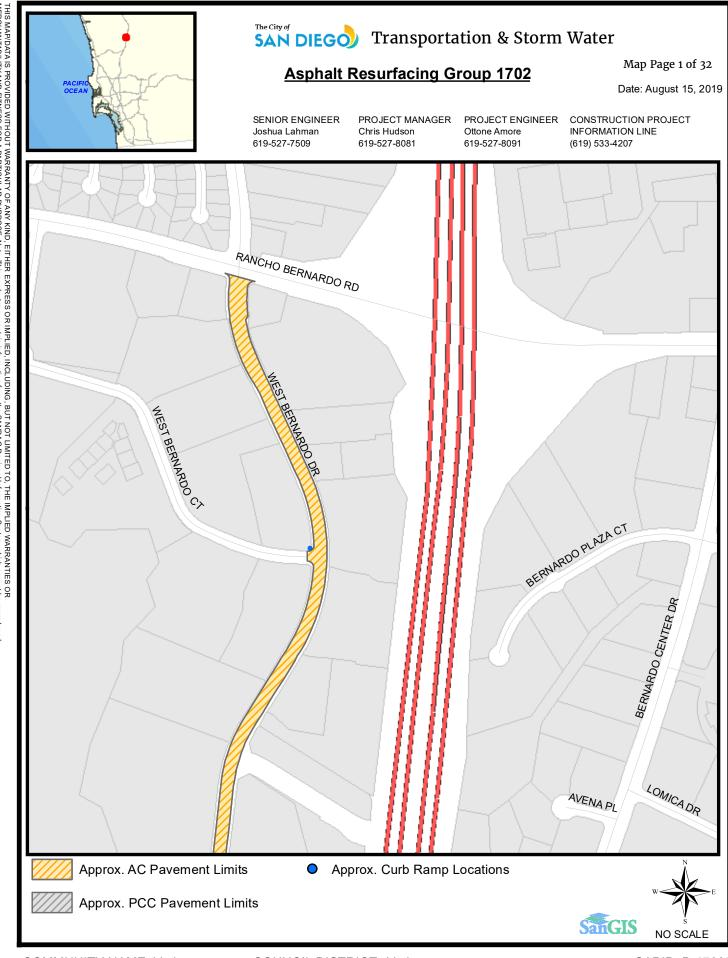
ASPHALT ITEM	AREA	Segment ID	Street Name	Cross Street 1	Cross Street 2	Council District	Thomas Bros Map Page	Sweep Schedule
A95	19	SS-026814	TRIANA ST	SOUTHAMPTON ST	CHESHIRE ST	6	1248-G1	Not Posted. Both Sides Even Month 4th Thu
A96	19	SS-026813	TRIANA ST	ALMAYO AV	SOUTHAMPTON ST	6	1248-G1	Not Posted. Both Sides Even Month 4th Thu
A97	19	SS-026816	TRIANA ST	DERRICK DR	ALLENHURST PL	6	1248-G1	Not Posted. Both Sides Even Month 4th Thu
A98	19	SS-002171	ALMAYO CT	BEGIN	ALMAYO AV	6	1248-G1	Not Posted. Both Sides Even Month 4th Thu
A99	19	SS-026815	TRIANA ST	CHESHIRE ST	DERRICK DR	6	1248-G1	Not Posted. Both Sides Even Month 4th Thu
A100	19	SS-026818	TRIANA ST	SEAFORD PL	ANDALUSIA AV	6	1248-H1	Not Posted. Both Sides Even Month 4th Thu
A101	19	SS-026819	TRIANA ST	ANDALUSIA AV	LIMERICK AV	6	1248-H1	Not Posted. Both Sides Even Month 4th Thu
A102	19	SS-026817	TRIANA ST	ALLENHURST PL	SEAFORD PL	6	1248-H1	Not Posted. Both Sides Even Month 4th Thu
A103	19	SS-026820	TRIANA ST	LIMERICK AV	DOLIVA DR	6	1248-H1	Not Posted. Both Sides Even Month 3rd Thu
A91	19	SS-017047	LYRIC LN	BELLVALE AV	LIMERICK AV	6	1248-H2	Not Posted. Both Sides Even Month 3rd Thu
A92	19	SS-017048	LYRIC LN	BOWDEN AV	BELLVALE AV	6	1248-H2	Not Posted. Both Sides Even Month 3rd Thu
A93	19	SS-017050	LYRIC LN	CHATEAU DR	CANOSA AV	6	1248-H2	Not Posted. Both Sides Even Month 3rd Thu
A94	19	SS-017049	LYRIC LN	CANOSA AV	BOWDEN AV	6	1248-H2	Not Posted. Both Sides Even Month 3rd Thu
A108	20	SS-006124	CANNINGTON DR	PRINTWOOD WY	HANNON CT	6	1248-J1	Not Posted. Both Sides Even Month 3rd Thu
A107	20	SS-006133	CANNINGTON DR	HANNON CT	LIEBEL CT	6	1248-J1	Not Posted. Both Sides Even Month 3rd Thu
A106	20	SS-006123	CANNINGTON DR	LIEBEL CT	KESLING ST	6	1248-J1	Not Posted. Both Sides Even Month 3rd Thu
A117	20	SS-006132	CANNINGTON DR	BALBOA AV	BEADNELL WY	6	1248-J2	Not Posted. Both Sides Even Month 3rd Thu
A116	20	SS-006134	CANNINGTON DR	BEADNELL WY	CHARING ST	6	1248-J2	Not Posted. Both Sides Even Month 3rd Thu
A115	20	SS-006131	CANNINGTON DR	CHARING ST	CASTLETON DR	6	1248-J2	Not Posted. Both Sides Even Month 3rd Thu
A114	20	SS-006130	CANNINGTON DR	CASTLETON DR	CHANDLER DR	6	1248-J2	Not Posted. Both Sides Even Month 3rd Thu
A109	20	SS-006125	CANNINGTON DR	CLEEVE WY	PRINTWOOD WY	6	1248-J2	Not Posted. Both Sides Even Month 3rd Thu
A111	20	SS-006127	CANNINGTON DR	ARUNDEL PL	CHEAMES WY	6	1248-J2	Not Posted. Both Sides Even Month 3rd Thu
A110	20	SS-006126	CANNINGTON DR	CHEAMES WY	CLEEVE WY	6	1248-J2	Not Posted. Both Sides Even Month 3rd Thu
A113	20	SS-006129	CANNINGTON DR	CHANDLER DR	FOYLE WY	6	1248-J2	Not Posted. Both Sides Even Month 3rd Thu
A112	20	SS-006128	CANNINGTON DR	FOYLE WY	ARUNDEL PL	6	1248-J2	Not Posted. Both Sides Even Month 3rd Thu
A118	21	SS-022041	PODELL AV	HARCOURT DR	END	7	1249-F6	Not Posted. Both Sides Even Month 1st Tue
A119	21	SS-013065	HARCOURT DR	LARRABEE AV	RONDA AV	7	1249-F6	Not Posted. Both Sides Even Month 1st Tue
A120	21	SS-013061	HARCOURT DR	RONDA AV	BANTAM AV	7	1249-F6	Not Posted. Both Sides Even Month 1st Tue
A121	21	SS-013063	HARCOURT DR	PODELL AV	YOLANDA AV	7	1249-F6	Not Posted. Both Sides Even Month 1st Tue
A122	21	SS-012411	GOODWICK CT	HARCOURT DR	END	7	1249-F7	Not Posted. Both Sides Even Month 1st Tue
A123	21	SS-013064	HARCOURT DR	GOODWICK CT	PODELL AV	7	1249-F7	Not Posted. Both Sides Even Month 1st Tue
A124	22	SS-024319	SANTO RD	BEGIN	AERO DR	7	1249-G4	Not Posted. Both Sides Every Mon
A125	22	SS-024315	SANTO RD	PORTO CT	CLAIREMONT MESA BL	7	1249-H1	Not Posted. Both Sides Every Mon
A126	22	SS-024316	SANTO RD	TIERRASANTA BL	PORTO CT	7	1249-H2	Not Posted. Both Sides Every Mon
A127	23	SS-012248	GLENROY ST	ELGIN AV	FORBES AV	7	1250-B5	Not Posted. Both Sides Even Month 1st Tue
A128	23	SS-012250	GLENROY ST	COTTAGE AV	DUNDEE AV	7	1250-B5	Not Posted. Both Sides Even Month 1st Tue
A129	23	SS-012249	GLENROY ST	DUNDEE AV	ELGIN AV	7	1250-B5	Not Posted. Both Sides Even Month 1st Tue
A130	23	SS-012251	GLENROY ST	HILLSBORO ST	COTTAGE AV	7	1250-B5	Not Posted. Both Sides Even Month 1st Tue
A131	23	SS-012252	GLENROY ST	BRUNSWICK AV	HILLSBORO ST	7	1250-B5	Not Posted. Both Sides Even Month 1st Tue
A132	23	SS-011761	GALA AV	HAMILL AV	BIRCHWOOD ST	7	1250-B5	Not Posted. Both Sides Even Month 1st Tue
A133	23	SS-012951	HAMILL AV	GALA AV	ELDRIDGE ST	7	1250-C5	Not Posted. Both Sides Even Month 1st Tue
A134	23	SS-013768	HORNER ST	GALEWOOD ST	END	7	1250-C5	Not Posted. Both Sides Even Month 1st Tue
A135	23	SS-011762	GALA AV	BIRCHWOOD ST	ELDRIDGE ST	7	1250-C5	Not Posted. Both Sides Even Month 1st Tue
A136	23	SS-013769	HORNER ST	BRUNSWICK AV	GALEWOOD ST	7	1250-C6	Not Posted. Both Sides Even Month 1st Tue
A137	23	SS-005075	BRUNSWICK AV	GALEWOOD ST	HORNER ST	7	1250-C6	Not Posted. Both Sides Even Month 1st Tue
A141	25	SS-007196	CIBOLA CT	BEGIN	CIBOLA RD	7	1250-D3	Not Posted. Both Sides Even Month 3rd Tue

ASPHALT ITEM	AREA	Segment ID	Street Name	Cross Street 1	Cross Street 2	Council District	Thomas Bros Map Page	Sweep Schedule
A143	25	SS-007198	CIBOLA RD	FORRESTAL RD	CIBOLA CT	7	1250-D3	Not Posted. Both Sides Even Month 3rd Tue
A142	25	SS-007197	CIBOLA RD	CIBOLA CT	HEMINGWAY AV	7	1250-D3	Not Posted. Both Sides Even Month 3rd Tue
A152	26	SS-028913	WINDING CREEK DR	JACKSON DR	BELL BLUFF AV	7	1250-D3	Not Posted. Both Sides Even Month 3rd Tue
A144	25	SS-007199	CIBOLA RD	LAURELRIDGE RD	FORRESTAL RD	7	1250-D4	Not Posted. Both Sides Even Month 3rd Tue
A146	25	SS-011319	FORRESTAL RD	OFRIA CT	CIBOLA RD	7	1250-D4	Not Posted. Both Sides Even Month 3rd Tue
A138	24	SS-005085	BRYNWOOD WY	PASATIEMPO AV	BRYNWOOD CT	7	1250-D6	Not Posted. Both Sides Even Month 3rd Tue
A139	24	SS-005083	BRYNWOOD CT	BEGIN	BRYNWOOD WY	7	1250-D6	Not Posted. Both Sides Even Month 3rd Tue
A140	24	SS-005084	BRYNWOOD WY	BRYNWOOD CT	DEL PASO AV	7	1250-D6	Not Posted. Both Sides Even Month 3rd Tue
A150	26	SS-028911	WINDING CREEK DR	HIGH MEADOW CT	ROYAL GORGE DR	7	1250-E3	Not Posted. Both Sides Even Month 3rd Tue
A151	26	SS-028912	WINDING CREEK DR	BELL BLUFF AV	HIGH MEADOW CT	7	1250-E3	Not Posted. Both Sides Even Month 3rd Tue
A148	25	SS-011321	FORRESTAL RD	FORRESTAL CT	OFRIA AV	7	1250-E4	Not Posted. Both Sides Even Month 3rd Tue
A149	25	SS-011322	FORRESTAL RD	PARK RIDGE BL	FORRESTAL CT	7	1250-E4	Not Posted. Both Sides Even Month 3rd Tue
A145	25	SS-011318	FORRESTAL CT	FORRESTAL RD	END	7	1250-E4	Not Posted. Both Sides Even Month 3rd Tue
A147	25	SS-011320	FORRESTAL RD	OFRIA AV	OFRIA CT	7	1250-E4	Not Posted. Both Sides Even Month 3rd Tue
A153	27	SS-017709	MARYFORD DR	BOBHIRD DR	END	7	1250-J3	Not Posted. Both Sides Even Month 3rd Wed
A154		SS-004492	BOBHIRD DR	MARYFORD DR	HIGHWOOD DR	7	1250-J3	Not Posted. Both Sides Even Month 3rd Wed
A155	27	SS-007400	CLIMAX CT	BEGIN	HUDSON DR	7	1250-J4	Not Posted. Both Sides Even Month 3rd Wed
A156	27	SS-004493	BOBHIRD DR	MAURY DR	MARYFORD DR	7	1250-J4	Not Posted. Both Sides Even Month 3rd Wed
A157	28	SS-017055	LYTTON ST	ST CHARLES ST	ROSECRANS ST	2	1268-D6	
A158	28	SS-017056	LYTTON ST	BARNETT AV	SELLERS PZ	2	1268-D6	
A159	28	SS-003593	BARNETT AV	LYTTON ST	TRUXTUN RD	2	1268-E6	Not Posted. Both Sides Mon
A160	28	SS-003592	BARNETT AV	PELELIU WY	TUSCALOOSA ST	2	1268-E6	Not Posted. Both Sides Mon
A161	28	SS-003589	BARNETT AV	MENDONCA DR	PELELIU WY	2	1268-E6	Not Posted. Both Sides Mon
A162	28	SS-020949	PACIFIC HY SB OFF RA	PACIFIC HY	BARNETT AV	2	1268-F6	Not Posted. Both Sides Mon
A163	28	SS-020937	PACIFIC HY NB OFF RA	PACIFIC HY	BARNETT AV	2	1268-F6	Not Posted. Both Sides Mon
A164	28	SS-003587	BARNETT AV	PACIFIC HY SB ON RA	PACIFIC HY NB OFF RA	2	1268-F6	Not Posted. Both Sides Mon
A165	28	SS-003591	BARNETT AV	HENDERSON AV	MIDWAY DR	2	1268-F6	Not Posted. Both Sides Mon
A166	28	SS-003588	BARNETT AV	MIDWAY DR	JESSOP LN	2	1268-F6	Not Posted. Both Sides Mon
A167	28	SS-003590	BARNETT AV	JESSOP LN	PACIFIC HY SB ON RA	2	1268-F6	Not Posted. Both Sides Mon
A168	29	SS-009791	EAST WESTINGHOUSE ST	VOLTA CT	LINBROOK DR	7	1268-J1	Not Posted. Both Sides Even Month 4th Thu
A169	29	SS-009790	EAST WESTINGHOUSE ST	WESTINGHOUSE ST	LINBROOK DR	7	1268-J1	Not Posted. Both Sides Even Month 4th Thu
A170	29	SS-009792	EAST WESTINGHOUSE ST	WESTINGHOUSE ST	VOLTA CT	7	1268-J2	Not Posted. Both Sides Even Month 4th Thu
A171	30	SS-020674	OREGON ST	LINCOLN AV	POLK AV	3	1269-D5	Posted (7am - 10am). WS 2nd & 4th Mon. ES 2nd & 4th Tue
A172	30	SS-020675	OREGON ST	UNIVERSITY AV	LINCOLN AV	3	1269-D5	Posted (7am - 10am). WS 2nd & 4th Mon. ES 2nd & 4th Tue
A173	31	SS-027423	VANCOUVER AV	MAPLE ST	END	3	1269-G7	Not Posted. Both Sides 2nd Tue
A174		SS-027424	VANCOUVER AV	KALMIA ST	MAPLE ST	3	1269-G7	Not Posted. Both Sides 2nd Tue
A176		SS-007616	COLLIER AV	ATLANTA DR	54TH ST	9	1270-B3	Not Posted. Both Sides 3rd Mon
A177		SS-007618	COLLIER AV	AUSTIN DR	ATLANTA DR	9	1270-ВЗ	Not Posted. Both Sides 3rd Mon
A178	33	SS-031611	UNIVERSITY (FTG) AV	58TH ST	60TH ST	9	1270-C5	
A179	34	SS-011635	FROUDE ST	ALHAMBRA ST	OSPREY ST	2	1287-H1	Not Posted. Both Sides Even Month 4th Wed
A180	34	SS-011634	FROUDE ST	OSPREY ST	GRANGER ST	2	1287-H1	Not Posted. Both Sides Even Month 4th Wed
A181	34	SS-011633	FROUDE ST	GRANGER ST	TIVOLI ST	2	1287-J1	Not Posted. Both Sides Even Month 4th Wed
A182		SS-011631	FROUDE ST	ADAIR ST	POINT LOMA AV	2	1287-J1	Not Posted. Both Sides Even Month 4th Wed
A183	34	SS-011632	FROUDE ST	TIVOLI ST	ADAIR ST	2	1287-J1	Not Posted. Both Sides Even Month 4th Wed
A175	31	SS-027425	VANCOUVER AV	BEGIN	KALMIA ST	3	1289-G1	Not Posted. Both Sides 2nd Tue
A186	35	SS-009036	DEL SOL LN	ROSA LINDA ST	ARRUZA ST	8	1350-E1	Not Posted. Both Sides Odd Month 3rd Fri

ASPHALT ITEM	AREA	Segment ID	Street Name	Cross Street 1	Cross Street 2	Council District	Thomas Bros Map Page	Sweep Schedule
A184	35	SS-009035	DEL SOL LN	DEL SOL BL	ROSA LINDA ST	8	1350-E1	Not Posted. Both Sides Odd Month 3rd Fri
A185	35	SS-001882	AGOSTO ST	BEGIN	MARZO ST	8	1350-E1	Not Posted. Both Sides Odd Month 3rd Fri
A187	35	SS-001881	AGOSTO ST	MARZO ST	DEL SUR BL	8	1350-E1	Not Posted. Both Sides Odd Month 3rd Fri
A188	35	SS-002827	ARRUZA ST	DEL SUR BL	PIEDRA ST	8	1350-E1	Not Posted. Both Sides Odd Month 3rd Fri
A189	35	SS-017732	MARZO ST	AGOSTO ST	DEL SUR BL	8	1350-E2	Not Posted. Both Sides Odd Month 3rd Fri
A190	35	SS-017731	MARZO ST	DEL SUR BL	PIEDRA ST	8	1350-E2	Not Posted. Both Sides Odd Month 3rd Fri
A191	35	SS-008363	CTE LAS TONADAS	VIA LAS TONADAS	END	8	1350-E3	Not Posted. Both Sides Odd Month 3rd Fri
A192	35	SS-027787	VIA LAS TONADAS	CTE LAS TONADAS	VISTA (SB) LN	8	1350-E3	Not Posted. Both Sides Odd Month 3rd Fri
A193	35	SS-027786	VIA LAS TONADAS	BEGIN	CTE LAS TONADAS	8	1350-E3	Not Posted. Both Sides Odd Month 3rd Fri

APPENDIX P

APPROX. PAVING LIMITS MAP BOOK

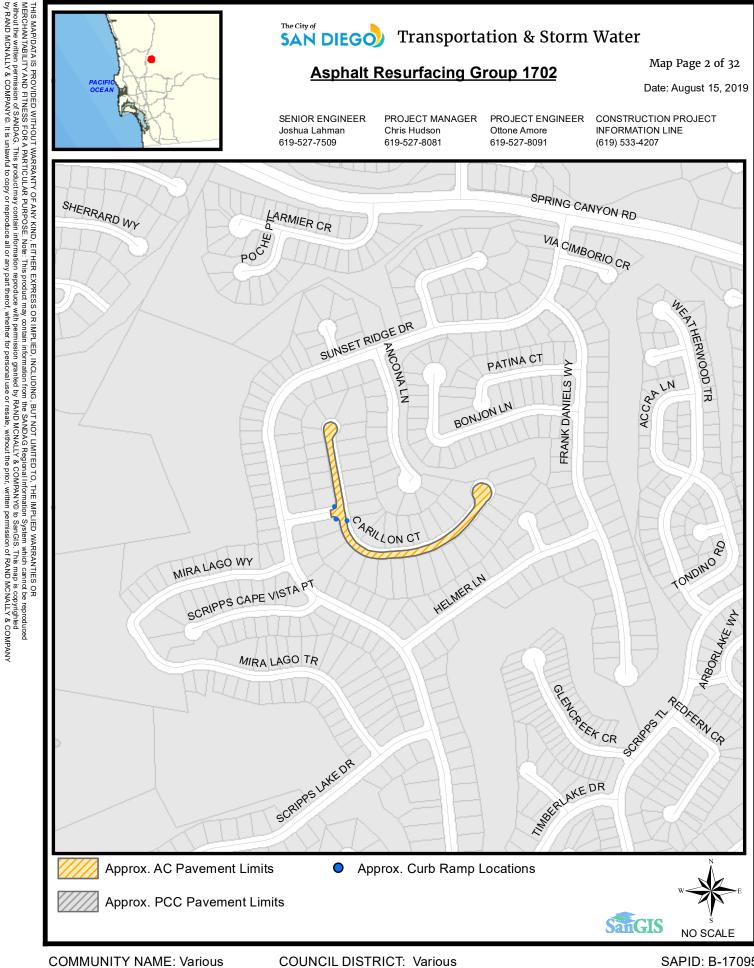


COMMUNITY NAME: Various Asphalt Resurfacing Group 1702

Appendix P – Approx Paving Limits Map Book

COUNCIL DISTRICT: Various

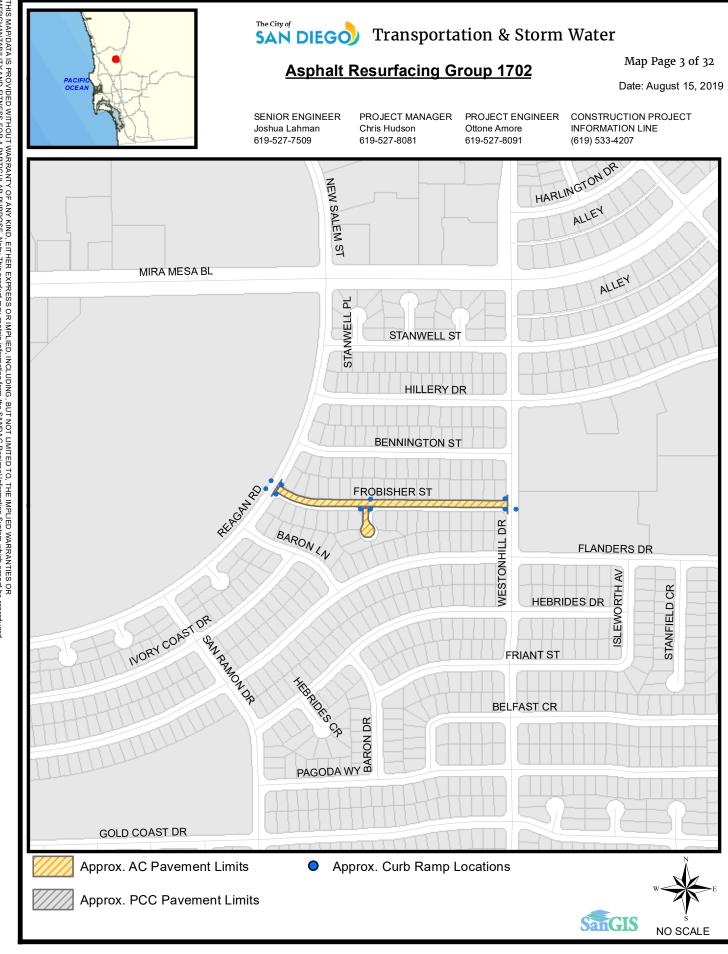
SAPID: B-17095 160 | Page



Asphalt Resurfacing Group 1702 Appendix P – Approx Paving Limits Map Book

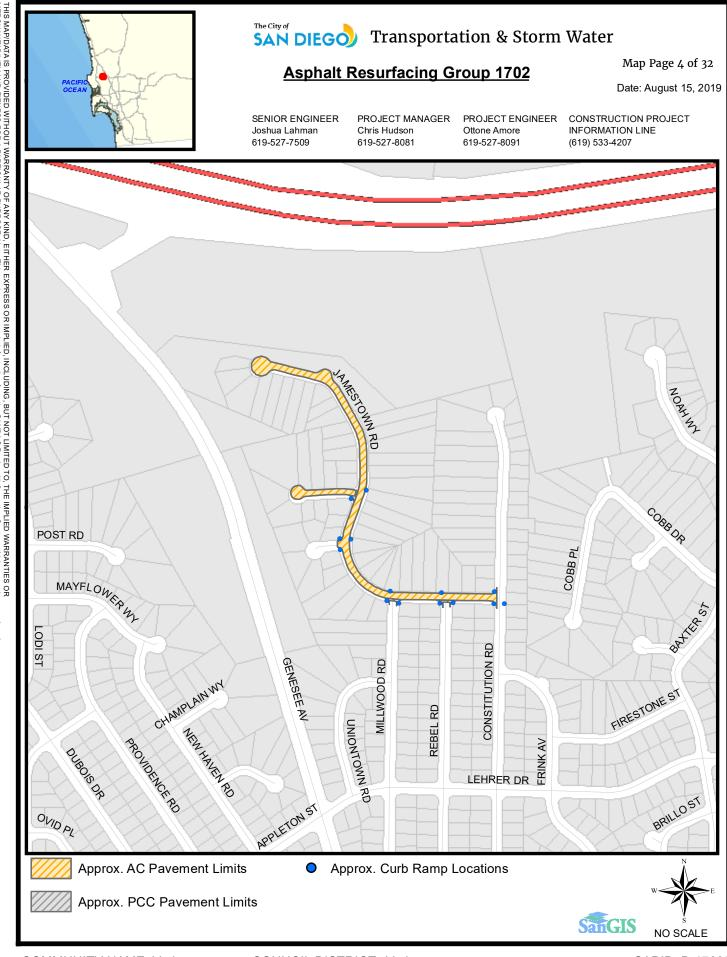
COUNCIL DISTRICT: Various

SAPID: B-17095 161 | Page



COUNCIL DISTRICT: Various

SAPID: B-17095 162 | Page

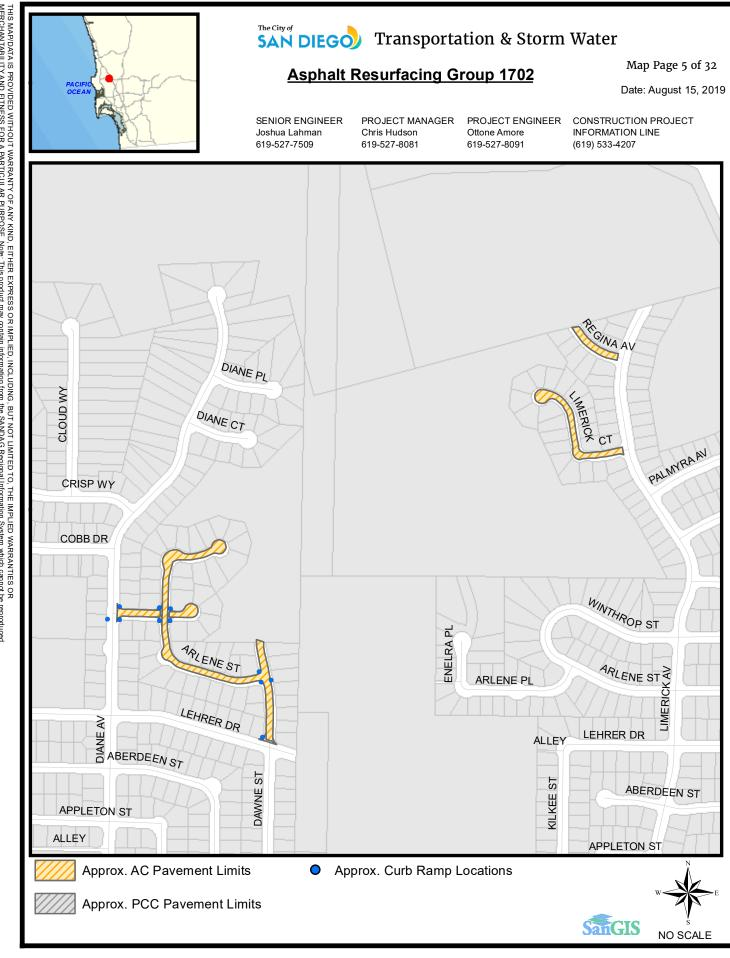


COMMUNITY NAME: Various Asphalt Resurfacing Group 1702

Appendix P – Approx Paving Limits Map Book

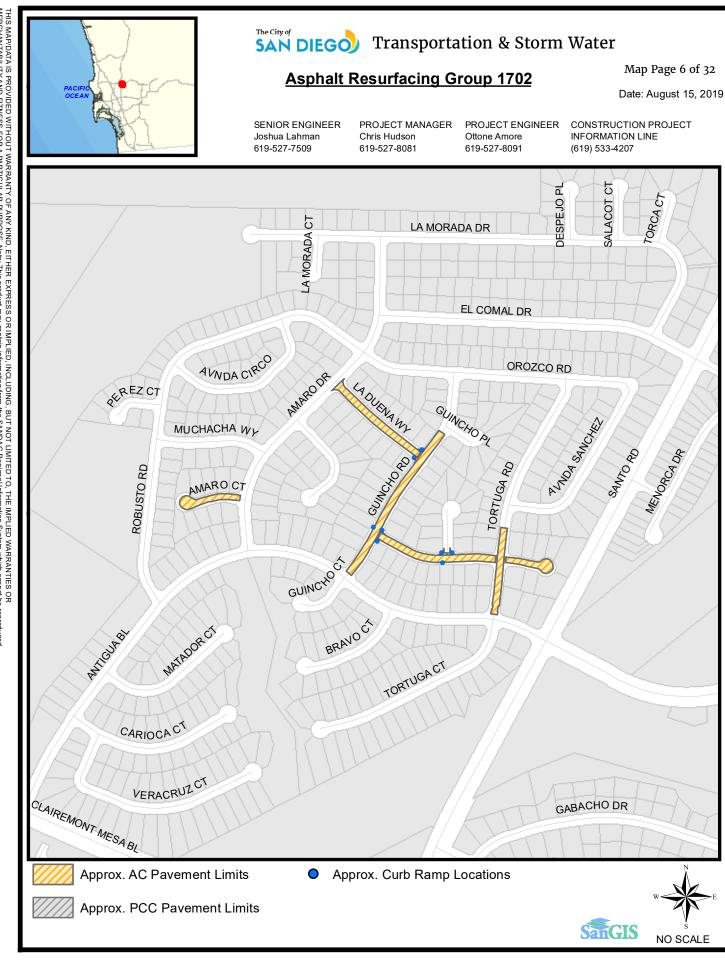
COUNCIL DISTRICT: Various

SAPID: B-17095 163 | Page



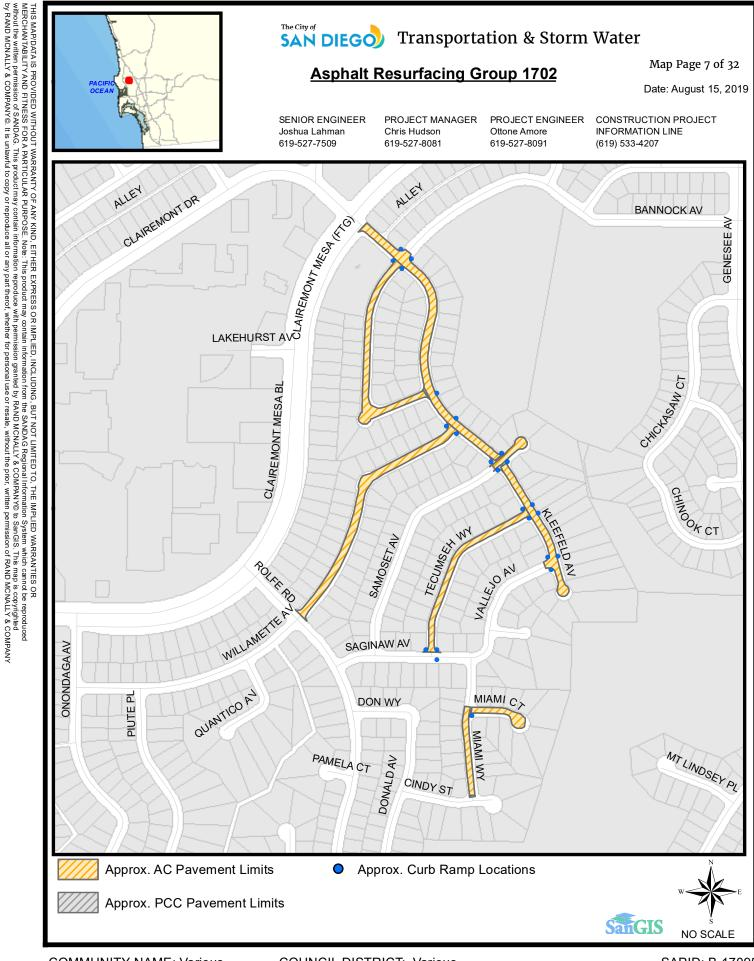
COUNCIL DISTRICT: Various

SAPID: B-17095 164 | Page



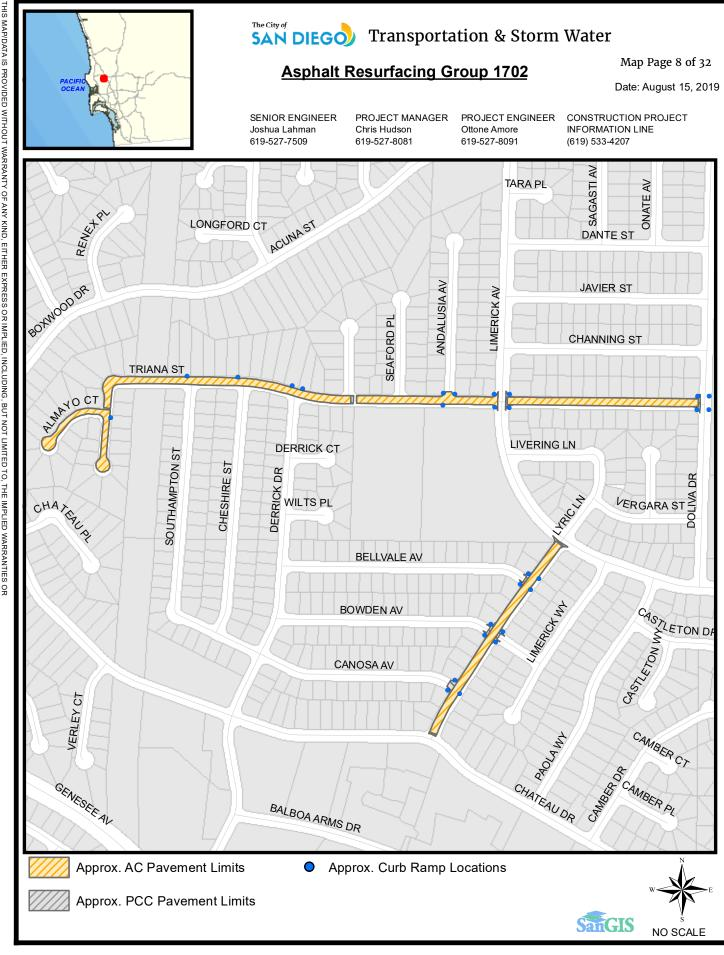
COUNCIL DISTRICT: Various

SAPID: B-17095 165 | Page



COUNCIL DISTRICT: Various

SAPID: B-17095 166 | Page

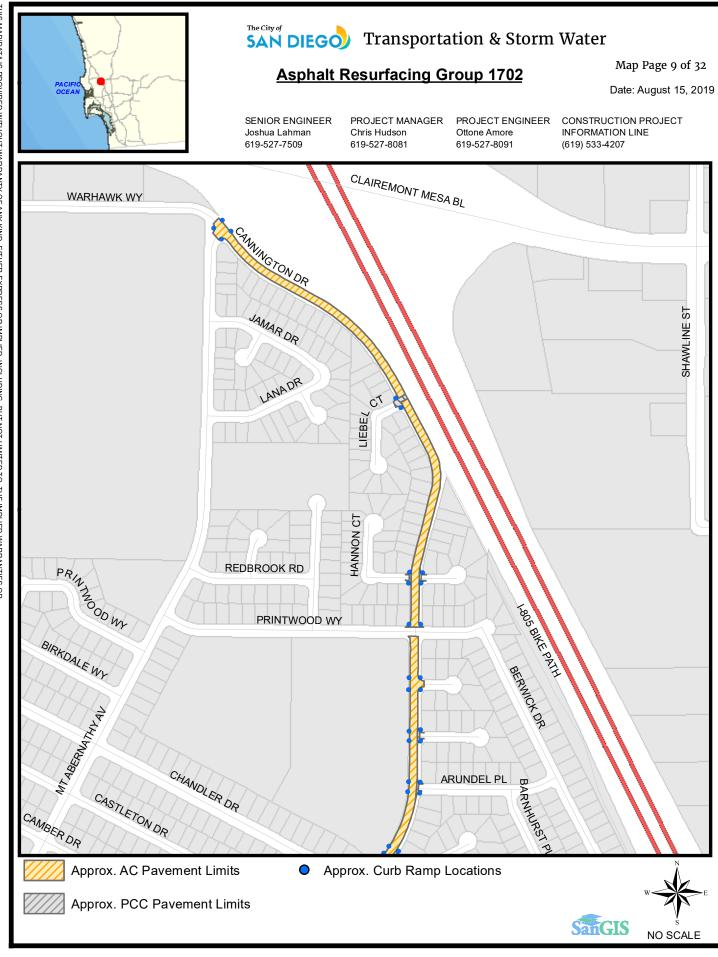


THIS MAP/DATA IS PROVIDED WITHOUT WARRANTY OF ANY KIND, EITHER EXPRESS OR IMPLIED, INCLUDING, BUT NOT LIMITED TO, THE IMPLIED WARRANTIES OR MERCHANTABILITY AND FITNESS FOR A PARTICULAR PURPOSE. Nois: This produced may contain information from the SANDAG Regional Information System withic neanot be reproduced without the written permission of SANDAG. This productinary contain information hepmission granted by RAND MCNALLY & COMPANY® to SAGIS. This map is copylighted by RAND MCNALLY & COMPANY®. It is unlawful to copy or reproduce all or any part therof, whether for personal use or resale, without the prior, written permission of RAND MCNALLY & COMPANY®.

COMMUNITY NAME: Various

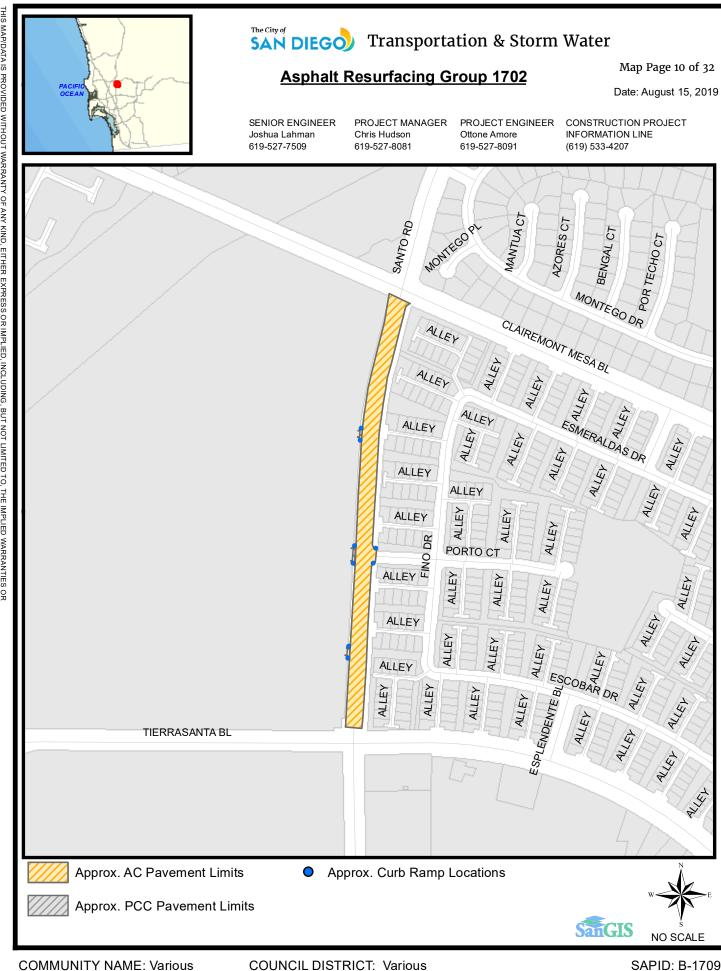
COUNCIL DISTRICT: Various

SAPID: B-17095 167 | Page

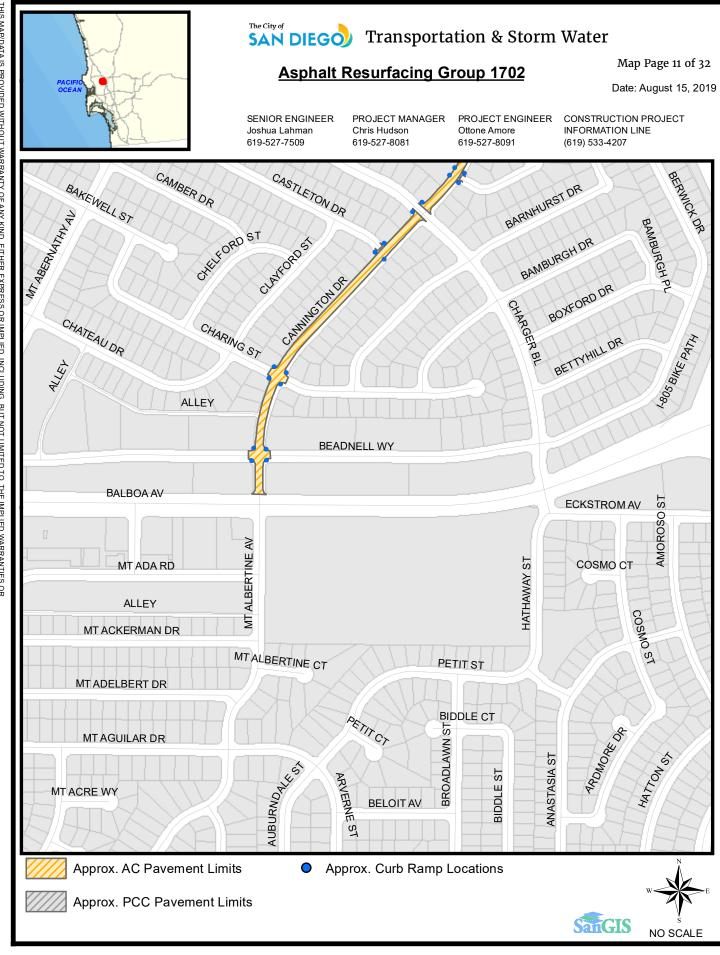


COUNCIL DISTRICT: Various

SAPID: B-17095 168 | Page

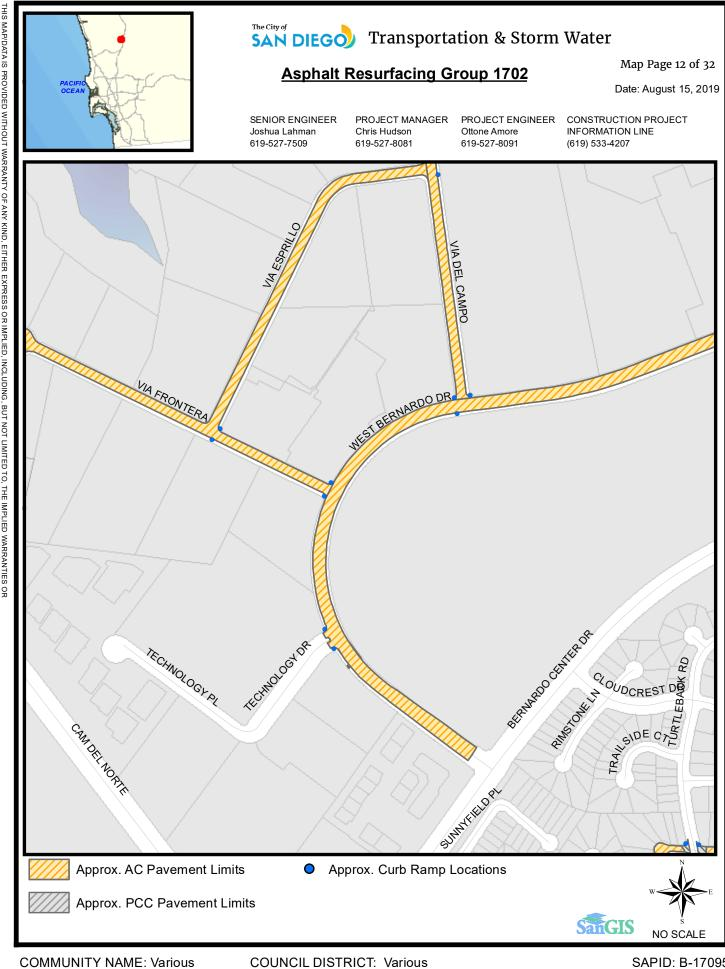


Asphalt Resurfacing Group 1702 Appendix P - Approx Paving Limits Map Book SAPID: B-17095 169 | Page



COUNCIL DISTRICT: Various

SAPID: B-17095 170 | Page

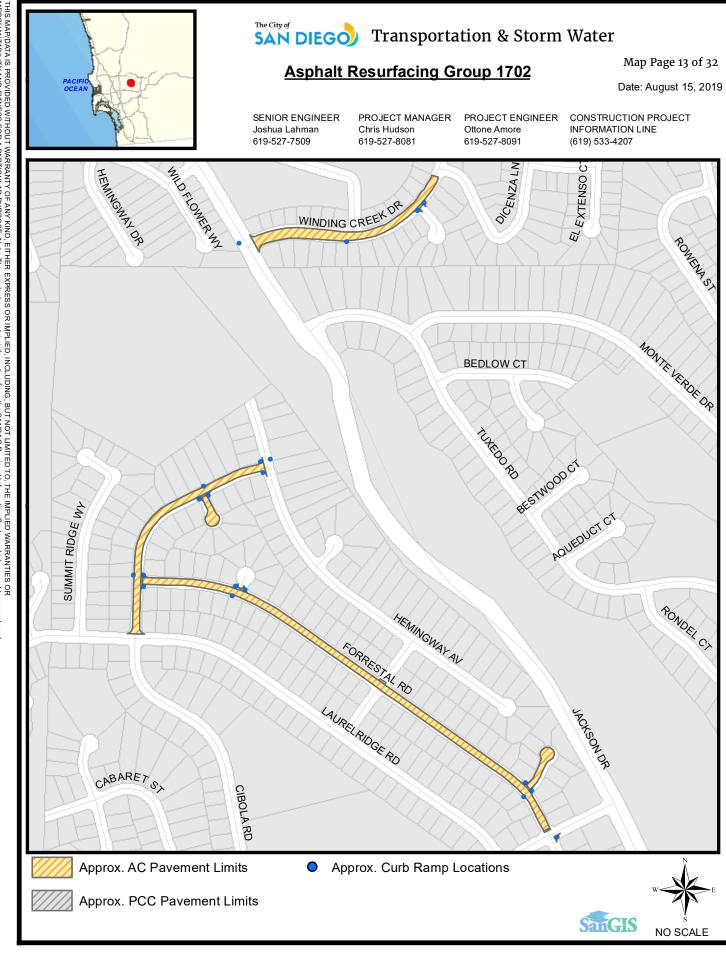


THS MAPDATA IS PROVIDED WITHOUT WARRANTY OF ANY KIND, EITHER EXPRESS OR IMPLIED, INCLUDING, BUT NOT LIMITED TO, THE IMPLIED WARRANTIES OR MERCHANTABILITY AND FITNESS FOR A PARTICULAR PURPOSE. Noi: This product may contain information from the SANDAG Regional Information System withich cannot be reproduced without the written permission of SANDAG. This product may contain information permission granted by RAND MCNALLY & COMPANY® to SAGIS. This map is copylighted by RAND MCNALLY & COMPANY®. It is unlawful to copy or reproduce all or any part therof, whether for personal use or resale, without the prior, written permission of RAND MCNALLY & COMPANY®.

Asphalt Resurfacing Group 1702 Appendix P – Approx Paving Limits Map Book

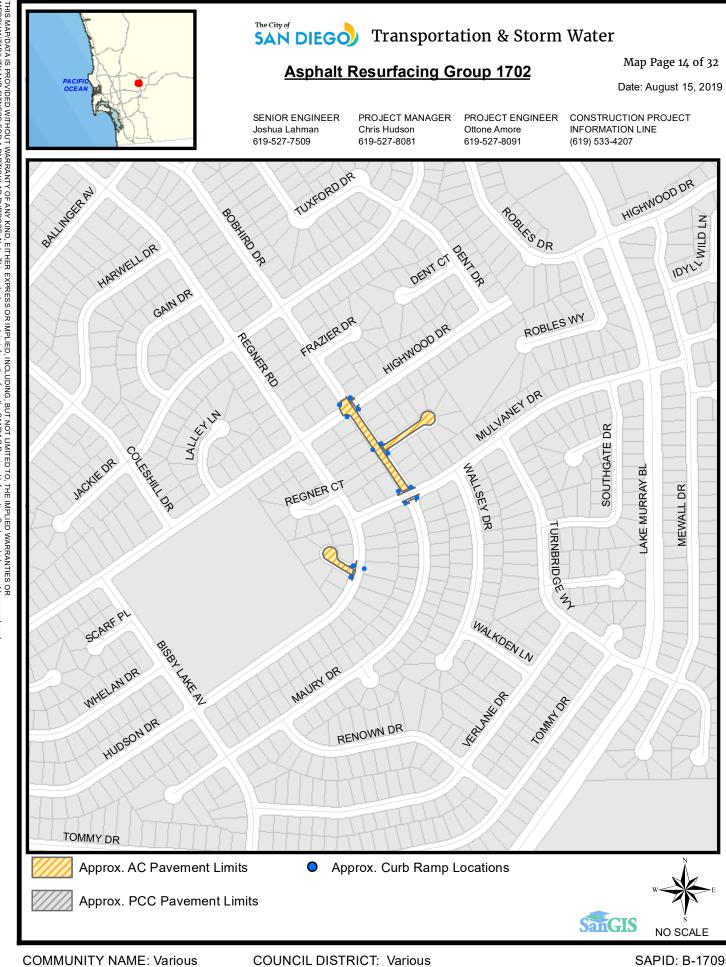
COUNCIL DISTRICT: Various

SAPID: B-17095 171 | Page



COUNCIL DISTRICT: Various

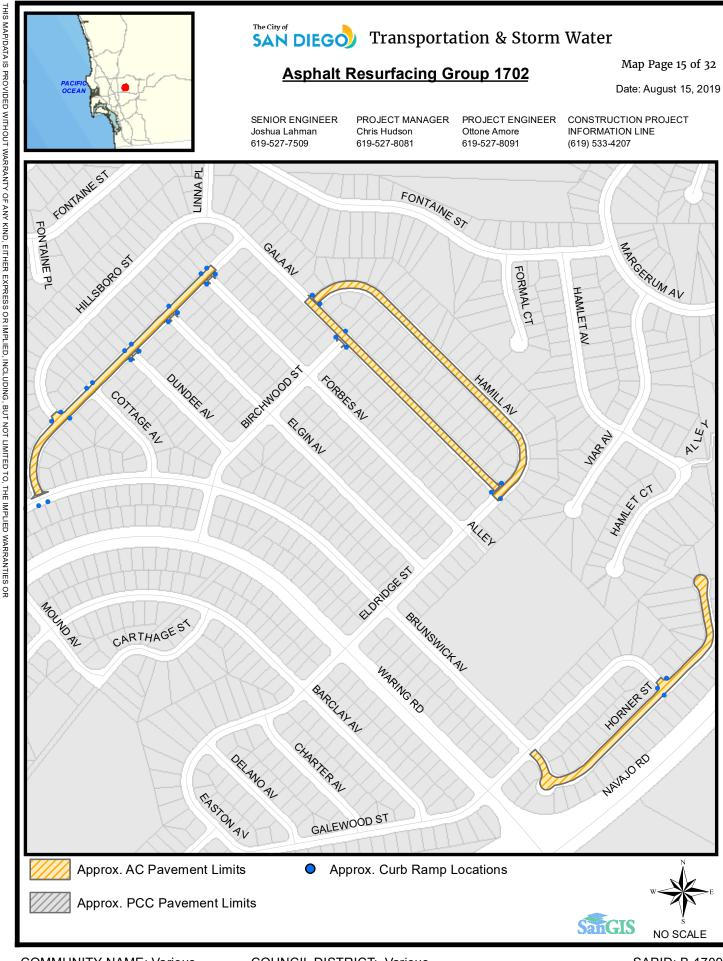
SAPID: B-17095 172 | Page



Asphalt Resurfacing Group 1702 Appendix P – Approx Paving Limits Map Book

COUNCIL DISTRICT: Various

SAPID: B-17095 173 | Page

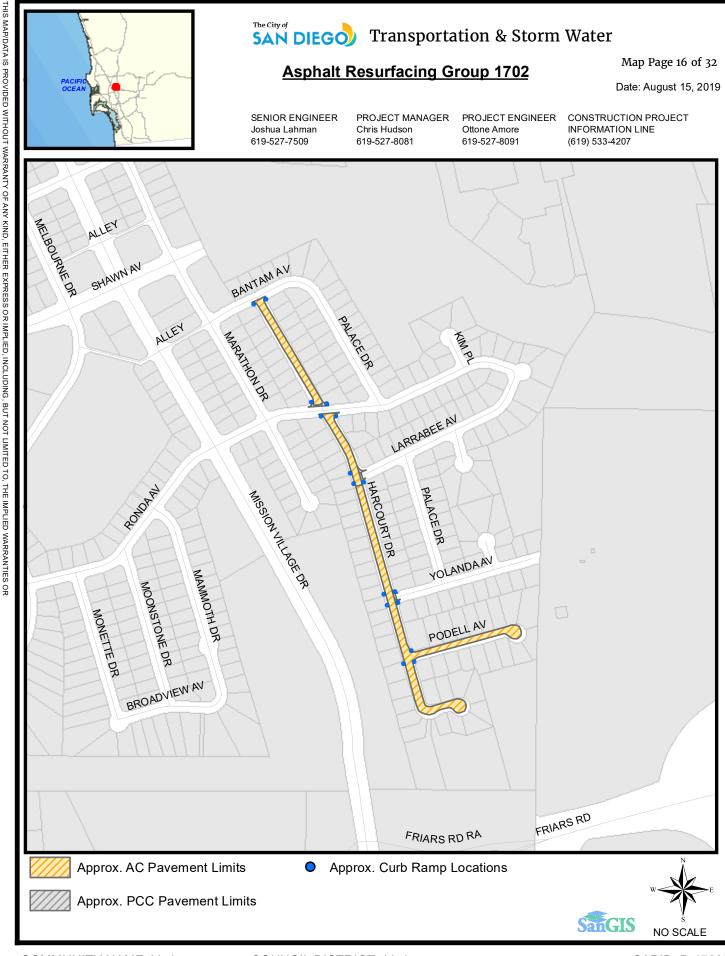


COMMUNITY NAME: Various Asphalt Resurfacing Group 1702

Appendix P – Approx Paving Limits Map Book

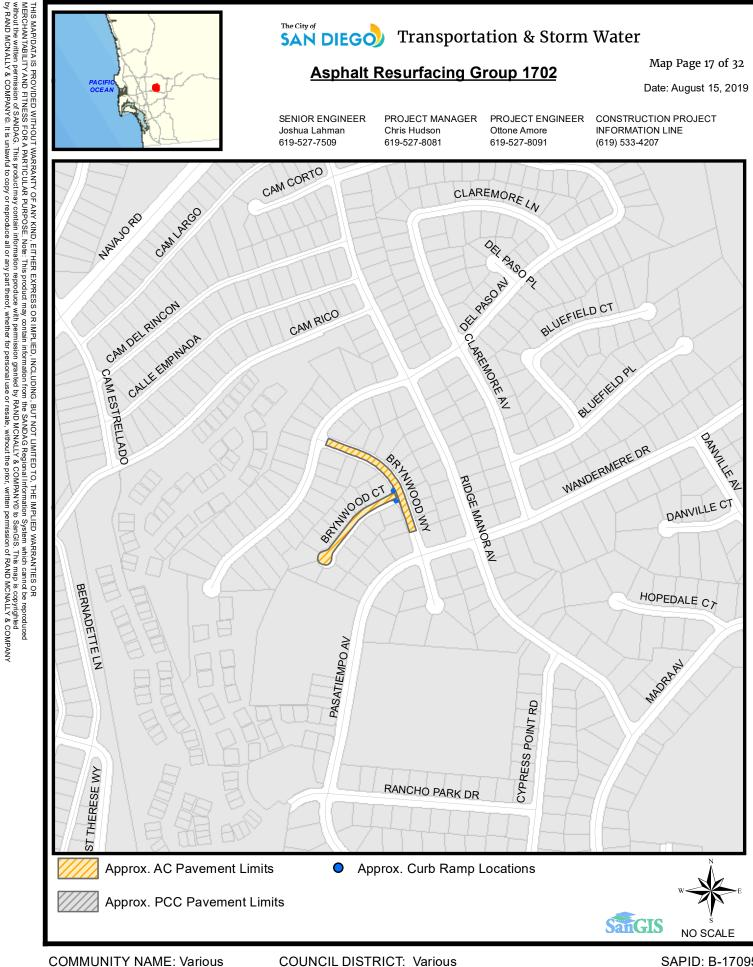
COUNCIL DISTRICT: Various

SAPID: B-17095 174 | Page

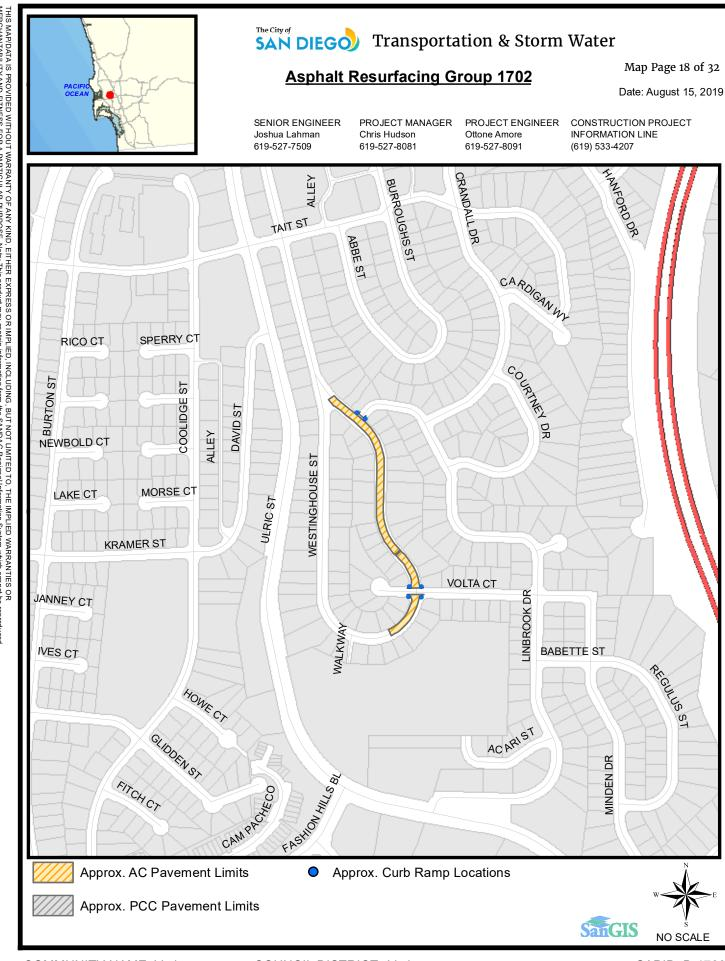


COUNCIL DISTRICT: Various

SAPID: B-17095 175 | Page



COMMUNITY NAME: Various Asphalt Resurfacing Group 1702 Appendix P – Approx Paving Limits Map Book SAPID: B-17095 176 | Page

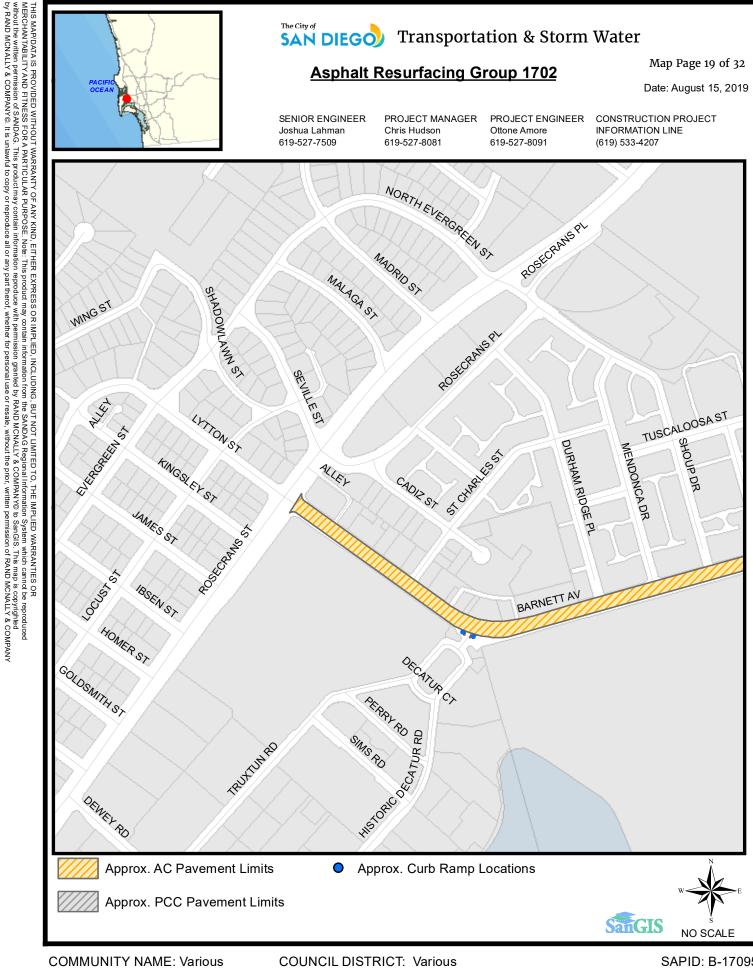


COMMUNITY NAME: Various Asphalt Resurfacing Group 1702

Appendix P - Approx Paving Limits Map Book

COUNCIL DISTRICT: Various

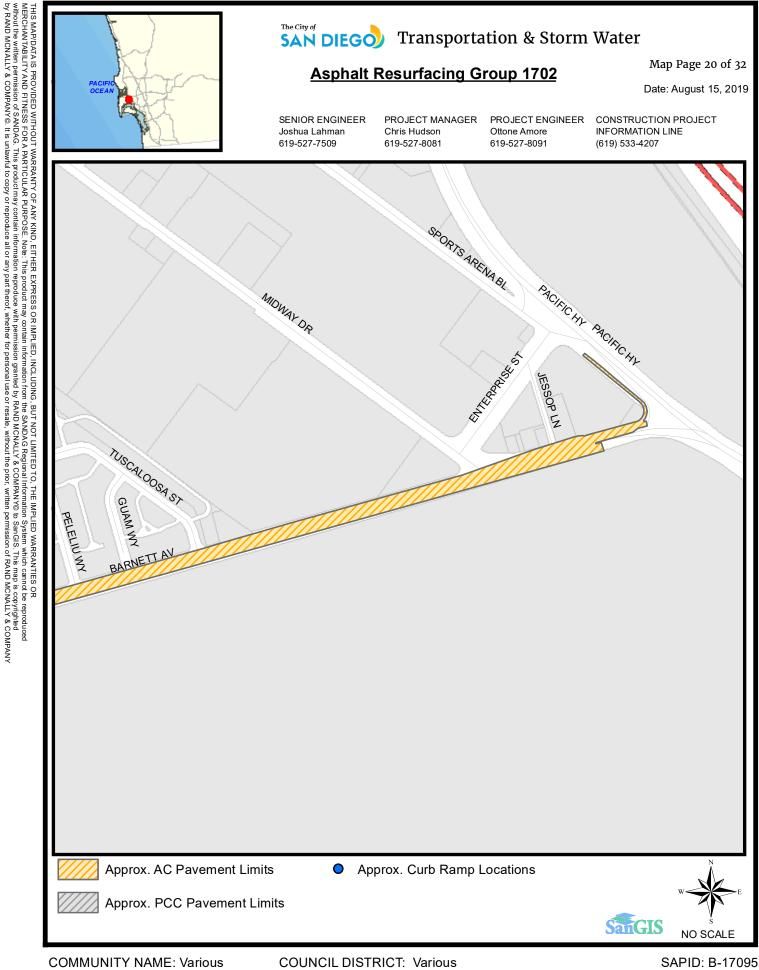
SAPID: B-17095 177 | Page



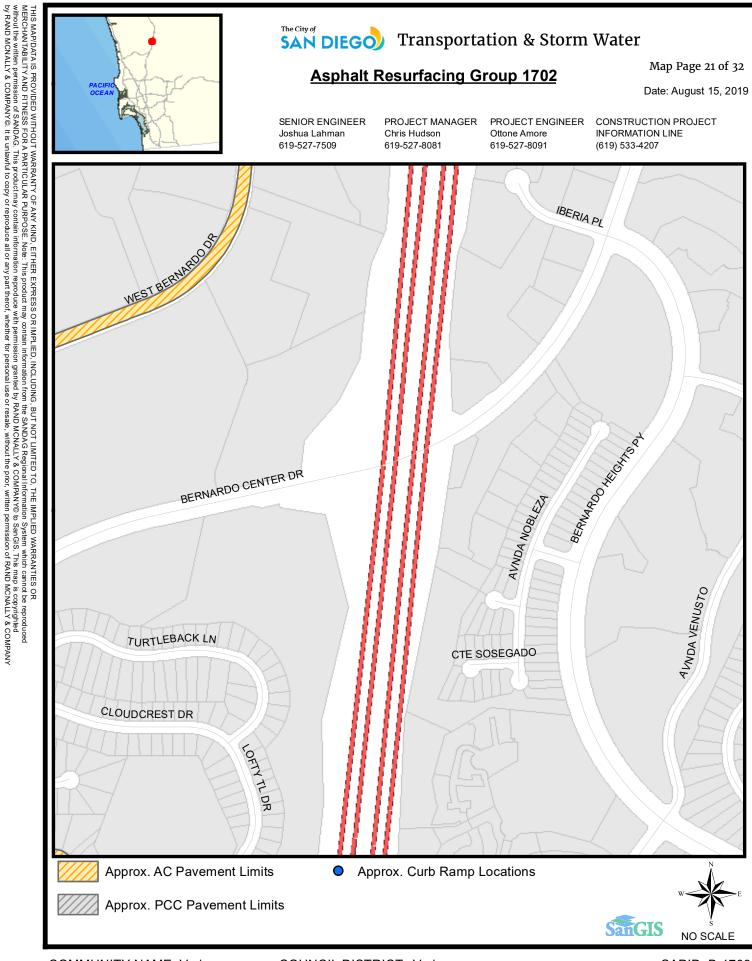
Asphalt Resurfacing Group 1702

Appendix P – Approx Paving Limits Map Book

SAPID: B-17095 178 | Page



Asphalt Resurfacing Group 1702 Appendix P – Approx Paving Limits Map Book SAPID: B-1709 179 | Page

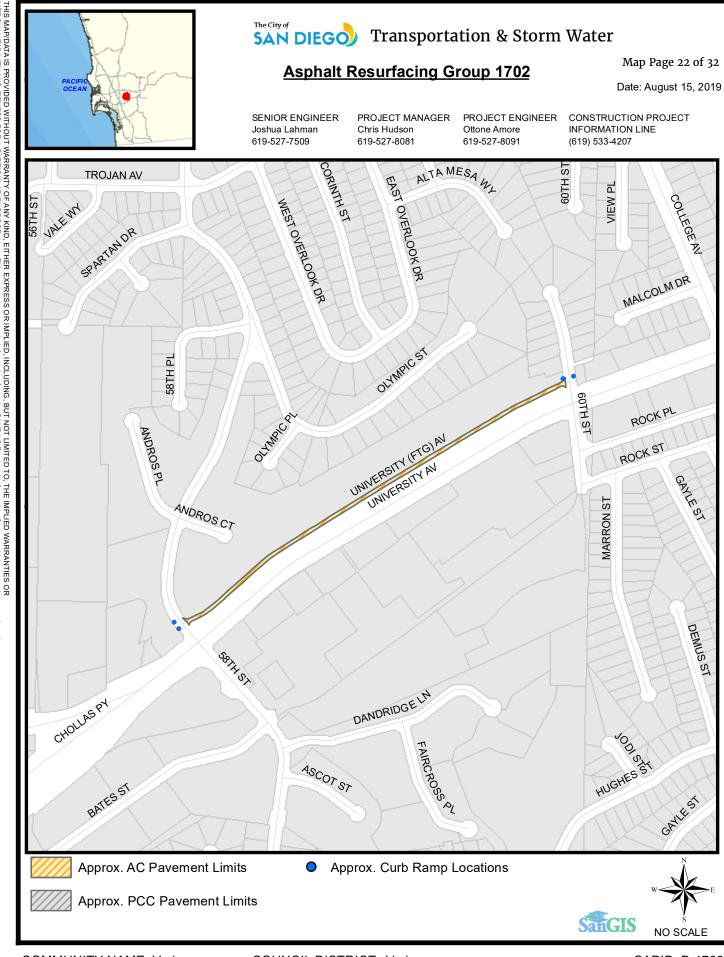


COMMUNITY NAME: Various

COUNCIL DISTRICT: Various

SAPID: B-17095 180 | Page

Asphalt Resurfacing Group 1702 Appendix P – Approx Paving Limits Map Book

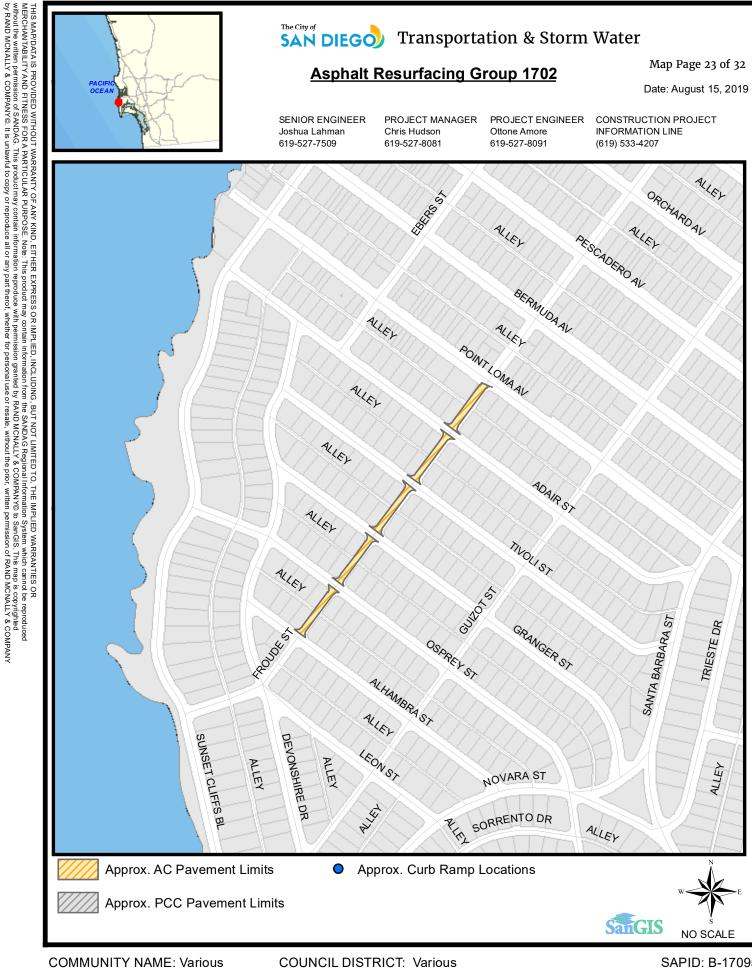


COMMUNITY NAME: Various

COUNCIL DISTRICT: Various

SAPID: B-17095 181 | Page

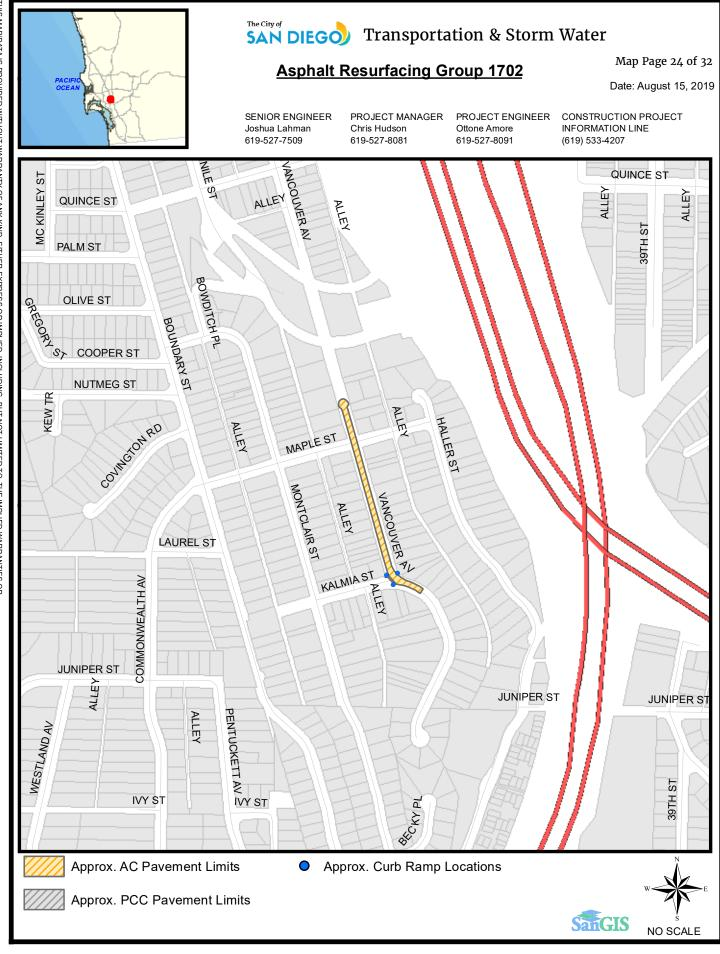
Asphalt Resurfacing Group 1702 Appendix P – Approx Paving Limits Map Book



COMMUNITY NAME: Various Asphalt Resurfacing Group 1702

Appendix P – Approx Paving Limits Map Book

SAPID: B-17095 182 | Page

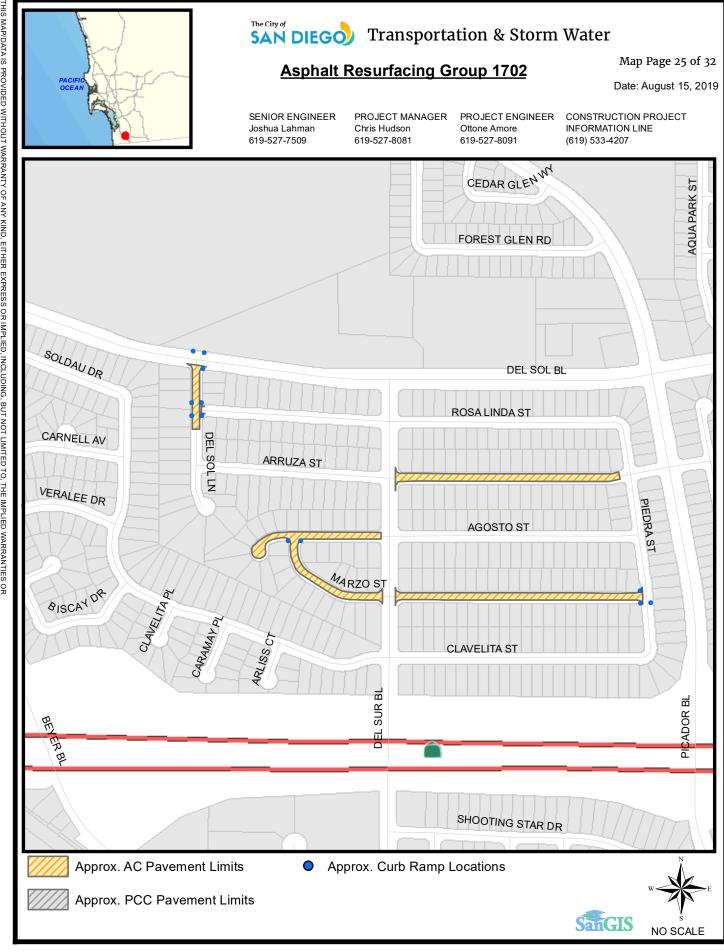


COMMUNITY NAME: Various

COUNCIL DISTRICT: Various

SAPID: B-17095 183 | Page

Asphalt Resurfacing Group 1702 Appendix P – Approx Paving Limits Map Book

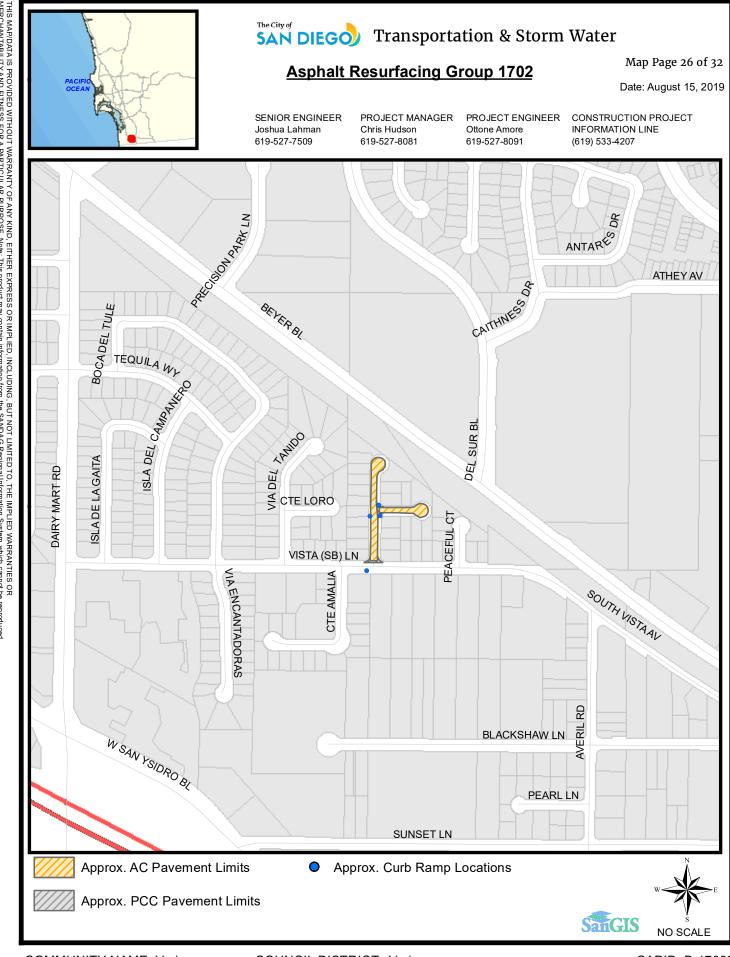


COMMUNITY NAME: Various Asphalt Resurfacing Group 1702

Appendix P - Approx Paving Limits Map Book

COUNCIL DISTRICT: Various

SAPID: B-17095 184 | Page

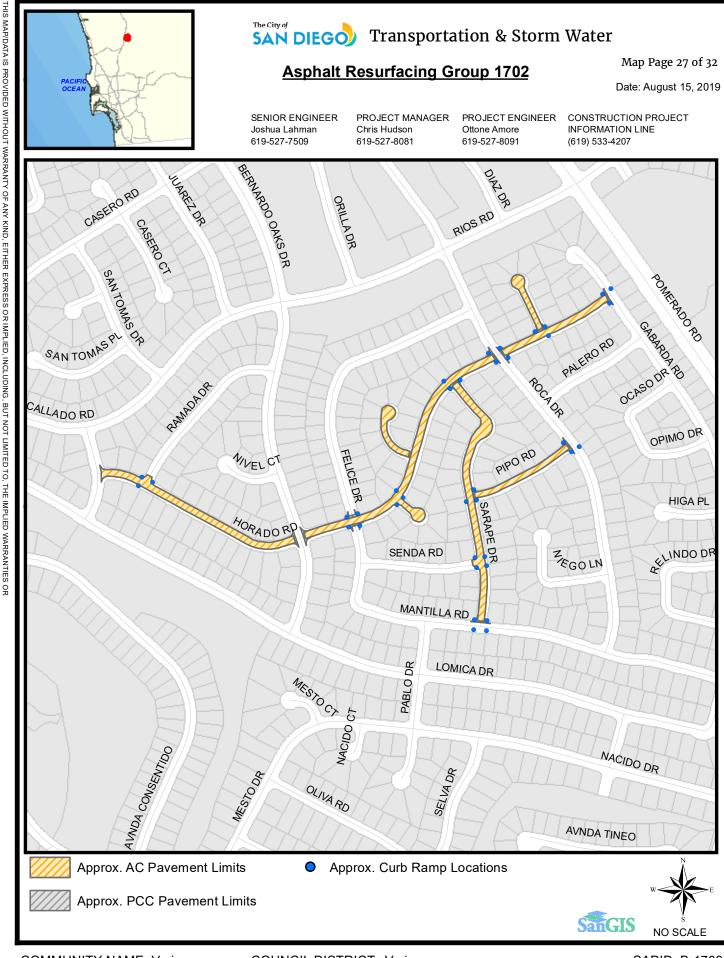


COMMUNITY NAME: Various Asphalt Resurfacing Group 1702

Appendix P – Approx Paving Limits Map Book

COUNCIL DISTRICT: Various

SAPID: B-17095 185 | Page



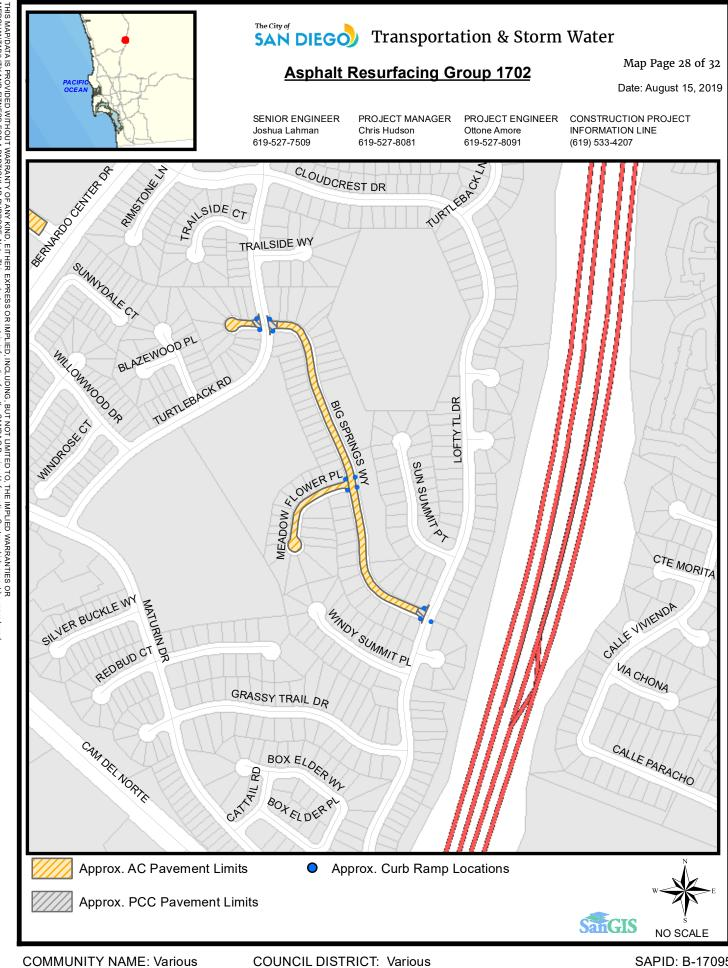
THIS MAP/DATA IS PROVIDED WITHOUT WARRANTY OF ANY KIND, EITHER EXPRESS OR IMPLIED, INCLUDING, BUT NOT LIMITED TO, THE IMPLIED WARRANTIES OR MERCHANTABILITY AND FITNESS FOR A PARTICULAR PURPOSE. Nois: This produced may contain information from the SANDAG Regional Information System withic neanod be reproduced without the written permission of SANDAG. This product may contain information permission granted by RAND MCNALLY & COMPANY® to SAGIS. This map is copylighted by RAND MCNALLY & COMPANY®. It is unlawful to copy or reproduce all or any part therof, whether for personal use or resale, without the prior, written permission of RAND MCNALLY & COMPANY®.

COMMUNITY NAME: Various

COUNCIL DISTRICT: Various

SAPID: B-17095 186 | Page

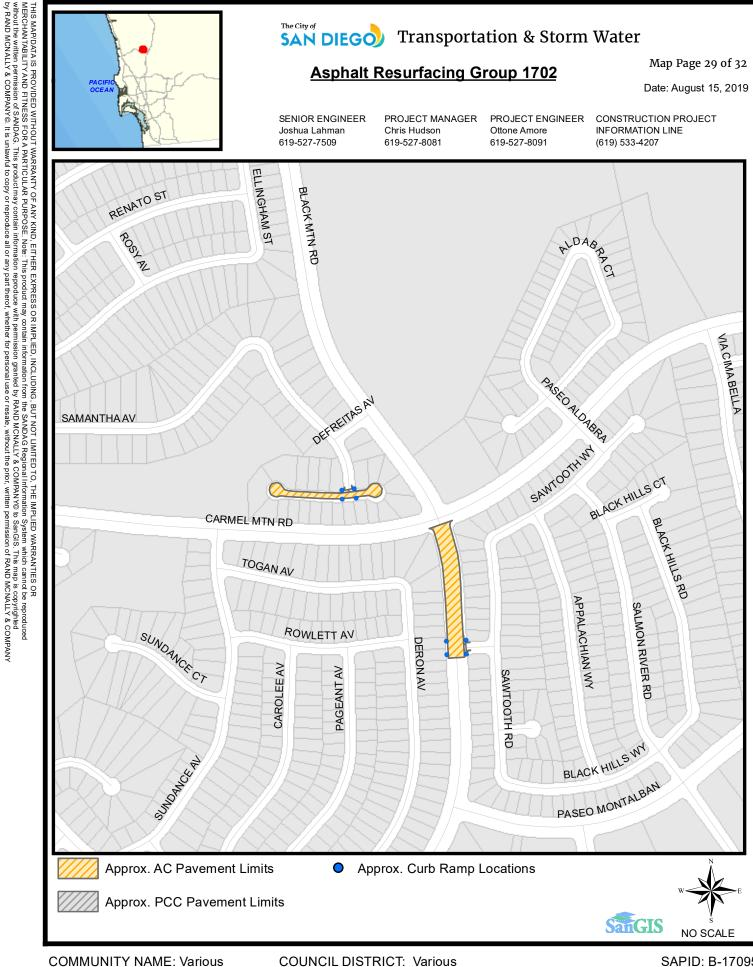
Asphalt Resurfacing Group 1702 Appendix P – Approx Paving Limits Map Book



Asphalt Resurfacing Group 1702 Appendix P – Approx Paving Limits Map Book

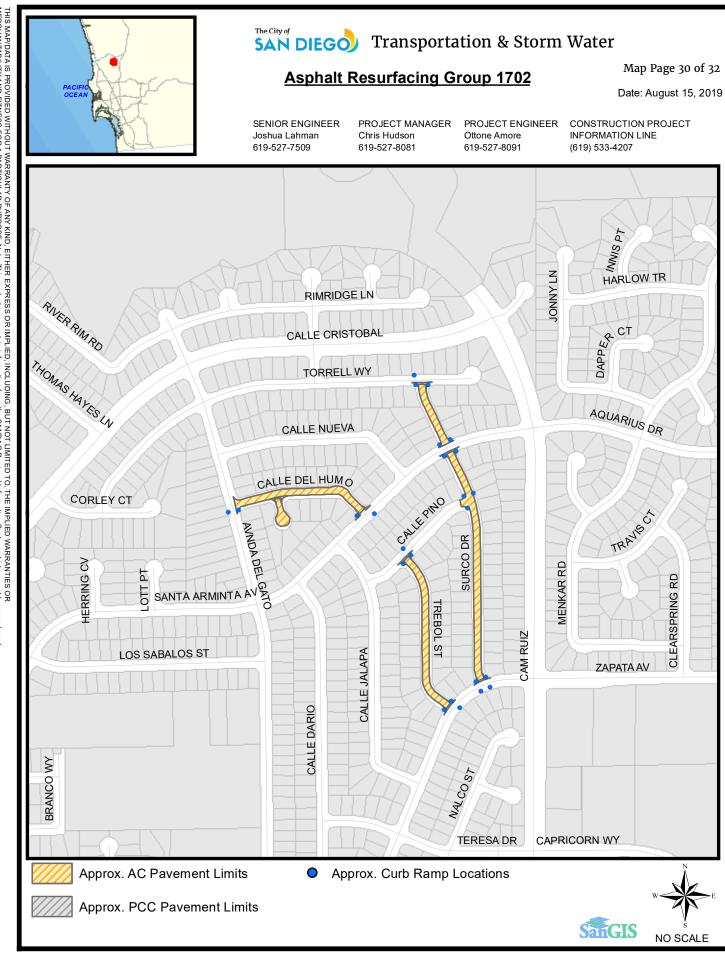
COUNCIL DISTRICT: Various

SAPID: B-17095 187 | Page



COMMUNITY NAME: Various

SAPID: B-17095 188 | Page

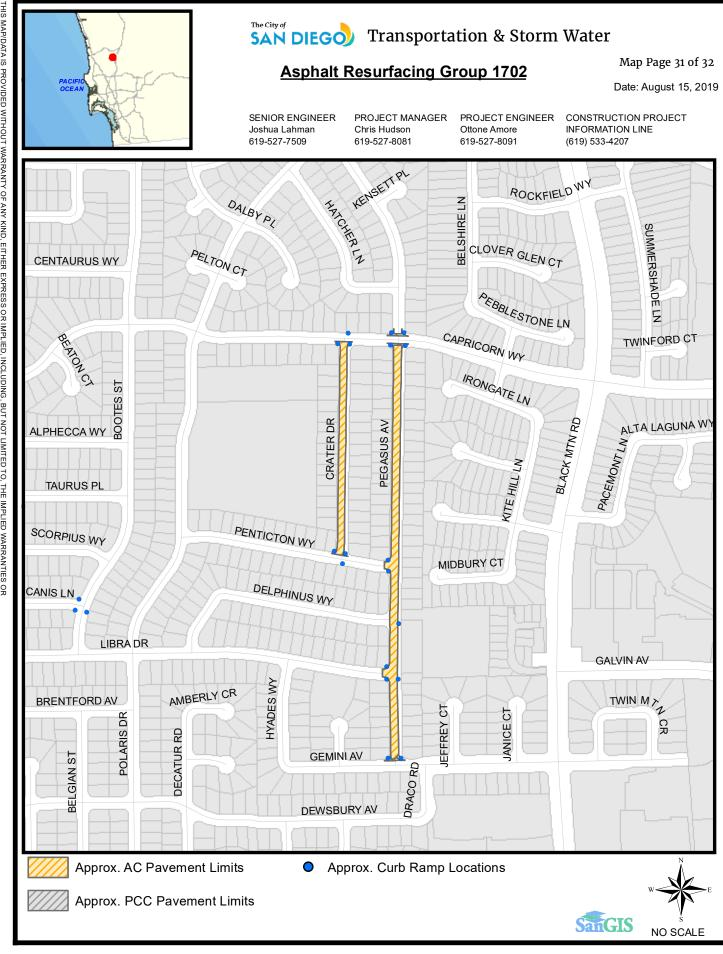


COMMUNITY NAME: Various Asphalt Resurfacing Group 1702

Appendix P - Approx Paving Limits Map Book

COUNCIL DISTRICT: Various

SAPID: B-17095 189 | Page

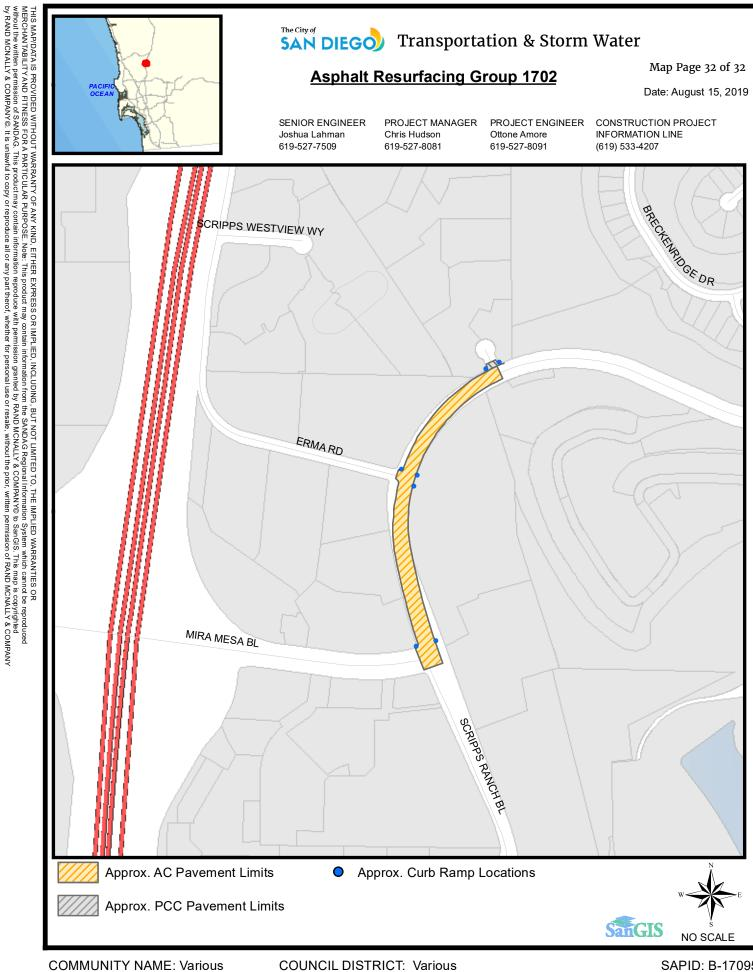


COMMUNITY NAME: Various Asphalt Resurfacing Group 1702

Appendix P - Approx Paving Limits Map Book

COUNCIL DISTRICT: Various

SAPID: B-17095 190 | Page



Asphalt Resurfacing Group 1702 Appendix P – Approx Paving Limits Map Book

COUNCIL DISTRICT: Various

SAPID: B-17095 191 | Page

APPENDIX Q

PAVEMENT CORE SAMPLE RESULTS FOR SELECT STREETS

CITY OF SAN DIEGO

MEMORANDUM

Date: March 15, 2019

To: Christopher Hudson, Associate Engineer – Civil, Street Division

From: Victor Cardenas, Assistant Engineer, Field Division, Materials Testing Laboratory

Subject: Request for Pavement Coring – Asphalt Replacement Group 1702, W.O. No. B-17095

Per your memo requesting coring of the above referenced project dated February 19, 2019. Cores were obtained from the location on the provided maps. The results are as follows:

Sample # Location of sample collected

- #1 Point 4715928 Big Springs Way8' south of north curb
- #2 Point 4811366 Meadow Flower Pl.10' south of north curb
- #3 Point 4911341 Meadow Flower Pl.6' west of east curb
- #4 Point 5011329 Meadow Flower Pl.5' west of east curb
- #5 Point 111421 Avenida Del Gato on Calle Del Humo9' north of south curb
- #6 Point 2 11411 Dedo Pl. 14' north of south curb

Pavement Thickness

1 3/4" of AC Class II Base No pavement fabric located

2" of AC Class II Base No pavement fabric located

2" of AC Class II Base No pavement fabric located

2" of AC Approx. 5" Class II Base No pavement fabric located

3 1/4" of AC Approx. 5 1/2" of CTB No pavement fabric located

4" of AC Class II Base No pavement fabric located

- #7 Point 38210 Calle Del Humo13' south of north curb
- #8 Point 48233 Calle Del Humo15' south of north curb
- #9 Point 1011407 Zapata Dr.9' west of east curb
- #10 Point 11
 8307 Santa Arminta Ave. on Surco Dr.
 12' west of east curb
- #11 Point 128369 Torrell Way13' east of west curb
- #12 Point 511368 Trebol St.14' east of west curb
- #13 Point 611323 Trebol St.14' east of west curb
- #14 Point 711304 Trebol St.10' east of west curb
- #15 Point 811276 Zapata Ave.11' east of west curb

3 3/4" of AC Class II Base No pavement fabric located

4" of AC Class II Base No pavement fabric located

3" of AC Class II Base No pavement fabric located

3" of AC Class II Base No pavement fabric located

3 1/2" of AC Class II Base No pavement fabric located

2 3/4" of AC Approx. 4"of Class II Base No pavement fabric located

2" of AC Class II Base No pavement fabric located

2" of AC Class II Base No pavement fabric located

1 1/2" of AC Approx. 7 1/2" of CTB No pavement fabric located

- #16 Point 911364 Surco Dr.8' east of west curb
- #17 Point 5111191 Crater Dr.14' east of west curb
- #18 Point 5211118 Crater Dr.13' east of west curb
- #19 Point 5311083 Crater Dr.10' west of east curb
- #20 Point 5411195 Pegasus Dr.10 west of east curb
- #21 Point 5511118 Pegasus Dr.13' east of west curb
- #22 Point 5611059 Pegasus Dr.14' west of east curb
- #23 Point 579120 Libra Dr. on Pegasus Ave6' east of west curb
- #24 Point 188605 Frobisher6' north of south curb

3 1/2" of AC Class II Base No pavement fabric located

3" of AC Class II Base No pavement fabric located

3" of AC Class II Base No pavement fabric located

6" of AC Class II Base No pavement fabric located

2 3/4" of AC Class II Base No pavement fabric located

3" of AC Class II Base No pavement fabric located

3" of AC Class II Base No pavement fabric located

7 1/2" of AC Class II Base No pavement liner located

1 1/2" of AC Approx. 5" of Class II Base No pavement fabric located

- #25 Point 198647 Frobisher St.7' north of south curb
- #26 Point 2010505 Frobisher Cr.6' north of south curb
- #27 Point 218707 Frobisher St.11' north of south curb
- #28 Point 22Frobisher St.10' north of south curb
- #29 Point 235448 Jamestown Rd.20' east of west curb
- #30 Point 24 5348 Jamestown Rd. 11' west of east curb
- #31 Point 25 5317 Jamestown Rd. 10' west of east curb
- #32 Point 264521 Jamestown Way7' north of south curb
- #33 Point 275250 Jamestown Ct.6' north of south curb
- #34 Point 285202 Jamestown Rd.10' north of south curb
- #35 Point 295210 Constitution Rd.12' south of north curb

2 1/2" of AC Approx. 6"of Class II Base No pavement fabric located

2 1/2" of AC Class II Base No pavement fabric located

2 1/4" of AC Class II Base No pavement fabric located

2 1/2" of AC Approx. 5 1/2" of Class Base No pavement fabric located

2 1/2" of AC Class II Base No pavement fabric located

2" of AC Class II Base No pavement fabric located

3" of AC Class II Base No pavement fabric located

3" of AC Approx. 4" of Class II Base No pavement fabric located

3 3/4" of AC Class II Base No pavement fabric located

2 3/4" of AC Class II No pavement fabric located

3 3/4" of AC Class II No pavement fabric located

- #36 Point 30 Clairemont Mesa and Kleefeld Ave. 15' north of south curb
- #37 Point 31 Bannock Ave. and Kleefeld Ave. Intersection
- #38 Point 324765 Kleefeld Ave.12' east of west curb
- #39 Point 33Bannock Ave. and Susquehanna Pl.8' north of south curb
- #40 Point 344274 Kleefeld Ave.12' east of west curb
- #41 Point 354404 Samoset Ave8' east of west curb
- #42 Point 364396 Tecumseh Way on Kleefeld Ave7' south of north curb
- #43 Point 374225 Willamette Ave14' north of south curb
- #44 Point 384103 Willamette Ave8' west of east curb
- #45 Point 585054 Triana St.13' south of north curb

2 3/4" of AC Approx. 6" of Class II Base No pavement fabric located

4" of AC Class II Base No pavement fabric located

4" of AC Reddish silty sand No pavement fabric located Probed and was compact

5 3/4" of AC Reddish silty sand No pavement fabric located

2" of AC 5" of PCC Reddish silty sand No pavement fabric located Probed and was compact

2 3/4" of AC Reddish silty sand No pavement fabric located

2" of AC Reddish silty sand No pavement fabric located

4" of AC Reddish silty sand No pavement fabric located

3" of AC Reddish silty sand No pavement fabric located

3 3/4" of AC Class II Base No pavement fabric located

- #46 Point 594685 Derrick Dr.10' north of south curb
- #47 Point 605135 Triana St.15' north of south curb
- #48 Point 615136 Triana St.7' north of south curb
- #49 Point 624702 Triana St.8' north of south curb
- #50 Point 635194 Triana St.7' north of south curb
- #51 Point 17 East Westinghouse St. 10' west of east curb
- #52 Point 161773 East Westinghouse St.11' west of east curb
- #53 Point 151804 East Westinghouse St.13' east of west curb
- #54 Point 14 1857 East Westinghouse St. 7' west of east curb
- #55 Point 131905 East Westinghouse St.6' west of east curb
- #56 Point 393605 Arruza St.7' north of south curb

4" of AC Approx.41/2" of Class II Base No pavement fabric located

3 1/4" of AC Approx. 5" of Class II Base No pavement fabric located

3 1/4" of AC Approx. 5" of Class II Base No pavement fabric located

3" of AC Class II Base No pavement fabric located

3 1/2" of AC Reddish silty sand No pavement fabric located

3/4" of AC 7 3/4" of PCC Reddish silty sand No pavement fabric located

7" of AC Approx. 4"of Class II Base No pavement fabric located

9 1/4" of AC Approx. 4"of Class II Base No pavement fabric located

1" of AC 4 1/2" of PCC Class II Base No pavement fabric located

1 3/4" of AC Class II Base No pavement fabric located

3 1/4" of AC Class II Base No pavement fabric located

- #57 Point 403651 Arruza St.15' north of south curb
- #58 Point 413717 Arruza St.14' north of south curb
- #59 Point 433604 Marzo St.12' south of north curb
- #60 Point 44 3685 Marzo St. 8' south of north curb
- #61 Point 423778 Marzo St.14' north of south curb
- #62 Point 463794 Marzo St.11' south of north curb
- #63 Point 453745 Marzo St.8' south of north curb

3 3/4" of AC Approx. 5 1/2" Class II Base No pavement fabric located

3" of AC Class II Base No pavement fabric located

4" of AC Class II Base No pavement fabric located

5" of AC Class II Base No pavement fabric located

5" of AC Class II Base No pavement fabric located

5 1/4" of AC Class II Base No pavement fabric located

6" of AC Class II Base No pavement fabric located

Should you have any further questions, or if we can be of further assistance please call 858-627-3256.

Victor Cardenas vitor Cardenas

cc: Randy Encinas

ATTACHMENT F

RESERVED

ATTACHMENT G

CONTRACT AGREEMENT

CONTRACT AGREEMENT

CONSTRUCTION CONTRACT

This contract is made and entered into between THE CITY OF SAN DIEGO, a municipal corporation, herein called "City", and, Superior Ready Mix Concrete, L.P. herein called "Contractor" for construction of **Asphalt Resurfacing Group 1702**; Bid No. **K-20-1866-DBB-3**; in the amount of Ten Million Eight Hundred Forty-Four Thousand Seven Hundred Fifteen Dollars and Zero Cents (\$10,844,715.00), which is comprised of the base bid alone.

IN CONSIDERATION of the payments to be made hereunder and the mutual undertakings of the parties hereto, City and Contractor agree as follows:

- 1. The following are incorporated into this contract as though fully set forth herein:
 - (a) The attached Faithful Performance and Payment Bonds.
 - (b) The attached Proposal included in the Bid documents by the Contractor.
 - (c) Reference Standards listed in the Instruction to Bidders and the Supplementary Special Provisions (SSP).
 - (d) That certain documents entitled **Asphalt Resurfacing Group 1702**, on file in the office of the City Clerk Department as Document No. **B-17095**, as well as all matters referenced therein.
- The Contractor shall perform and be bound by all the terms and conditions of this contract and in strict conformity therewith shall perform and complete in a good and workmanlike manner **Asphalt Resurfacing Group 1702**, Bid Number **K-20-1866-DBB-3**, San Diego, California.
- 3. For such performances, the City shall pay to Contractor the amounts set forth at the times and in the manner and with such additions or deductions as are provided for in this contract, and the Contractor shall accept such payment in full satisfaction of all claims incident to such performances.
- 4. No claim or suit whatsoever shall be made or brought by Contractor against any officer, agent, or employee of the City for or on account of anything done or omitted to be done in connection with this contract, nor shall any such officer, agent, or employee be liable hereunder.
- 5. This contract is effective as of the date that the Mayor or designee signs the agreement.

IN WITNESS WHEREOF, this Agreement is signed by the City of San Diego, acting by and through its Mayor or designee, pursuant to Municipal Code §22.3102 authorizing such execution.

THE CITY OF SAN DIEGO

ву_____

Print Name: James Nagelvoort Director Public Works Department

Date: 2/14/2020

Mara W. Elliott, City Attorney

APPROVED AS TO FORM

GERRIT Print Name:

Deputy City Attorney

20 Date

CONTRACTOR

BV

Print Name: Arnold VeldKamp

Secretary Title:___

Date: December 6,2019

City of San Diego License No.: B1982.002304

State Contractor's License No.: 626277

DEPARTMENT OF INDUSTRIAL RELATIONS (DIR) REGISTRATION NUMBER: 1000003711

Asphalt Resurfacing Group 1702 Attachment G – Contract Agreement (Rev. Nov. 2016) 203 | Page

CERTIFICATIONS AND FORMS

The Bidder, by submitting its electronic bid, agrees to and certifies under penalty of perjury under the laws of the State of California, that the certifications, forms and affidavits submitted as part of this bid are true and correct.

BIDDER'S GENERAL INFORMATION

To the City of San Diego:

Pursuant to "Notice Inviting Bids", specifications, and requirements on file with the City Clerk, and subject to all provisions of the Charter and Ordinances of the City of San Diego and applicable laws and regulations of the United States and the State of California, the undersigned hereby proposes to furnish to the City of San Diego, complete at the prices stated herein, the items or services hereinafter mentioned. The undersigned further warrants that this bid is not made in the interest of, or on behalf of, any undisclosed person, partnership, company, association, organization, or corporation; that the bid is genuine and not collusive or sham; that the bidder has not directly or indirectly induced or solicited any other bidder to put in a false or sham bid, and has not directly or indirectly colluded, conspired, connived, or agreed with any bidder or anyone else to put in a sham bid, or that anyone shall refrain from bidding; that the bidder has not in any manner, directly or indirectly, sought by agreement, communication, or conference with anyone to fix the bid price of the bidder or any other bidder, or to fix any overhead, profit, or cost element of the bid price, or of that of any other bidder, or to secure any advantage against the public body awarding the contract of anyone interested in the proposed contract; that all statements contained in the bid are true; and, further, that the bidder has not, directly or indirectly, submitted his or her bid price or any breakdown thereof, or the contents thereof, or divulged information or data relative thereto, or paid, and will not pay, any fee to any corporation, partnership, company, association, organization, bid depository, or to any member or agent thereof to effectuate a collusive or sham bid.

The undersigned bidder(s) further warrants that bidder(s) has thoroughly examined and understands the entire Contract Documents (plans and specifications) and the Bidding Documents therefore, and that by submitting said Bidding Documents as its bid proposal, bidder(s) acknowledges and is bound by the entire Contract Documents, including any addenda issued thereto, as such Contract Documents incorporated by reference in the Bidding Documents.

NON-COLLUSION AFFIDAVIT TO BE EXECUTED BY BIDDER AND SUBMITTED WITH BID UNDER 23 UNITED STATES CODE 112 AND PUBLIC CONTRACT CODE 7106

State of California

County of San Diego

The bidder, being first duly sworn, deposes and says that he or she is authorized by the party making the foregoing bid that the bid is not made in the interest of, or on behalf of, any undisclosed person, partnership, company, association, organization, or corporation; that the bid is genuine and not collusive or sham; that the bidder has not directly or indirectly induced or solicited any other bidder to put in a false or sham bid, and has not directly or indirectly colluded, conspired, connived, or agreed with any bidder or anyone else to put in a sham bid, or that anyone shall refrain from bidding; that the bidder has not in any manner, directly or indirectly, sought by agreement, communication, or conference with anyone to fix the bid price of the bidder or any other bidder, or to fix any overhead, profit, or cost element of the bid price, or of that of any other bidder, or to secure any advantage against the public body awarding the contract of anyone interested in the proposed contract; that all statements contained in the bid are true; and further, that the bidder has not, directly or indirectly, submitted his or her bid price or any breakdown thereof, or the contents thereof, or divulged information or data relative thereto, or paid, and will not pay, any fee to any corporation, partnership, company association, organization, bid depository, or to any member or agent thereof to effectuate a collusive or sham bid.

DRUG-FREE WORKPLACE

I hereby certify that I am familiar with the requirements of San Diego City Council Policy No. 100-17 regarding Drug-Free Workplace as outlined in the WHITEBOOK, Section 5-1.3, "Drug-Free Workplace", of the project specifications, and that;

This company has in place a drug-free workplace program that complies with said policy. I further certify that each subcontract agreement for this project contains language which indicates the subcontractor's agreement to abide by the provisions of subdivisions a) through c) of the policy as outlined.

AMERICANS WITH DISABILITIES ACT (ADA) COMPLIANCE CERTIFICATION

I hereby certify that I am familiar with the requirements of San Diego City Council Policy No. 100-4 regarding the Americans With Disabilities Act (ADA) outlined in the WHITEBOOK, Section 5-1.2, "California Building Code, California Code of Regulations Title 24 and Americans with Disabilities Act", of the project specifications, and that:

This company has in place workplace program that complies with said policy. I further certify that each subcontract agreement for this project contains language which indicates the subcontractor's agreement to abide by the provisions of the policy as outlined.

CONTRACTOR STANDARDS – PLEDGE OF COMPLIANCE

I declare under penalty of perjury that I am authorized to make this certification on behalf of the company submitting this bid/proposal, that as Contractor, I am familiar with the requirements of City of San Diego Municipal Code § 22.3004 regarding Contractor Standards as outlined in the WHITEBOOK, Section 5-1.4, ("Contractor Standards and Pledge of Compliance"), of the project specifications, and that Contractor has complied with those requirements.

I further certify that each of the Contractor's subcontractors has completed a Pledge of Compliance attesting under penalty of perjury of having complied with City of San Diego Municipal Code § 22.3004.

EQUAL BENEFITS ORDINANCE CERTIFICATION

I declare under penalty of perjury that I am familiar with the requirements of and in compliance with the City of San Diego Municipal Code § 22.4300 regarding Equal Benefits Ordinance.

EQUAL PAY ORDINANCE CERTIFICATION

Contractor shall comply with the Equal Pay Ordinance (EPO) codified in the San Diego Municipal Code (SDMC) at section 22.4801 through 22.4809, unless compliance is not required based on an exception listed in SDMC section 22.4804.

Contractor shall require all of its subcontractors to certify compliance with the EPO in their written subcontracts.

Contractor must post a notice informing its employees of their rights under the EPO in the workplace or job site.

By signing this Contract with the City of San Diego, Contractor acknowledges the EPO requirements and pledges ongoing compliance with the requirements of SDMC Division 48, section 22.4801 et seq., throughout the duration of this Contract.

AFFIDAVIT OF DISPOSAL

(To be submitted upon completion of Construction pursuant to the contracts Certificate of Completion)

WHEREAS, on the _____ DAY OF _____, 2____ the undersigned entered into and executed a contract with the City of San Diego, a municipal corporation, for:

Asphalt Resurfacing Group 1702

(Project Title)

as particularly described in said contract and identified as Bid No. **K-20-1866-DBB-3**; SAP No. (WBS/IO/CC) **B-17095**; and **WHEREAS**, the specification of said contract requires the Contractor to affirm that "all brush, trash, debris, and surplus materials resulting from this project have been disposed of in a legal manner"; and **WHEREAS**, said contract has been completed and all surplus materials disposed of:

NOW, THEREFORE, in consideration of the final payment by the City of San Diego to said Contractor under the terms of said contract, the undersigned Contractor, does hereby affirm that all surplus materials as described in said contract have been disposed of at the following location(s)

and that they have been disposed of according to all applicable laws and regulations.

Dated this ______ DAY OF ______, _____,

Ву:_____

Contractor

ATTEST:

State of _____ County of _____

On this______ DAY OF _____, 2____, before the undersigned, a Notary Public in and for said County and State, duly commissioned and sworn, personally appeared______ known to me to be the ______ Contractor named in the foregoing Release, and

whose name is subscribed thereto, and acknowledged to me that said Contractor executed the said Release.

Notary Public in and for said County and State

LIST OF SUBCONTRACTORS

*** PROVIDED FOR ILLUSTRATIVE PURPOSES ONLY *** TO BE SUBMITTED IN ELECTRONIC FORMAT ONL Y*** SEE INSTRUCTIONS TO BIDDERS, FOR FURTHER INFORMATION

In accordance with the requirements of the "Subletting and Subcontracting Fair Practices Act", Section 4100, of the California Public Contract Code (PCC), the Bidder is to list below the name, address and license number of each Subcontractor who will perform work, labor, render services or specially fabricate and install a portion [type] of the work or improvement, in an amount of or in excess of 0.5% of the Contractor's total Bid. Failure to comply with this requirement may result in the Bid being rejected as non-responsive. The Contractor is to list only one Subcontractor for each portion of the Work. The Bidder's attention is directed to the Special Provisions - Section 3-2, "SELF-PERFORMANCE", which stipulates the percentage of the Work to be performed with the Bidder's own forces. The Bidder is to also list all SLBE, ELBE, DBE, DVBE, MBE, WBE, OBE, SDB, WoSB, HUBZone, and SDVOSB Subcontractors for which the Bidders are seeking recognition towards achieving any mandatory, voluntary, or both subcontracting participation percentages.

NAME, ADDRESS AND TELEPHONE NUMBER CONSTRUCTOR OF SUBCONTRACTOR OR DESIGNER	SUBCONTRACTOR LICENSE NUMBER	TYPE OF WORK	DOLLAR VALUE OF SUBCONTRACT	MBE, WBE, DBE, DVBE, OBE, ELBE, SLBE, SDB, WoSB, HUBZone, OR SDVOSB®	WHERE CERTIFIED@	CHECK IF JOINT VENTURE PARTNERSHIP
Name:						
Address:						
City:						
State:						
Zip:						
Phone:						
Email:						
Name:						
Address:						
City:						
State:						
Zip: Phone:						
Email:						
Effidit.						
O As appropriate, Bidder shall identify Subcontractor as one of the following and shall include a valid proof of certification (except for OBE, SLBE and ELBE):						
Certified Minority Business Enterprise	0	Certified Woman Business Enterprise		•	WBE	
Certified Disadvantaged Business Enterprise	DBE	Certified Disabled Veteran Business Enterprise		Enterprise	DVBE	
Other Business Enterprise	OBE	Certified Emerging Local Business Enterprise		nterprise	ELBE	
Certified Small Local Business Enterprise	SLBE	Small Disadvantaged Business			SDB	
Woman-Owned Small Business	WoSB	HUBZone Business			HUBZone	
Service-Disabled Veteran Owned Small Business	SDVOSB					
② As appropriate, Bidder shall indicate if Subcontractor is certified	-					
City of San Diego		State of California Department of Transportation			CALTRA	NS
California Public Utilities Commission	CPUC					
State of California's Department of General Services		City of Los Angeles			LA	
State of California	CA	U.S. Small Busir	ness Administration		S	BA

The Bidder will not receive any subcontracting participation percentages if the Bidder fails to submit the required proof of certification.

NAMED EQUIPMENT/MATERIAL SUPPLIER LIST

*** PROVIDED FOR ILLUSTRATIVE PURPOSES ONLY *** TO BE SUBMITTED IN ELECTRONIC FORMAT ONLY *** SEE INSTRUCTIONS TO BIDDERS FOR FURTHER INFORMATION

NAI	ME, ADDRESS AND TELEPHONE NUMBER OF VENDOR/SUPPLIER	MATERIALS OR SUPPLIES	DOLLAR VALUE OF MATERIAL OR SUPPLIES	SUPPLIER (Yes/No)	MANUFACTURER (Yes/No)	MBE, WBE, DBE, DVBE, OBE, ELBE, SLBE, SDB, WoSB, HUBZone, OR SDVOSB①	WHERE CERTIFIED®
Nam	le:						
Addı	ress:						
City:							
	2:						
Zip:_							
Phor	ne:						
Ema	il:						
Nam	le:						
Addı	ress:						
	2:						
	ne:						
Ema	il:						
0	As appropriate, Bidder shall identify Vendor/	Supplier as one of the follo	wing and shall include	e a valid proof o	f certification (except f	or OBE,SLBE and ELBE):	I
	Certified Minority Business Enterprise	MB			iness Enterprise		WBE
	Certified Disadvantaged Business Enterpri				teran Business Enterpr		DVBE
	Other Business Enterprise	OB			ocal Business Enterpris	e	ELBE
	Certified Small Local Business Enterprise	SLB		Disadvantaged	Business		SDB
	Woman-Owned Small Business	Wo		one Business		HUI	BZone
	Service-Disabled Veteran Owned Small Bu		/OSB				
2	As appropriate, Bidder shall indicate if Vendo			c = 11 c + =	-		
	City of San Diego	CITY		ot California De	partment of Transport	cation CAL	FRANS
	California Public Utilities Commission	CPL	-				
	State of California's Department of Genera		,	f Los Angeles	1		LA
	State of California	CA	U.S. S	mall Business A	dministration		SBA

The Bidder will not receive any subcontracting participation percentages if the Bidder fails to submit the required proof of certification.

ELECTRONICALLY SUBMITTED FORMS

THE FOLLOWING FORMS MUST BE SUBMITTED IN PDF FORMAT WITH BID SUBMISSION

The following forms are to be completed by the bidder and submitted (uploaded) electronically with the bid in PlanetBids.

- A. BID BOND See Instructions to Bidders, Bidders Guarantee of Good Faith (Bid Security) for further instructions
- **B. CONTRACTOR'S CERTIFICATION OF PENDING ACTIONS**
- C. MANDATORY DISCLOSURE OF BUSINESS INTERESTS FORM
- D. DEBARMENT AND SUSPENSION CERTIFICATION

Bids will not be accepted until ALL the above-named forms are submitted as part of the bid submittal

BID BOND

See Instructions to Bidders, Bidder Guarantee of Good Faith (Bid Security)

KNOW ALL MEN BY THESE PRESENTS,

 Superior Ready Mix Concrete, L.P. dba
 Nationwide Mutual Insurance Company

 That
 SRM Contracting & Paving
 as Principal, and

 Surety, are held and firmly bound unto The City of San Diego hereinafter called "OWNER," in the sum of 10% OF THE TOTAL BID AMOUNT for the payment of which sum, well and truly to be made, we bind ourselves, our heirs, executors, administrators, successors, and assigns, jointly and severally, firmly by these presents.

WHEREAS, said Principal has submitted a Bid to said OWNER to perform the WORK required under the bidding schedule(s) of the OWNER's Contract Documents entitled

Asphalt Resurfacing Group 1702

NOW THEREFORE, if said Principal is awarded a contract by said OWNER and, within the time and in the manner required in the "Notice Inviting Bids" enters into a written Agreement on the form of agreement bound with said Contract Documents, furnishes the required certificates of insurance, and furnishes the required Performance Bond and Payment Bond, then this obligation shall be null and void, otherwise it shall remain in full force and effect. In the event suit is brought upon this bond by said OWNER and OWNER prevails, said Surety shall pay all costs incurred by said OWNER in such suit, including a reasonable attorney's fee to be fixed by the court.

SIGNED AND SEALED, this	day of, 20_19
Superior Ready Mix Concrete, L.P. dba SRM Contracting & Paving(SEAL)	Nationwide Mutual Insurance Company (SEAL)
(Principal)	(Surety)
By: Arnold VeldKamp, Secretary	By: (Signature) Stephen G. Sanker, Attorney-in-Fact
(SEAL AND NOTARIAL ACKNOWLEDGEMENT OF SI	URETY)

See Attached for Notary Acknowledgment

A notary public or other officer completing this certificate verifies only the identity of the individual who signed the document to which this certificate is attached, and not the truthfulness, accuracy, or validity of that document.

ACKNOWLEDGMENT

State of California County of San Diego

On <u>October 14, 2019</u> before me, <u>Josh Brandon Severson</u>, Notary Public, personally appeared <u>Stephen G. Sanker</u> who proved to me on the basis of satisfactory evidence to be the person(s) whose name(s) is/are subscribed to the within instrument and acknowledged to me that he/she/they executed the same in his/her/their authorized capacity(ies), and that by his/her/their signature(s) on the instrument the person(s) or the entity upon behalf of which the person(s) acted, executed the instrument.

I certify under PENALTY OF PERJURY under the laws of the State of California that the foregoing paragraph is true and correct.



WITNESS my hand and official seal.

Power of Attorney

KNOW ALL MEN BY THESE PRESENTS THAT:

Nationwide Mutual Insurance Company, an Ohio corporation

hereinafter referred to severally as the "Company" and collectively as "the Companies" does hereby make, constitute and appoint:

Jill DeRobertis Josh Severson Stephen G. Sanker La Mesa, CA

each in their individual capacity, its true and lawful attorney-in-fact, with full power and authority to sign, seal, and execute on its behalf any and all bonds and undertakings, and other obligatory instruments of similar nature, in penalties not exceeding the sum of

Ten Million and 00/100

\$10.000.000

and to bind the Company thereby, as fully and to the same extent as if such instruments were signed by the duly authorized officers of the Company; and all acts of said Attorney pursuant to the authority given are hereby ratified and confirmed.

This power of attorney is made and executed pursuant to and by authority of the following resolution duly adopted by the board of directors of the Company:

"RESOLVED, that the president, or any vice president be, and each hereby is, authorized and empowered to appoint attorneys-in-fact of the Company, and to authorize them to execute and deliver on behalf of the Company any and all bonds, forms, applications, memorandums, undertakings, recognizances, transfers, contracts of indemnity, policies, contracts guaranteeing the fidelity of persons holding positions of public or private trust, and other writings obligatory in nature that the business of the Company may require; and to modify or revoke, with or without cause, any such appointment or authority; provided, however, that the authority granted hereby shall in no way limit the authority of other duly authorized agents to sign and countersign any of said documents on behalf of the Company.

"RESOLVED FURTHER, that such attorneys-in-fact shall have full power and authority to execute and deliver any and all such documents and to bind the Company subject to the terms and limitations of the power of attorney issued to them, and to affix the seal of the Company thereto; provided, however, that said seal shall not be necessary for the validity of any such documents."

This power of attorney is signed and sealed under and by the following bylaws duly adopted by the board of directors of the Company.

Execution of Instruments. Any vice president, any assistant secretary or any assistant treasurer shall have the power and authority to sign or attest all approved documents, instruments, contracts, or other papers in connection with the operation of the business of the company in addition to the chairman of the board, the chief executive officer, president, treasurer or secretary; provided, however, the signature of any of them may be printed, engraved, or stamped on any approved document, contract, instrument, or other papers of the Company.

IN WITNESS WHEREOF, the Company has caused this instrument to be sealed and duly attested by the signature of its officer the 27th day of February, 2019.

Antonio C. Albanese, Vice President of Nationwide Mutual Insurance Company

ACKNOWLEDGMENT



STATE OF NEW YORK, COUNTY OF NEW YORK: ss

On this 27th day of February, 2019, before me came the above-named officer for the Company aforesaid, to me personally known to be the officer described in and who executed the preceding instrument, and he acknowledged the execution of the same, and being by me duly sworn, deposes and says, that he is the officer of the Company aforesaid, that the seal affixed hereto is the corporate seal of said Company, and the said corporate seal and his signature were duly affixed and subscribed to said instrument by the authority and direction of said Company.

Suzanne C. Delio Notary Public, State of New York No. 02DE6126649 Qualified in Westchester County Commission Expires September 16, 2021

Sugann C. Kleliv Notary Public My Commission Expires eptember 16, 2021

CERTIFICATE

I, Laura B. Guy, Assistant Secretary of the Company, do hereby certify that the foregoing is a full, true and correct copy of the original power of attorney issued by the Company; that the resolution included therein is a true and correct transcript from the minutes of the meetings of the boards of directors and the same has not been revoked or amended in any manner; that said Antonio C. Albanese was on the date of the execution of the foregoing power of attorney the duly elected officer of the Company, and the corporate seal and his signature as officer were duly affixed and subscribed to the said instrument by the authority of said board of directors; and the foregoing power of attorney is still in full force and effect.

IN WITNESS WHEREOF, I have hereunto subscribed my name as Assistant Secretary, and affixed the corporate seal of said Company this ____14th ___ day of October 2019

Kaura B. Gry Assistant Secretary

ALL-	PURPOSE	
CERTIFICATE OF	ACKNOWL	EDGMENT

and the second second second second second second second second second second second second second second secon

A notary public or other officer completing this certificate verifies only the identity of the individual who signed the document to which this certificate is attached, and not the truthfulness, accuracy, or validity of that document.

State of California	•)
County of San	Diego)

Linda LaCrotx Notary Public

(Here insert name and title of the officer)

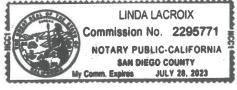
personally appeared

Arnold Veld Kamp

On 10/30/19 before me,____

who proved to me on the basis of satisfactory evidence to be the person(s) whose name(s) is/are subscribed to the within instrument and acknowledged to me that he/she/they executed the same in his/her/their authorized capacity(ies), and that by his/her/their signature(s) on the instrument the person(s), or the entity upon behalf of which the person(s) acted, executed the instrument. I certify under PENALTY OF PERJURY under the laws of the State of California that the foregoing paragraph is true and correct.

WITNESS my hand and official seal.



Signature of Notary Public

ADDITIONAL OPTIONAL INFORMATION

Title or description of a	ttached document)
Title or description of a	ttached document continued)
Number of Pages	Document Date

INSTRUCTIONS

 State and County information must be the State and County where the document signer(s) personally appeared before the notary public for acknowledgment.

(Seal)

- Date of notarization must be the date that the signer(s) personally appeared which must also be the same date the acknowledgment is completed.
- The notary public must print his or her name as it appears within his or her commission followed by a comma and then your title (notary public).
- Print the name(s) of document signer(s) who personally appear at the time of notarization.
- Indicate the correct singular or plural forms by crossing off incorrect forms (i.e.)he/she/they, is /are) or circling the correct forms. Failure to correctly indicate this information may lead to rejection of document recording.
- The notary seal impression must be clear and photographically reproducible.
- Impression must not cover text or lines. If seal impression smudges, re-seal if a sufficient area permits, otherwise complete a different acknowledgment form.
- Signature of the notary public must match the signature on file with the office of the county clerk.
- Additional information is not required but could help to ensure this acknowledgment is not misused or attached to a different document.
- Securely attach this document to the signed document with a staple.

2015 Version WWW NotaryClasses com 800-873-9865

CONTRACTOR'S CERTIFICATION OF PENDING ACTIONS

As part of its bid or proposal (Non-Price Proposal in the case of Design-Build contracts), the Bidder shall provide to the City a list of all instances within the past 10 years where a complaint was filed or pending against the Bidder in a legal or administrative proceeding alleging that Bidder discriminated against its employees, subcontractors, vendors or suppliers, and a description of the status or resolution of that complaint, including any remedial action taken.

CHECK ONE BOX ONLY.

X

The undersigned certifies that within the past 10 years the Bidder has NOT been the subject of a complaint or pending action in a legal administrative proceeding alleging that Bidder discriminated against its employees, subcontractors, vendors or suppliers.

The undersigned certifies that within the past 10 years the Bidder has been the subject of a complaint or pending action in a legal administrative proceeding alleging that Bidder discriminated against its employees, subcontractors, vendors or suppliers. A description of the status or resolution of that complaint, including any remedial action taken and the applicable dates is as follows:

DATE OF CLAIM	Location	DESCRIPTION OF CLAIM	LITIGATION (Y/N)	STATUS	RESOLUTION/REMEDIAL ACTION TAKEN

SRM Contracting and Paving Contractor Name: Title <u>Secretary</u> Arnold Velakamp **Certified By** Name Signature

USE ADDITIONAL FORMS AS NECESSARY

ALL-PURP CERTIFICATE OF ACK	
A notary public or other officer completing this certificate verifies only the identity of the individual who signed the document to which this certificate is attached, and not the truthfulness, accuracy, or validity of that document.	
State of California	
County of San Duesd)	
On $\frac{10}{30}$ before me,	Linda LaCrotx Notary Public
	(Here insert name and title of the officer)
Arnald Veldkamp	

who proved to me on the basis of satisfactory evidence to be the person(s) whose name(s) is/are subscribed to the within instrument and acknowledged to me that he/she/they executed the same in his/her/their authorized capacity(ies), and that by his/her/their signature(s) on the instrument the person(s), or the entity upon behalf of which the person(s) acted, executed the instrument. I certify under PENALTY OF PERJURY under the laws of the State of California that the foregoing paragraph is true and correct.

WITNESS my hand and official seal.

LINDA LACROIX Commission No. 2295771 NOTARY PUBLIC-CALIFORNIA SAN DIEGO COUNTY My Comm. Expires JULY 28, 2023 (Seal)

INSTRUCTIONS

NATURAL DESIGNATION OF THE REAL PROPERTY OF THE REAL PROPERTY OF

Signature of Notary Public

ADDITIONAL OPTIONAL INFORMATION

DESCRIPTION OF THE ATTACHED DOCUMENT	 State and County information must be the State and County where the document signer(s) personally appeared before the notary public for acknowledgment. Date of notarization must be the date that the signer(s) personally appeared which must also be the same date the acknowledgment is completed. The notary public must print his or her name as it appears within his or her commission followed by a comma and then your title (notary public). Print the name(s) of document signer(s) who personally appear at the time of notarization.
(Title or description of attached document)	 Indicate the correct singular or plural forms by crossing off incorrect forms (i.e.)he/she/they, is /are) or circling the correct forms. Failure to correctly indicate
(Title or description of attached document continued)	 this information may lead to rejection of document recording. The notary seal impression must be clear and photographically reproducible. Impression must not cover text or lines. If seal impression smudges, re-seal if a sufficient area permits, otherwise complete a different acknowledgment form.
Number of Pages Document Date	 Signature of the notary public must match the signature on file with the office of the county clerk. Additional information is not required but could help to ensure this acknowledgment is not misused or attached to a different document. Securely attach this document to the signed document with a staple.

Mandatory Disclosure of Business Interests Form

BIDDER/PROPOSER INFORMATION Superior Ready Mix Concrete, LP, dba St	RM Contractin	g and Paving
Legal Name	DBA `	
7192 Mission Gorge Road, San Diego	, CA	92120
Street Address , City	State	Zip
Street Address Arnold Veldkamp, Secretary 760-74	5-0556 -	160-740-9554
Contact Person, Title / Phone	Fax	

Provide the name, identity, and precise nature of the interest* of all persons who are directly or indirectly involved** in this proposed transaction (SDMC § 21.0103).

- * The precise nature of the interest includes:
- the percentage ownership interest in a party to the transaction,
- the percentage ownership interest in any firm, corporation, or partnership that will receive funds from the transaction,
- the value of any financial interest in the transaction,
- any contingent interest in the transaction and the value of such interest should the contingency be satisfied, and
- any philanthropic, scientific, artistic, or property interest in the transaction.

** Directly or indirectly involved means pursuing the transaction by:

- communicating or negotiating with City officers or employees,
- submitting or preparing applications, bids, proposals or other documents for purposes of contracting with the City, or
- directing or supervising the actions of persons engaged in the above activity.

Name	Title/Position		
City and State of Residence	Employer (if different than Bidder/Proposer)		
Interest in the transaction			
Name	Title/Position		
City and State of Residence	Employer (if different than Bidder/Proposer)		
Interest in the transaction	*see attachment		

* Use Additional Pages if Necessary *

Under penalty of perjury under the laws of the State of California, I certify that I am responsible for the completeness and accuracy of the responses contained herein, and that all information provided is true, full and complete to the best of my knowledge and belief. I agree to provide written notice to the Mayor or Designee within five (5) business days if, at any time, I learn that any portion of this Mandatory Disclosure of Business Interests Form requires an updated response. Failure to timely provide the Mayor or Designee with written notice is grounds for Contract termination.

Arnold Veldkamp, Secretary	aller	10/30/19
Print Name, Title	Signature	Date

Failure to sign and submit this form with the bid/proposal shall make the bid/proposal non-responsive. In the case of an informal solicitation, the contract will not be awarded unless a signed and completed Mandatory Disclosure of Business Interests Form is submitted.

	RPOSE CKNOWLEDGMENT
A notary public or other officer completing this certificate verifies only the identity of the individual who signed the document to which this certificate is attached, and not the truthfulness, accuracy, or validity of that document.	
State of California)	
County of <u>San Diego</u>)	Linda LaCrotx Notary Public
On	(Here insert name and title of the officer)
personally appeared	
arnold Veldk	hup
he/she/they executed the same in his/her/the his/her/their signature(s) on the instrument the which the person(s) acted, executed the inst PERJURY under the laws of the State of Ca and correct. WITNESS my hand and official seal.	he person(s), or the entity upon behalf of trument. I certify under PENALTY OF lifornia that the foregoing paragraph is true LINDA LACROIX Commission No. 2295771 NOTARY PUBLIC-CALIFORNIA
And halion	SAN DIEGO COUNTY My Comm. Expires JULY 28, 2023
Signature of Notary Public	(Seal)
ADDITIONAL OPTIONAL INFORMATION	INSTRUCTIONS
DESCRIPTION OF THE ATTACHED DOCUMENT	 State and County information must be the State and County where the document signer(s) personally appeared before the notary public for acknowledgment. Date of notarization must be the date that the signer(s) personally appeared which must also be the same date the acknowledgment is completed. The notary public must print his or her name as it appears within his or her commission followed by a comma and then your title (notary public). Print the name(s) of document signer(s) who personally appear at the time of
(Title or description of attached document)	notarization. • Indicate the correct singular or plural forms by crossing off incorrect forms
(Title or description of attached document continued)	 (i.e.)he/she/they, is /are) or circling the correct forms. Failure to correctly indicate this information may lead to rejection of document recording. The notary seal impression must be clear and photographically reproducible. Impression must not cover text or lines. If seal impression smudges, re-seal if a
Number of Pages Document Date	 Impression must not cover text or lines. It sear impression smudges, re-sear if a sufficient area permits, otherwise complete a different acknowledgment form. Signature of the notary public must match the signature on file with the office of the county clerk. Additional information is not required but could help to ensure this

Securely attach this document to the signed document with a staple. .

- 1. SE SE A-0777, MOT

RESIDENT STREET

2015 Version www.NotaryClasses.com 800-873-9865

COLUMN STORY

CONTRACTING & PAVING

SRM

LIC. # 626277-A

SUPERIOR READY MIX CONCRETE, L. P. DBA ~ SRM CONTRACTING & PAVING A California Limited Partnership 1508 W. Mission Road Escondido, CA 92029

General Partner:

J. BROUWER INVESTMENTS, INC., A California Corporation Jacob Brouwer, President Garret Brouwer, Vice President Arnold Veldkamp, Secretary Brent Cooper, V. P. Address: 1508 W. Mission Road, Escondido, CA 92029

Limited Partner:

JBCHC LIMITED PARTNERSHIP, A California Limited Partnership Jacob Brouwer, General Partner Address: 1508 W. Mission Road, Escondido, CA 92029

Attachment to Mandatory Disclosure of Business Interests Form Superior Ready Mix Concrete L.P. dba SRM Contracting & Paving

The following persons own a 14.29% interest in Superior Ready Mix Concrete L.P.:

Jacob Brouwer, 121 Freesia Glen, Escondido, CA 92026

Joanne Cooper, 10590 Coyote Hill Glen, Escondido, CA 92026

Theresa Veldkamp, 10510 Coyote Hill Glen, Escondido, CA 92026

Garret Brouwer, 1643 Rincon Avenue, Escondido, CA 92026

Doreen Broek, 1738 Rincon Avenue, Escondido, CA 92026

Richard Brouwer, 28751 Rolling Rock Road, Escondido, CA 92026

Chris Brouwer, 1590 N. Ash Street, Escondido, CA 92027

In addition, the following persons are employed by Superior Ready Mix and may be pursuing the proposed transaction by communicating or negotiating with City officers or employees, submitting or preparing applications, bids, proposals, or other documents for purposes of contracting with the City, or directing or supervising the actions of persons engaged in such activity:

Clinton LaRue, 5700 Baltimore Drive Unit 119, La Mesa, CA 91942

Jim Warner, 10708 Valor Place, Santee, CA 92071

DEBARMENT AND SUSPENSION CERTIFICATION

EFFECT OF DEBARMENT OR SUSPENSION

To promote integrity in the City's contracting processes and to protect the public interest, the City shall only enter into contracts with responsible bidders and contractors. In accordance with San Diego Municipal Code §22.0814 (a): *Bidders* and *contractors* who have been *debarred* or *suspended* are excluded from submitting bids, submitting responses to requests for proposal or qualifications, receiving *contract* awards, executing *contracts*, participating as a *subcontractor*, employee, agent or representative of another *person* contracting with the City.

As part of its bid or proposal (Non-Price Proposal in the case of Design-Build contracts), the Bidder shall provide to the City a list of Names of the Principal Individual owner(s)

The names of all persons interested in the foregoing proposal as Principals are as follows: * See attachment

NAME	TITLE
J. Brouwer Investments, Inc.	General Partner
JBCHC Limited Partnership	Limited Partner
JBCHC Limited Partnership	Limited Partner

IMPORTANT NOTICE: If Bidder or other interested person is a corporation, state secretary, treasurer, and manager thereof; if a co-partnership, state true name of firm, also names of all individual co-partners composing firm; if Bidder or other interested person is an individual, state first and last names in full.

The Bidder, under penalty of perjury, certifies that, except as noted below, he/she or any person associated therewith in the capacity of owner, partner, director, officer, manager:

- Is not currently under suspension, debarment, voluntary exclusion, or determination of ineligibility by any Federal, State or local agency;
- has not been suspended, debarred, voluntarily excluded or determined ineligible by any Federal, State or local agency within the past 3 years;
- does not have a proposed debarment pending; and
- has not been indicted, convicted, or had a civil judgment rendered against it by a court of competent jurisdiction in any matter involving fraud or official misconduct within the past 3 years.

If there are any exceptions to this certification, insert the exceptions in the following space.

Exceptions will be considered in determining bidder responsibility. For any exception noted above, indicat	e below to whom it	

applies, initiating agency, and dates of action. Contractor Name: <u>Superior Ready Mix Concrete, LP, dba SRM Contracting and Paving</u> Certified By <u>Arnold Velokamp</u> Title <u>Secretary</u>

Name

Date

Signature

NOTE: Providing false information may result in criminal prosecution or administrative sanctions.

	URPOSE ACKNOWLEDGMENT
A notary public or other officer completing this certificate verifies only the identity of the individual who signed the document to which this certificate is attached, and not the truthfulness, accuracy, or validity of that document.	
State of California)	. :
County of San DLEGO)	Linda LaCrotx Notary Public
On	
personally appeared	(Here insert name and title of the officer)
Arnald Veld Ki	emp
who proved to me on the basis of satisfact name(s) is/are subscribed to the within ins he/she/they executed the same in his/her/t his/her/their signature(s) on the instrument which the person(s) acted, executed the in	ory evidence to be the person(s) whose trument and acknowledged to me that their authorized capacity(ies), and that by t the person(s), or the entity upon behalf of
WITNESS my hand and official seal.	Commission No. 2295771 NOTARY PUBLIC-CALIFORNIA SAN DIEGO COUNTY My Comm. Expires JULY 28, 2023

Fitle or description of	attached document)
Title or description of	attached document continued)
lumber of Pages	Document Date

- State and County information must be the State and County where the document . signer(s) personally appeared before the notary public for acknowledgment.
- Date of notarization must be the date that the signer(s) personally appeared . which must also be the same date the acknowledgment is completed.
- The notary public must print his or her name as it appears within his or her commission followed by a comma and then your title (notary public).
- Print the name(s) of document signer(s) who personally appear at the time of . notarization.
- Indicate the correct singular or plural forms by crossing off incorrect forms . (i.e.)he/she/they, is /are) or circling the correct forms. Failure to correctly indicate this information may lead to rejection of document recording.
- The notary seal impression must be clear and photographically reproducible. •
- Impression must not cover text or lines. If seal impression smudges, re-seal if a . sufficient area permits, otherwise complete a different acknowledgment form.
- Signature of the notary public must match the signature on file with the office of the county clerk.
- Additional information is not required but could help to ensure this acknowledgment is not misused or attached to a different document.
- Securely attach this document to the signed document with a staple.

2015 Version www.NotarvClasses.com 800-873-9865

CONTRACTING & PAVING

SRM

LIC. # 626277-A

SUPERIOR READY MIX CONCRETE, L. P. DBA ~ SRM CONTRACTING & PAVING A California Limited Partnership 1508 W. Mission Road Escondido, CA 92029

General Partner:

J. BROUWER INVESTMENTS, INC., A California Corporation Jacob Brouwer, President Garret Brouwer, Vice President Arnold Veldkamp, Secretary Brent Cooper, V. P. Address: 1508 W. Mission Road, Escondido, CA 92029

Limited Partner:

JBCHC LIMITED PARTNERSHIP, A California Limited Partnership Jacob Brouwer, General Partner Address: 1508 W. Mission Road, Escondido, CA 92029 Names of the Principal individual owner(s)

FOR SUBCONTRACTORS/SUPPLIERS/MANUFACTURERS

As part of its bid or proposal (Non-Price Proposal in the case of Design-Build contracts), the Bidder shall provide to the City a list of Names of the Principal Individual owner(s) for their subcontractor/supplier/manufacturers.

Please indicate if principal owner is serving in the capacity of subcontractor, supplier, and/or manufacturer:

X	SUBCONTRACTOR		SUPPLIER		MANUFACTURER
S	NAME tephen Concannoi athan Beyler	n		Presider	TITLE + - Pavement Recycling Systems - Pavement Recycling Systems
	SUBCONTRACTOR		SUPPLIER		MANUFACTURER
G	NAME regory Vasilieff			President	TITLE - Western Gardens Landscape
Ro	arie-'Claude Vasiliet bert Vasilieff ter Vasilieff	Ŷ		Officer Officer Officer	- Western Gardens Landscope - Western Gardens Landscope - Western Gardens Landscope
X	SUBCONTRACTOR		SUPPLIER		MANUFACTURER
	NAME				TITLE
	arry Coalson ynnette Coalson			Preside Officer	nt - LC Tree Service - LC Tree Service
	SUBCONTRACTOR		SUPPLIER		MANUFACTURER
	NAME			0.11	TITLE
	chael High			Presider	t - HMS Construction
	ark High Jaren High			Officer	- HMS Construction - HMS Construction
	an High			Officer	
Contra	actor Name: SRM (Contro	acting and	d Paving	
Certifi			ldkamp		
	Ch	Th	Name		
			Signature		

USE ADDITIONAL FORMS AS NECESSARY

ALL-PURPOSE			
CERTIFICATE	OF ACKNOWLEDGMENT		

A notary public or other officer completing this certificate verifies only the identity of the individual who signed the document to which this certificate is attached, and not the truthfulness, accuracy, or validity of that document.

State of California)
County of San T) (LEGD)
On 10/30/19	before me,

Linda LaCrotx Notary Public

(Here insert name and title of the officer)

personally appeared

anald Veld Kamp

who proved to me on the basis of satisfactory evidence to be the person(s) whose name(s) is/are subscribed to the within instrument and acknowledged to me that he/she/they executed the same in his/her/their authorized capacity(ies), and that by his/her/their signature(s) on the instrument the person(s), or the entity upon behalf of which the person(s) acted, executed the instrument. I certify under PENALTY OF PERJURY under the laws of the State of California that the foregoing paragraph is true and correct.

WITNESS my hand and official seal.

LINDA LACROIX Commission No. 2295771 NOTARY PUBLIC-CALIFORNIA SAN DIEGO COUNTY JULY 28, 2023 Expires

Signature of Notary Public

ADDITIONAL OPTIONAL INFORMATION

DESCRIPTION OF THE ATTACHED DOCUMENT	 but of installation which must also be The notary public commission followe Print the name(s)
(Title or description of attached document)	notarization. Indicate the correct (i.e.)he/she/they, is
(Title or description of attached document continued)	this information ma The notary seal important of the interval of the important of the sufficient area permitted of the sufficient a
Number of Pages Document Date	 Signature of the not the county clerk. Additional information acknowledgment is security attach the
	 Securely attach the

INSTRUCTIONS

 State and County information must be the State and County where the document signer(s) personally appeared before the notary public for acknowledgment.

(Seal)

- Date of notarization must be the date that the signer(s) personally appeared which must also be the same date the acknowledgment is completed.
- The notary public must print his or her name as it appears within his or her commission followed by a comma and then your title (notary public).
- Print the name(s) of document signer(s) who personally appear at the time of notarization.
- Indicate the correct singular or plural forms by crossing off incorrect forms (i.e.)he/she/they, is /are) or circling the correct forms. Failure to correctly indicate this information may lead to rejection of document recording.
- The notary seal impression must be clear and photographically reproducible.
- Impression must not cover text or lines. If seal impression smudges, re-seal if a sufficient area permits, otherwise complete a different acknowledgment form.
- Signature of the notary public must match the signature on file with the office of the county clerk.
- Additional information is not required but could help to ensure this acknowledgment is not misused or attached to a different document.
- Securely attach this document to the signed document with a staple.

Names of the Principal individual owner(s)

FOR SUBCONTRACTORS/SUPPLIERS/MANUFACTURERS

As part of its bid or proposal (Non-Price Proposal in the case of Design-Build contracts), the Bidder shall provide to the City a list of Names of the Principal Individual owner(s) for their subcontractor/supplier/manufacturers.

Please indicate if principal owner is serving in the capacity of subcontractor, supplier, and/or manufacturer:

X	SUBCONTRACTOR		SUPPLIER		MANUFACTURER
1	Dave Brilhante Annis Brilhante			Presid Presid av	nne dent-Statewide Stripes en Officer-Statewide Stripes
	SUBCONTRACTOR		SUPPLIER		MANUFACTURER
F	NAME Kodolfo Sanchez			Presio	TITLE dent - YOS Conercito
	SUBCONTRACTOR		SUPPLIER		MANUFACTURER
	SUBCONTRACTOR		SUPPLIER		MANUFACTURER
	NAME				
Contra	ctor Name: <u>SRM (</u>	ontra	cting and	Paving	
Certifie	d By Arnol	d Ve	dkamp		Title Secretary
	-Ch	211	Name		Title <u>Secretary</u> Date 10/30/19
		Si	gnature		

USE ADDITIONAL FORMS AS NECESSARY

20.7		
	ALL-PUI CERTIFICATE OF AC	
	A notary public or other officer completing this certificate verifies only the identity of the individual who signed the document to which this certificate is attached, and not the truthfulness, accuracy, or validity of that document.	-
	State of California)	
	County of <u>San Dugo</u>)	
	interat	Linda LaCrotx Notary Public
	On before me,	(Here insert name and title of the officer)
	personally appeared	•
	Arnold ValdKamp	,
	who proved to me on the basis of satisfactory name(s) is/are subscribed to the within instru- he/she/they executed the same in his/her/their his/her/their signature(s) on the instrument the which the person(s) acted, executed the instru- PERJURY under the laws of the State of Cali- and correct.	ment and acknowledged to me that ir authorized capacity(ies), and that by e person(s), or the entity upon behalf of ument. I certify under PENALTY OF fornia that the foregoing paragraph is true LINDA LACROIX
	WITNESS my hand and official seal.	Commission No. 2295771 NOTARY PUBLIC-CALIFORNIA SAN DIEGO COUNTY My Comm. Expires JULY 28, 2023
	Signature of Notary Public	(Seal)
	ADDITIONAL OPTIONAL INFORMATION	
	DESCRIPTION OF THE ATTACHED DOCUMENT	 State and County information must be the State and County where the document signer(s) personally appeared before the notary public for acknowledgment. Date of notarization must be the date that the signer(s) personally appeared which must also be the same date the acknowledgment is completed. The notary public must print his or her name as it appears within his or her commission followed by a comma and then your title (notary public). Print the name(s) of document signer(s) who personally appear at the time of
	(Title or description of attached document)	notarization. Indicate the correct singular or plural forms by crossing off incorrect forms
	(Title or description of attached document continued)	 (i.e.)he/she/they, is /are) or circling the correct forms. Failure to correctly indicate this information may lead to rejection of document recording. The notary seal impression must be clear and photographically reproducible. Impression must not cover text or lines. If seal impression smudges, re-seal if a
	Number of Pages Document Date	 sufficient area permits, otherwise complete a different acknowledgment form. Signature of the notary public must match the signature on file with the office of the county clerk. Additional information is not required but could help to ensure this

 Signature of the notary public must match the signature on file with the office of the county clerk. Additional information is not required but could help to ensure this acknowledgment is not misused or attached to a different document.

· Securely attach this document to the signed document with a staple.

2015 Version www.NotaryClasses.com 800-873-9865

CITY CONTACT: Antoinette Sanfilippo, Contract Specialist, Email: ASanfilippo@sandiego.gov Phone No. (619) 533-3439







SIMPER VIGILA

GO • 5

ASPHALT RESURFACING GROUP 1702

BID NO.:	K-20-1866-DBB-3
SAP NO. (WBS/IO/CC):	B-17095
CLIENT DEPARTMENT:	2116
COUNCIL DISTRICT:	CITYWIDE
PROJECT TYPE:	ID

BID DUE DATE:

2:00 PM NOVEMBER 6, 2019

CITY OF SAN DIEGO'S ELECTRONIC BIDDING SITE, PLANETBIDS

http://www.sandiego.gov/cip/bidopps/index.shtml

ENGINEER OF WORK

The engineering Specifications and Special Provisions contained herein have been prepared by or under the direction of the following Registered Engineer:

10/15/19 Seal: Date



James Nagelvoort, City Engineer

A. CHANGES TO CONTRACT DOCUMENTS

The following changes to the Contract Documents are hereby made effective as though originally issued with the bid package. Bidders are reminded that all previous requirements to this solicitation remain in full force and effect.

THE SUBMITTAL DATE FOR THIS PROJECT HAS BEEN **EXTENDED AS STATED** ON THE COVER PAGE.

B. ADDITIONAL CHANGES

1. To the Contract Documents, Engineer of Work, page 2, **DELETE** its entirety and **SUBSTITUTE** with page 2 of this Addendum.

James Nagelvoort, Director Public Works Department

Dated: *October 18, 2019* San Diego, California

JN/JB/ig

GO • 5

PER VIG

CITY CONTACT: Antoinette Sanfilippo, Contract Specialist, Email: ASanfilippo@sandiego.gov Phone No. (619) 533-3439

ADDENDUM B





ASPHALT RESURFACING GROUP 1702

BID NO.:	K-20-1866-DBB-3
SAP NO. (WBS/IO/CC):	B-17095
CLIENT DEPARTMENT:	2116
COUNCIL DISTRICT:	CITYWIDE
PROJECT TYPE:	ID

BID DUE DATE:

2:00 PM NOVEMBER 6, 2019

CITY OF SAN DIEGO'S ELECTRONIC BIDDING SITE, PLANETBIDS

http://www.sandiego.gov/cip/bidopps/index.shtml

A. CHANGES TO CONTRACT DOCUMENTS

The following changes to the Contract Documents are hereby made effective as though originally issued with the bid package. Bidders are reminded that all previous requirements to this solicitation remain in full force and effect.

B. ADDENDUM

1. To Addendum A, Item A, Changes To The Contract Documents, Second Paragraph, page 3 of 3, **DELETE** in its entirety.

James Nagelvoort, Director Public Works Department

Dated: *October 22, 2019* San Diego, California

JN/JB/ig

GO • 5

PER VIG

CITY CONTACT: Antoinette Sanfilippo, Contract Specialist, Email: ASanfilippo@sandiego.gov_______ Phone No. (619) 533-3439







ASPHALT RESURFACING GROUP 1702

BID NO.:	K-20-1866-DBB-3
SAP NO. (WBS/IO/CC):	B-17095
CLIENT DEPARTMENT:	2116
COUNCIL DISTRICT:	CITYWIDE
PROJECT TYPE:	ID

BID DUE DATE:

2:00 PM NOVEMBER 6, 2019

CITY OF SAN DIEGO'S ELECTRONIC BIDDING SITE, PLANETBIDS

http://www.sandiego.gov/cip/bidopps/index.shtml

A. CHANGES TO CONTRACT DOCUMENTS

The following changes to the Contract Documents are hereby made effective as though originally issued with the bid package. Bidders are reminded that all previous requirements to this solicitation remain in full force and effect.

B. **BIDDER'S QUESTIONS**

- **Q1.** Please clarify that per sec 3-12.1 that once the street has been completed, the Contractor will not be required to return to comply with a, b, & c?
- **A1.** 3-12.1 applies for the duration of the contract.
- **Q2**. Once the asphalt is removed and if we encounter unyielding sub grade, does that material still need to be excavated and base put in its place?
- **A2.** Subgrade preparation shall be in accordance with section 301.
- **Q3.** Can the contractor place deep lift asphalt in lieu of installing crushed miscellaneous base at the same cost to the City?
- **A3.** Subgrade preparation shall be in accordance with section 301. Asphalt Concrete Base shall be used only when directed by Engineer.
- **Q4.** Bid Item 4. Excavation for Base Repair What is the depth of excavation? What are the minimum dimensions for each individual repair location? Have the excavations been marked on the street as "DO"?

Is Bid Item 7. Asphalt Concrete Base the only material to be used for Base Repair, if so how thick is the asphalt concrete? Is Bid Item 8. Crushed Miscellaneous Base also to be used for Base Repair, if so how thick is the Crushed Miscellaneous Base?

- **A4**. See section 301.
- **Q5.** There is a Bid Item for 5. Excavation for Base Repair (Unscheduled) and Bid Item 9. Crushed Miscellaneous Base (Unscheduled). Where is the Bid Item for Asphalt Concrete Base (Unscheduled)?
- **A5.** See updated language for the supplemental provision in this Addendum C.

- **Q6.** Bid Item 6. Asphalt Pavement Repair The 35,000 SF quantity is not shown on APPENDIX K ESTIMATED ASPHALT CONSTRUCTION QUANTITIES on anywhere else. Can the City provide the streets and preliminary quantities for this bid item? Are these locations marked on the street? What is the thickness of these repairs?
- **A6.** Definition for Asphalt Pavement Repair is found in Section 301.
- **Q7**. SUPPLEMENTARY SPECIAL PROVISIONS Item 3-12.1 Page 34 General Item 3.c. "As directed by the Engineer". Can the City be more specific with regards to this section? The way it is written, it is a blank check for the City. If the City wants "Additional Sweeping", not specified... the City should compensate Contractors for each day of additional sweeping. Can the City add a line item for "Additional Sweeping by the Day?
- **A7.** See 1001-4.2. Street Sweeping is included in WPCP Implementation.
- **Q8.** APPENDIX K ESTIMATED ASPHALT CONSTRUCTION QUANTITIES Night work is listed for several streets on pages 121 & 123. What the nighttime working hours? What is the required procedure to perform night work?
- **A8.** Night work hours will be specified in the traffic control permit.

C. SUPPLEMENTARY SPECIAL PROVISIONS

- 1. To Section 301, Subgrade Preparation, Treated Materials, and Placement of Base Materials, Sub-section 301-1.7, Payment, Item 5, page 58, **DELETE** in its entirety and **SUBSTITUTE** with the following:
 - **301-1.7 Payment.** To the Supplementary Special Provisions, Item 5, DELETE in its entirety and SUBSTITUTE with the following:
 - 5. Asphalt pavement subgrade repair, and base repair dig-outs, shall be paid at the Contract unit price per ton for "Excavation for Base Repair" or "Excavation for Base Repair (Unscheduled)". "Asphalt Concrete Base", "Crushed Miscellaneous Base" and "Crushed Miscellaneous Base (Unscheduled)". No Payment shall be made for areas of over excavation as determined by the Engineer. No additional payment

shall be made for unscheduled Asphalt Concrete Base.

James Nagelvoort, Director Public Works Department

Dated: October 25, 2019 San Diego, California

JN/JB/ig

Asphalt Resurfacing Group 1702 (K-20-1866-DBB-3), bidding on November 6, 2019 2:00 PM (Pacific)

Bid Results

Bidder Details

Vendor Name Address	Superior Ready Mix Concrete, L.P. 7192 Mission Gorge Road San Diego, CA 92120 United States
Respondee	Clinton LaRue
Respondee Title	Estimator
Phone	619-265-0955 Ext. 1503
Email	clarue@srmcp.com
Vendor Type	PQUAL,CADIR,Local
License #	626277
CADIR	1000003711

Bid Detail

Bid Format	Electronic
Submitted	November 6, 2019 1:43:32 PM (Pacific)
Delivery Method	
Bid Responsive	
Bid Status	Submitted
Confirmation #	194639
Ranking	0

Respondee Comment

Buyer Comment

Attac	hments					
File Tit	le	File	Name		File Type	
Certifica	ation of Pending Action-SRM	Certi	fication of Pending	Contractors Certification of Pending Actions		
Disclos	ure of Business Interests-SRM	Discl	osure of Business	Interests-SRM.pdf	Mandatory Disclosure of Business Interests Form	
Debarm	nent & Suspension Cert-SRM	Deba	arment & Suspensi	on Cert-SRM.pdf	Debarment and Suspension Certification	
Bid Bor	nd-SRM	Bid E	Bond-SRM.pdf		Bid Bond	
Line I	tems					
Туре	Item Code	UOM	Qty	Unit Price	Line Total Comment	
	Main Bid					
1	Bonds (Payment and Performance)					
	524126	LS	1	\$45,000.00	\$45,000.00	
2	Field Orders (EOC Type II)					
		AL	1	\$400,000.00	\$400,000.00	
3	Oil Price Index (EOC Type I)					
	237310	AL	1	\$300,000.00	\$300,000.00	
4	Excavation for Base Repair					
	237310	CY	1620	\$89.00	\$144,180.00	

Printed 11/18/2019

Asphalt Resurfacing Group 1702 (K-20-1866-DBB-3), bidding on November 6, 2019 2:00 PM (Pacific)

Туре 5	Item Code Excavation for Base Repair (Unscheduled)	UOM	Qty	Unit Price	Line Total	Comment
0	237310	CY	1550	\$118.00	\$182,900.00	
6	Asphalt Pavement Repair					
	237310	SF	35000	\$2.50	\$87,500.00	
7	Asphalt Concrete Base					
	237310	TON	1700	\$132.00	\$224,400.00	
8	Crushed Miscellaneous Base					
	237310	TON	2300	\$66.00	\$151,800.00	
9	Crushed Miscellaneous Base (Unscheduled)					
	237310	TON	2150	\$77.00	\$165,550.00	
10	Asphalt Concrete					
	237310	TON	54000	\$77.50	\$4,185,000.00	
11	Bus Stop Pad (9 Inch Thick)					
	237310	SF	2400	\$21.70	\$52,080.00	
12	Historical and Contractor Date Stamps and Im	pressions				
	237310	EA	50	\$163.00	\$8,150.00	
13	Remove and Replace Existing Sidewalk (SF)					
	237310	SF	4000	\$10.60	\$42,400.00	
14	Remove and Replace Curb and Gutter (LF)					
	237310	LF	1100	\$38.00	\$41,800.00	
15	Cross Gutter					
	237310	SF	83000	\$17.40	\$1,444,200.00	
16	Residential Concrete Driveway					
	237310	SF	300	\$22.50	\$6,750.00	
17	Curb Ramp					
	237310	EA	390	\$3,635.00	\$1,417,650.00	
18	Pull Box					
	237310	EA	15	\$1,150.00	\$17,250.00	
19	Removal and Replacement of Existing Paint S	, -				
	237310	LS	1	\$38,742.00	\$38,742.00	
20	Painted Traffic Stripes and Painted Curb Mark		ET AV)			
	237310	LS	1	\$20,473.00	\$20,473.00	

Asphalt Resurfacing Group 1702 (K-20-1866-DBB-3), bidding on November 6, 2019 2:00 PM (Pacific)

Printed 11/18/2019

Bid Results

Type 21	Item Code Painted Traffic Stripes and Painted Curb Ma	UOM rkings (SANTO RD	Qty)	Unit Price	Line Total Comment					
	237310	LS	1	\$9,177.00	\$9,177.00					
22	Painted Traffic Stripes and Painted Curb Markings (VIA DEL CAMPO)									
	237310	LS	1	\$5,460.00	\$5,460.00					
23	Painted Traffic Stripes and Painted Curb Markings (W. BERNARDO DR)									
	237310	LS	1	\$25,701.00	\$25,701.00					
24	Video Recording of Existing Conditions									
	238990	LS	1	\$13,020.00	\$13,020.00					
25	Tree Removal and Disposal (Less Than 24-I	nch Trunk Diamete	r)							
	238910	EA	20	\$1,383.00	\$27,660.00					
26	Tree Removal and Disposal (24-Inch Trunk I	Diameter and Grea	ter)							
	238910	EA	10	\$3,147.00	\$31,470.00					
27	Raise Appurtenance to Grade (Water, Sewe	r)								
	237310	EA	550	\$58.00	\$31,900.00					
28	Adjust Survey Monument to Grade									
	237310	EA	20	\$1,021.00	\$20,420.00					
29	Reconstruct Survey Monument Box									
	237310	EA	10	\$1,316.00	\$13,160.00					
30	Traffic Detector Loop Replacement									
	237310	EA	250	\$441.00	\$110,250.00					
31	Cold Milling									
	237310	SF	3670000	\$0.34	\$1,247,800.00					
32	Speed Hump Remove & Replace									
	237310	LF	120	\$163.00	\$19,560.00					
33	Traffic Control and Working Drawings									
	541330	LS	1	\$61,688.00	\$61,688.00					
34	Traffic Control and Engineered Traffic Contro	ol Plans								
	541330	LS	1	\$32,830.00	\$32,830.00					
35	Pedestrian Barricade (Type A)									
	237310	EA	5	\$543.00	\$2,715.00					
36	Pedestrian Push button relocation									
	238210	EA	10	\$228.00	\$2,280.00					

Asphalt Resurfacing Group 1702 (K-20-1866-DBB-3), bidding on November 6, 2019 2:00 PM (Pacific)

Printed 11/18/2019

Bid Results

Type 37	Item Code New Pedestrian Push I	UOM	Qty	Unit Price	Line Total Con	nment
01	238210	EA	5	\$369.00	\$1,845.00	
38	New Pedestrian Push I	Button Post				
	238210	EA	10	\$1,497.00	\$14,970.00	
39	Tree Root Pruning, Ba	rrier and Crown Reduction				
	561730	EA	20	\$6,250.00	\$125,000.00	
40	Tree (15 Gallon)					
	561730	EA	26	\$1,788.00	\$46,488.00	
11	WPCP Development					
	541330	LS	1	\$760.00	\$760.00	
12	WPCP Implementation					
	237310	LS	1	\$24,736.00	\$24,736.00	
				Subtotal Total	\$10,844,715.00 \$10,844,715.00	
Subc	ontractors					
Name	& Address	Description	License Num	CADIR	Amount	
Systen 10240 \$	ent Recycling ns, Inc. San Sevaine Way Valley, CA 91752 States	Cold Milling (Constructor)	569352	1000003363	\$983,560.00	PQUAL
2885 S	onstruction, Inc cott Street CA 92081 States	Traffic Loops & Push Buttons (Constructor)	765590	1000000923	\$135,000.00	
Wester Landso 4616 P	r n Gardens caping, Inc. annonia Rd. ad, CA 92008	Root Pruning & Tree Planting (SLBE, Constructor)	662550	1000004289	\$149,000.00	CADIR,ELBE
PO Box	ide Stripes, Inc < 600710 ∋go, CA 92160-0710 States	Striping & Pavement Markings (Constructor)	788286	1000001334	\$98,454.00	
PO BO CHULA	ONCRETE INC. X 1197 VISTA, CA 91911 States	PCC Flatwork (SLBE, Constructor)	885270	1000005182	\$2,773,725.00	LAT,MALE,SLBE,(DIR
United States LC Tree Service 4455 Murphy Canyon Road, Suite 100 San Diego, CA 92123 United States		Tree Removal (ELBE, Constructor)	979396	1000059286	\$49,250.00	CAU,MALE,ELBE, DIR

Item	Section	Item	Description	Reference	Unit of	Quantity	Superior Ready Mix	Superior Ready Mix
Num	Section	Code	-	Reference	Measure	Quantity	Concrete, L.P Unit Price	
1	Main Bid		Bonds (Payment and Performance)	1-7.2.1	LS	1	\$45,000.00	\$45,000.00
	Main Bid		Field Orders (EOC Type II)	7-3.9	AL	1	\$400,000.00	\$400,000.00
	Main Bid		Oil Price Index (EOC Type I)	7-3.11	AL	1	+3)	\$300,000.00
	Main Bid		Excavation for Base Repair	300-4.9	СҮ	1620	\$89.00	\$144,180.00
5	Main Bid	237310	Excavation for Base Repair (Unscheduled)	300-4.9	СҮ	1550	\$118.00	\$182,900.0
	Main Bid		Asphalt Pavement Repair	301-1.7	SF	35000	\$2.50	\$87,500.0
	Main Bid		Asphalt Concrete Base	301-1.7	TON	1700	\$132.00	\$224,400.0
	Main Bid		Crushed Miscellaneous Base	301-2.4	TON	2300	\$66.00	\$151,800.0
	Main Bid		Crushed Miscellaneous Base (Unscheduled)	301-2.4	TON	2150	\$77.00	\$165,550.0
	Main Bid		Asphalt Concrete	302-5.9	TON	54000	\$77.50	\$4,185,000.0
11	Main Bid		Bus Stop Pad (9 Inch Thick)	302-6.8	SF	2400	\$21.70	\$52,080.0
	Main Bid		Historical and Contractor Date Stamps and Impressions	303-5.9	EA	50		\$8,150.00
	Main Bid		Remove and Replace Existing Sidewalk (SF)	303-5.9	SF	4000	\$10.60	\$42,400.0
	Main Bid		Remove and Replace Curb and Gutter (LF)	303-5.9	LF	1100	\$38.00	\$41,800.0
	Main Bid		Cross Gutter	303-5.9	SF	83000	\$17.40	\$1,444,200.0
	Main Bid		Residential Concrete Driveway	303-5.9	SF	300	\$22.50	\$6,750.0
	Main Bid		Curb Ramp	303-5.10.2		390	\$3,635.00	\$1,417,650.0
18	Main Bid		Pull Box	701-2	EA	15	\$1,150.00	\$17,250.0
19	Main Bid	237310	Removal and Replacement of Existing Paint Striping	314-4.3.7	LS	1	\$38,742.00	\$38,742.0
20	Main Bid	237310	Painted Traffic Stripes and Painted Curb Markings (BARNET AV)	314-4.3.7	LS	1	\$20,473.00	\$20,473.0
21	Main Bid	237310	Painted Traffic Stripes and Painted Curb Markings (SANTO RD)	314-4.3.7	LS	1	\$9,177.00	\$9,177.0
22	Main Bid		Painted Traffic Stripes and Painted Curb Markings (VIA DEL CAMPO)	314-4.3.7	LS	1	\$5,460.00	\$5,460.0
23	Main Bid	237310	Painted Traffic Stripes and Painted Curb Markings (W. BERNARDO DF	314-4.3.7	LS	1	\$25,701.00	\$25,701.0
24	Main Bid	238990	Video Recording of Existing Conditions	400-1.1.1	LS	1	\$13,020.00	\$13,020.0
25	Main Bid	238910	Tree Removal and Disposal (Less Than 24-Inch Trunk Diameter)	401-7	EA	20	\$1,383.00	\$27,660.0
26	Main Bid	238910	Tree Removal and Disposal (24-Inch Trunk Diameter and Greater)	401-7	EA	10	\$3,147.00	\$31,470.0
27	Main Bid	237310	Raise Appurtenance to Grade (Water, Sewer)	403-5	EA	550	\$58.00	\$31,900.0
28	Main Bid	237310	Adjust Survey Monument to Grade	403-5	EA	20	\$1,021.00	\$20,420.0
29	Main Bid	237310	Reconstruct Survey Monument Box	403-5	EA	10	\$1,316.00	\$13,160.0
30	Main Bid	237310	Traffic Detector Loop Replacement	404-12	EA	250	\$441.00	\$110,250.0
31	Main Bid	237310	Cold Milling	404-12	SF	3670000	\$0.34	\$1,247,800.0
	Main Bid		Speed Hump Remove & Replace	404-12	LF	120	\$163.00	\$19,560.0
33	Main Bid	541330	Traffic Control and Working Drawings	601-7	LS	1	\$61,688.00	\$61,688.0
	Main Bid		Traffic Control and Engineered Traffic Control Plans	601-7	LS	1		\$32,830.0
	Main Bid		Pedestrian Barricade (Type A)	701-2	EA	5		\$2,715.0
	Main Bid		Pedestrian Push button relocation	701-2	EA	10		\$2,280.0
	Main Bid	238210	New Pedestrian Push Button	701-2	EA	5		\$1,845.0
	Main Bid	238210	New Pedestrian Push Button Post	701-2	EA	10		\$14,970.0
	Main Bid	561730	Tree Root Pruning, Barrier and Crown Reduction	801-9.2	EA	20		\$125,000.0
	Main Bid		Tree (15 Gallon)	801-9	EA	26		\$46,488.0
	Main Bid		WPCP Development	1001-4.2	LS	1		\$760.0
	Main Bid		WPCP Implementation	1001-4.2	LS	1		\$24,736.0
-+-			1 1 1 1 1 1 1 1 1 1 1 1 1 1 1 1 1 1 1 1			-	Subtotal	\$10,844,715.0
	† †				1	1	Total	\$10,844,715.0